Prepared Jazmin Horvet, Cameron Blair & Rachel Ellison, Environmental Assessment Services,

by: LLC

Report December 1st to December 15th, 2023

Period:

Re: CRAMER FISH SCIENCES – WILLAMETTE VALLEY FISH PASSAGE

MONITORING VIA ROTARY SCREW TRAPS

Project Schedule

Table 1. Project Schedule

Site	Task	Start	End	Days	
Breitenbush River RST	Trap Install	6/16/2023	6/16/2023	1	
Breitenbush River RST	Operation	6/16/2023	11/30/2023	167	
Breitenbush River RST	Trapping Efficiency (749 fish)	6/21/2023	6/21/202	1	
Breitenbush River RST	Trapping Efficiency (763 fish)	7/6/2023	7/6/2023	1	
Breitenbush River RST	Trapping Efficiency (791 fish)	8/2/2023	8/2/2023	1	
Breitenbush River RST	Trapping Efficiency (756 fish)	9/20/2023	9/20/2023	1	
Breitenbush River RST	Trapping Efficiency (789 fish)	10/5/2023	10/5/2023	1	
Breitenbush River RST	Trapping Efficiency (750 fish)	10/25/2023	10/25/2023	1	
Breitenbush River RST	Trapping Efficiency (750 fish)	11/10/2023	11/10/2023	1	
Breitenbush River RST	Trapping Efficiency (900 fish)	11/21/2023	11/21/2023	1	
Big Cliff Dam RST	Operation	10/15/2023	12/31/2023	78	
Big Cliff Dam Tailrace	Trapping Efficiency (633 fish)	10/25/2023	10/25/2023	1	
Big Cliff Dam Tailrace	Trapping Efficiency (527 fish)	11/16/2023	11/16/2023	1	
Big Cliff Dam Tailrace	Trapping Efficiency (500 fish)	11/21/2023	11/21/2023	1	
Detroit Head of Reservoir- North Santiam River RST	Trap Install	4/19/2023	4/19/2023	1	
Detroit Head of Reservoir- North Santiam River RST	Operation	5/4/2023	11/30/2023	210	
Detroit Head of Reservoir- North Santiam River RST	Trapping Efficiency (539 fish)	6/6/2023	6/6/2023	1	
Detroit Head of Reservoir- North Santiam River RST	Trapping Efficiency (750 fish)	6/20/2023	6/20/2023	1	
Detroit Head of Reservoir- North Santiam River RST	Trapping Efficiency (750 fish)	//6/2023		1	
Detroit Head of Reservoir- North Santiam River RST	Trapping Efficiency (750 fish)	8/2/2023		1	
Detroit Head of Reservoir- North Santiam River RST	Trapping Efficiency (700 fish)	9/6/2023	9/6/2023	1	

Detroit Head of Reservoir- North Santiam River RST	Trapping Efficiency (750 fish)	10/5/2023	10/5/2023	1
Detroit Head of Reservoir- North Santiam River RST	Trapping Efficiency (757 fish)	10/25/2023	10/25/2023	1
Detroit Head of Reservoir- North Santiam River RST	Trapping Efficiency (813 fish)	11/10/2023	11/10/2023	1
Detroit Head of Reservoir- North Santiam River RST	Trapping Efficiency (1014 fish)	11/21/2023	11/21/2023	1
Green Peter Head of Reservoir- Middle Santiam River RST	Highline Install	4/25/2023	4/25/2023	1
Green Peter Head of Reservoir- Middle Santiam River RST	Trap Install	4/26/2023	4/26/2023	1
Green Peter Head of Reservoir- Middle Santiam River RST	Operation	5/4/2023	11/30/2023	210
Green Peter Head of Reservoir- Middle Santiam River RST	Trapping Efficiency (1000 dead, 750 alive)	6/7/2023	6/7/2023	1
Green Peter Head of Reservoir- Middle Santiam River RST	Trapping Efficiency (750 fish)	7/28/2023	7/28/2023	1
Green Peter Head of Reservoir- Middle Santiam River RST	Trapping Efficiency (749 fish)	8/30/2023	8/30/2023	1
Green Peter Head of Reservoir- Middle Santiam River RST	Trapping Efficiency (741 fish)	9/27/2023	9/27/2023	1
Green Peter Head of Reservoir- Middle Santiam River RST	Trapping Efficiency (750 fish)	10/11/2023	10/11/2023	1
Green Peter Head of Reservoir- Middle Santiam River RST	Trapping Efficiency (750 alive, 1,000 dead)	10/11/2023	10/11/2023	1
Green Peter Head of Reservoir- Middle Santiam River RST	Trapping Efficiency (750 alive, 1,000 dead)	10/31/2023	10/31/2023	1
Green Peter Head of Reservoir- Middle Santiam River RST	Trapping Efficiency (749 alive)	11/15/2023	11/15/2023	1
Green Peter Tailrace- Middle Santiam River RST	Operation	12/1/2023	12/31/2023	31
Green Peter Tailrace- Middle Santiam River RST	Trapping Efficiency (1,000 alive)	12/8/2023	12/8/2023	1
Foster Dam Head of Reservoir- South Santiam River RST	Operation	12/1/2023	12/31/2023	31
Fall Creek Dam Tailrace RST	Operation	10/1/2023	12/31/2023	92
Fall Creek Dam Tailrace RST	Trapping Efficiency (1,020 fish)	10/3/2023	10/3/2023	1
Fall Creek Dam Tailrace RST	Trapping Efficiency (1,011 fish)	10/17/2023	10/17/2023	1
Cougar Dam RST	Operation	12/1/2023	12/31/2023	31
Cougar Dam Head of Reservoir	Operation	12/1/2023	12/31/2023	0
Lookout Dam Tailrace RSTs	Operation	8/01/2023	12/31/2023	152
Lookout Dam Tailrace Spill	Trapping Efficiency (3,634 fish)	9/13/0223	9/13/0223	1
Lookout Dam Tailrace Spill	Trapping Efficiency (3,998 fish)	9/14/2023	9/14/2023	1
Lookout Dam Tailrace Spill	Trapping Efficiency (4,042 fish)	10/25/2023	10/25/2023	1
Lookout Dam Tailrace Spill	Trapping Efficiency (4,005 fish)	11/16/2023	11/16/2023	1
Lookout Dam Tailrace Spill	Trapping Efficiency (4,002 fish) 12/6/2023		12/6/2023	1
Lookout Dam Tailrace Spill	Trapping Efficiency (4,005 fish)	12/7/2023	1	
Lookout Dam Tailrace Spill	Trapping Efficiency (4,006 fish)	12/13/2023	12/13/2023	1
Lookout Dam Tailrace Spill	Trapping Efficiency	12/14/2023	12/14/2023	1

	(4,005 fish)			
Hills Creek Dam RSTs	Operation	9/15/2023	12/31/2023	107
Hills Creek Dam Powerhouse	Trapping Efficiency (510 fish)	9/27/2023	9/27/2023	1
Hills Creek Dam Powerhouse	Trapping Efficiency (503 fish)	10/31/2023	10/31/2023	1
Hills Creek Dam Regulating Outlet Route	Trapping Efficiency (504 fish)	11/21/2023	11/21/2023	1
Hills Creek Dam Regulating Outlet Route	Trapping Efficiency (504 fish)	11/29/2023	11/29/2023	1
Hills Creek Head of Reservoir RST	Trap Install	5/9/2023	5/9/2023	1
Hills Creek Head of Reservoir RST	Operation	5/9/2023	6/30/2023	52
Hills Creek Head of Reservoir RST	Removal	6/30/2023	6/30/2023	1
Hills Creek Head of Reservoir RST	Trapping Efficiency (519 fish)	5/18/2023	5/18/2023	1
Hills Creek Head of Reservoir RST	Trapping Efficiency (760 fish)	6/19/2023	6/19/2023	1

Table 2. Sampling Dates for Reporting Period

1 4510 21 94	inping Dates				
	Total	Current	Current	Days	Total
Site	Sampling	Reporting	Reporting	Sampled This	Days
	Period Start	Period Start	Period End	Period	Sampled
Breitenbush River	6/16/2023	N/A	N/A	N/A	147
	0.10,2020			. ,,	
Big Cliff Dam	10/15/2023	12/1/2023	12/15/2023	7	53
9 -					
Detroit Head of Reservoir- North Santiam River	5/4/2023	N/A	N/A	N/A	191
Green Peter Head of Reservoir- Middle Santiam River	5/4/2023	N/A	N/A	N/A	188
Green Peter Tailrace- Middle Santiam River	12/1/2023	12/1/2023	12/15/2023	15	15
		, .,	, ,		
Foster Dam Head of Reservoir- South Santiam River	12/1/2023	N/A	N/A	N/A	N/A
	12/1/2020			. 4// .	. 47.
Fall Creek Dam Tailrace	10/1/2023	12/1/2023	12/15/2023	0	61
Tan Grook Barr Tamaco	10/1/2020	12/1/2020	12,10,2020	· ·	0.
Cougar Dam PH	12/1/2023	12/1/2023	12/15/2023	3	3
Cougai Baiii i i	12/1/2020	12/1/2020	12,10,2020	· ·	Ü
Cougar Dam RO	12/1/2023	12/1/2023	12/15/2023	15	15
Cougai Baiii No	12/1/2020	12/1/2020	12/10/2020	10	10
Cougar Dam Head of Reservoir	12/1/2023	N/A	N/A	N/A	N/A
Obugui Buill Fledd of Reservoir	12/1/2020	14/73	14/73	14// (14/73
Lookout Point Dam PH	8/1/2023	12/1/2023	12/15/2023	15	118
EOOKOULT OHIL BUILT IT	0/1/2020	12/1/2020	12/10/2020	10	110
Lookout Point Dam Spill	8/1/2023	12/1/2023	12/15/2023	15	118
Lookout Form Dam Opin	0/1/2020	12/1/2020	12/10/2020	10	110
Hills Creek Dam PH	9/15/2023	12/1/2023	12/15/2023	15	91
Time Oreck Baill TT	3/10/2020	12/1/2020	12/10/2020	10	31
Hills Creek Dam RO	9/15/2023	12/1/2023	12/15/2023	15	91
Tillis Oleek Daili NO	3/13/2023	12/1/2023	12/13/2023	13	91
Hills Creek Head of Reservoir RST	5/9/2023	N/A	N/A	N/A	52
Timis Oreek Fiedu of Neservoll 1/31	3/3/2023	111/7	IN/A	IN/A	J2

Table 3. Willamette Valley Rotary Screw Trap Monitoring Catch Summary

		Catch	Recaptures	Total
Site	Species	(Reporting Period)	(Reporting Period)	Catch
Breitenbush River RST	CHS	N/A	N/A	377
Breitenbush River RST	STW	N/A	N/A	356
Big Cliff Dam Tailrace	CHS	14	0	690
Big Cliff Dam Tailrace	STW	2	0	250
Detroit Head of Reservoir- North Santiam River RST	CHS	N/A	N/A	10,252
Detroit Head of Reservoir- North Santiam River RST	STW	N/A	N/A	594
Green Peter Head of Reservoir- Middle Santiam River RST	CHS	N/A	N/A	25
Green Peter Head of Reservoir- Middle Santiam River RST	STW	N/A	N/A	0
Green Peter Tailrace	CHS	0	25	0
Green Peter Tailrace	STW	0	0	0
Foster Dam Head of Reservoir	CHS	N/A	N/A	N/A
Foster Dam Head of Reservoir	STW	N/A	N/A	N/A
Fall Creek Dam Tailrace	CHS	0	0	89
Cougar Dam	CHS	299	27	299
Cougar Dam Head of Reservoir	CHS	N/A	N/A	N/A
Lookout Point Dam	CHS	58	32	72
Hills Creek Dam	CHS	153	0	613
Hills Creek Head of Reservoir RST	CHS	N/A	N/A	93

Summary of Rotary Screw Trap Data

For this contract, traps were operated at the following 13 locations: Big Cliff Dam Tailrace, Detroit Head of Reservoir – North Santiam River, Breitenbush River, Green Peter Dam Tailrace – Middle Santiam River, Green Peter Head of Reservoir – Middle Santiam River, Foster Dam Head of Reservoir, Fall Creek Dam Tailrace, Fall Creek Head of Reservoir, Cougar Dam Tailrace, Cougar Dam Head of Reservoir, Lookout Dam Tailrace, Hills Creek Dam Tailrace, and Hills Creek Head of Reservoir.

The RST in Big Cliff Dam Tailrace began sampling under contract W9127N19D0009 on October 16th, 2023. Sampling at Big Cliff Dam Tailrace prior to October 16th, 2023 was conducted by EAS for the USACE under contract W9127N19D0007. This report reflects research conducted starting October 16th 2023 but will include season totals from January 1st, 2023 onward.

The Detroit Head of Reservoir – North Santiam RST and Green Peter Head of Reservoir – Middle Santiam RST were installed on April 19th and 26th, respectively. The RSTs at Detroit Head of Reservoir – North Santiam and Green Peter Head of Reservoir – Middle Santiam rivers started sampling on May 4th once permits were received. The Hills Creek Head of Reservoir RST on the upper Middle Fork Willamette River was installed and began sampling on May 9th. Sampling concluded at the Hills Creek Head of Reservoir site on June 30th and was removed for the remainder of the year. The RST for the Breitenbush River was installed on June 16th and began sampling on the same day.

The RSTs in the Lookout Dam Tailrace began sampling under contract W9127N19D0009 on August 1, 2023. Sampling at Lookout Dam Tailrace prior to August 1st, 2023 was conducted by EAS for the USACE under contract W9127N19D0007. This report reflects research conducted starting August 1st, 2023 but will include season totals from January 1st, 2023 onward.

The RSTs in the Hills Creek Dam Tailrace began sampling under contract W9127N19D0009 on September 15th, 2023. Sampling at Hills Creek Dam Tailrace prior to September 15th, 2023 was conducted by EAS for the USACE under contract W9127N19D0007. This report reflects research conducted starting September 15th, 2023 but will include season totals from January 1st, 2023 onward.

The RST in the Fall Creek Dam Tailrace began sampling under contract W9127N19D0009 on September 30, 2023. Sampling at Fall Creek Dam Tailrace prior to September 30, 2023 was conducted by EAS for the USACE under contract W9127N19D0007. This report reflects research conducted starting September 30th, 2023 but will include season totals from January 1st, 2023 onward.

The RSTs in the Green Peter Dam Tailrace, Foster Dam Head of Reservoir, Cougar Dam Tailraces, and Cougar Dam Head of Reservoir began sampling under contract W9127N19D0009 on December 1st, 2023. Sampling prior to December 1st, 2023 was conducted by EAS for the USACE under contract W9127N19D0007. This report reflects research conducted starting December 1st, 2023 but will include season totals from January 1st, 2023 onward.

The RSTs in the Breitenbush River, Detroit Head of Reservoir, Green Peter Dam Head of Reservoir, Foster Dam Head of Reservoir, and Cougar Dam Head of Reservoir were raised to the non-sampling position on November 30th, 2023 for the end of Winter sampling. These traps will resume sampling on February 1st, 2024.

Winter Steelhead may be present at the Big Cliff Dam, Breitenbush River, Detroit Head of Reservoir – North Santiam River, Green Peter Dam Tailrace, Green Peter Head of Reservoir, and Foster Dam Head

of Reservoir sites. All natural origin juvenile *O. mykiss* captured at these sites will be treated and reported as Winter Steelhead.

Sampling start dates are included in Table 2, and season total collection numbers are displayed in Table 3. The locations of the RSTs are depicted in Figures 1 through 13.





FIGURE 1Breitenbush River










FIGURE 2 Big Cliff Dam









FIGURE 3
North Santiam Above Detroit











FIGURE 4 Middle Santiam River











FIGURE 5 Green Peter Tailrace - Middle Santiam River







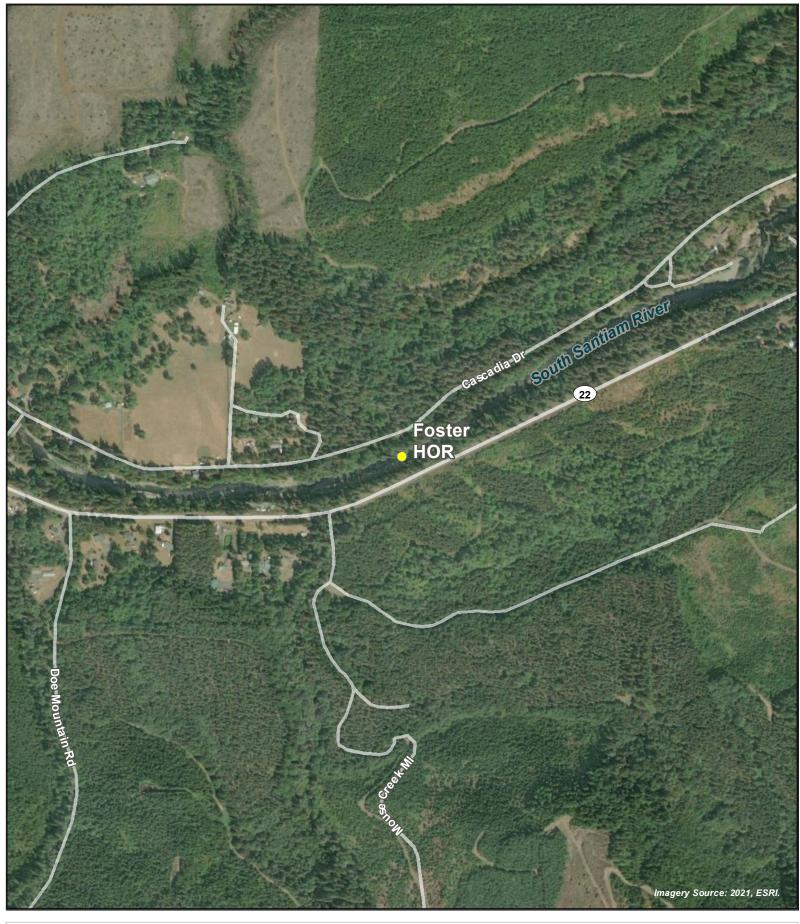




FIGURE 6 Foster Dam Head of Reservoir - South Santiam River









FIGURE 7 Cougar Dam









FIGURE 8Cougar Dam Head of Reservoir











FIGURE 9
Fall Creek Head of Reservoir











FIGURE 10 Fall Creek Dam Tailrace









FIGURE 11 Lookout Dam Tailrace









FIGURE 12 Middle Fork Willamette Above Hills Creek









FIGURE 13 Hills Creek Dam





Breitenbush River

The Breitenbush River RST was installed on June 16th, 2023 and began sampling the same day. All natural origin *O. mykiss* captured at this site will be reported as Winter Steelhead.

The Breitenbush River trap was raised to the non-sampling position on December 1st at the end of Winter sampling. It will resume sampling on February 1st. Table 4 provides life stage, length, and weight data for all Chinook salmon that have been caught at the Breitenbush River site to-date and Figure 14 shows length frequency data to-date.

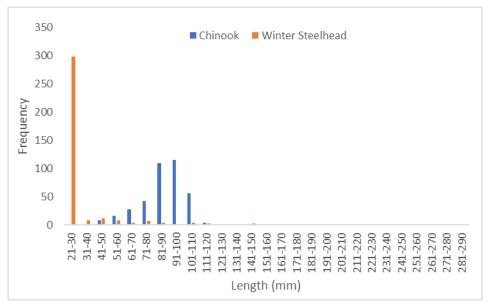


Figure 14. Length Frequency of Juvenile Chinook Sampled Season To-Date (Breitenbush River).

Table 4. Descriptive Statistics of Target Species Captured at the Breitenbush River To-Date

To-Date (Since June 16, 2023)											
Site	Route	Species	Life	Collected	Length (mm)* Weight (g)*			(g) [*]			
Site	Koule	Species	stage	Collected	Min	Max	Mean	Min	Max	Mean	
	5ft	CHS	Fry	10	44	57	48.8	N/A	N/A	N/A	
		CHS	Parr	220	46	110	82.1	1.4	16.1	6.6	
Breitenbush		CHS	Smolt	147	74	114	96.7	4.3	15.5	9.7	
River		STW	Fry	312	21	47	27.1	N/A	N/A	N/A	
		STW	Parr	36	43	125	70.6	1.1	21.5	5.7	
		STW	Smolt	8	118	199	148.6	15.2	92	36.8	

*Fish that were missing heads or caudal fins are not included in length and weight calculations.

Trapping Efficiency

Information regarding trapping efficiency trials at the Breitenbush River site is available in appendix C.

Run of River Trapping Efficiency

This year, 138 Spring Chinook and 2 Winter Steelhead have been caudal clipped and released upstream for the purpose of conducting run of river trapping efficiency trials. Release numbers and recaptures for this reporting period are summarized below.

PIT Tags

More information regarding PIT tagged fish can be found in Appendix D.

VIE Marking

Date Tagged	Species	Tag Location	VIE Color	# Tagged	# Recaptured to Date
6/16/2023-6/30/2023	Chinook	Head	Pink	23	0
7/1/2023-7/15/2023	Chinook	Head	Green	2	0
7/16/2023-7/31/2023	Chinook	Head	Green	2	0
7/16/2023-7/31/2023	O. mykiss	Head	Green	7	0
8/1/2023-8/15/2023	Chinook	Head	Yellow (2x)	1	0
8/1/2023-8/15/2023	O. mykiss	Head	Yellow (2x)	3	0
8/16/2023-8/31/2023	Chinook	Head	Yellow (2x)	2	0
8/16/2023-8/31/2023	O. mykiss	Head	Yellow (2x)	5	0
9/1/2023-9/15/2023	O. mykiss	Head	Red (2x)	2	0
9/16/2023-9/30-2023	Chinook	Head	Red (2x)	4	0
10/16/2023-10/31/2023	O. mykiss	Head	Blue (2x)	1	0
11/1/2023-11/15/2023	O. mykiss	Head	Orange (2x)	1	0

Non-Target Species

A summary of non-target fish capture is provided in Table 5.

Table 5. Summary of Non-target Species (Breitenbush River).

Species	Season Total	Season Total Mortality
Kokanee	0	0
Chinook (clipped)	2	0
Cutthroat Trout	3	0
O. mykiss (clipped)	11	5
Sculpin	12	2
Dace	1	0
Totals	29	7

North Santiam - Big Cliff Dam

The RST in the Big Cliff Dam Tailrace began sampling under contract W9127N19D0009 on October 16th, 2023. Sampling at Big Cliff Dam Tailrace prior to October 16th, 2023 was conducted by EAS for the USACE under contract W9127N19D0007. This report reflects research conducted starting October 16th, 2023 but will include season totals from January 1st, 2023 onward.

Target Species

This reporting period began on December 1st and ended on December 15th. There were a total of 14 Chinook Salmon (CHS) and 2 Winter Steelhead (STW) captured during the 15-day sampling period (Figure 15). The RST was raised to non-sampling position on December 6 through December 10th. It was raised again on December 11th due to high flow resulting from the atmospheric rivers and flood risk management. Sampling duration was 46.7% for the RST. Table 6 provides life stage, length, and weight data for all Chinook Salmon and Winter Steelhead that have been caught at the Big Cliff Dam site to-date and for the reporting period. Figure 16 shows length frequency data to-date.

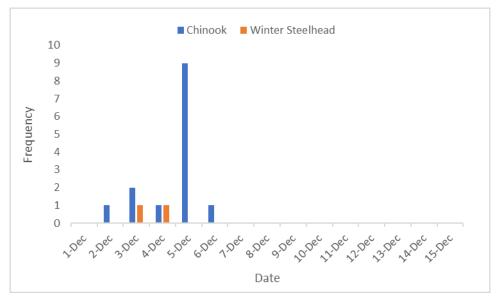
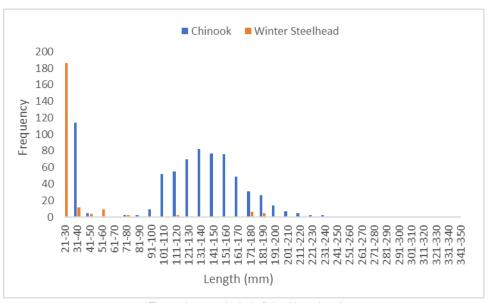


Figure 15. Chinook and Winter Steelhead Captured per day 12/01/2023 to 12/15/2023 (Big Cliff).



*Figure does not include fish without heads

Figure 16. Length Frequency of Juvenile Chinook and Winter Steelhead Sampled in 2023 (Big Cliff).

Table 6. Descriptive Statistics of Target Species Captured at Big Cliff Dam Season To-Date and for the reporting period.

	To-Date (Since Jan. 1, 2023)														
Site	211 2 1 2 1		Life	Life	Life	Life	Life	Life	Collected		Length (mn	n) [*]		Weight (g) [*]
Site	Route	Species	stage	Collected	Min	Max	Mean	Min	Max	Mean					
		CHS	Fry	120	29	47	36.2	N/A	N/A	N/A					
		CHS	Parr	13	49	112	92.5	1.1	15.8	9.4					
Big	PWR	CHS	Smolt	557	85	340	145.7	7.4	328.5	37.1					
Cliff	PWK	STW	Fry	202	24	56	28.7	N/A	N/A	N/A					
		STW	Parr	16	47	120	70.6	1.3	18.6	5.1					
		STW	Smolt	32	145	335	210.7	21.5	254.4	92.1					

	December 1-15, 2023											
Site	01/2		Life	Callagead		Length (mm)*		Weight (g) [*]			
Site	Route	Species	stage	Collected	Min	Max	Mean	Min	Max	Mean		
		CHS	Fry	0	N/A	N/A	N/A	N/A	N/A	N/A		
		CHS	Parr	0	N/A	N/A	N/A	N/A	N/A	N/A		
Big	PWR	CHS	Smolt	14	108	205	150.5	10.9	119.2	41.6		
Cliff	FVVIX	STW	Fry	0	N/A	N/A	N/A	N/A	N/A	N/A		
		STW	Parr	2	98	120	109.0	7.2	17.1	12.2		
		STW	Smolt	0	N/A	N/A	N/A	N/A	N/A	N/A		

*Fish that were missing heads are not included in length and weight calculations.

Trapping Efficiency

On 11/16/2023, 527 bismarck-brown dyed and adipose clipped juvenile hatchery chinook were released below Big Cliff Dam. 0 fish were recaptured for an efficiency of 0.0%

On 11/21/2023, 500 bismarck brown dyed, adipose and upper caudal clipped juvenile hatchery chinook were released below Big Cliff Dam. 30 fish were recaptured in the 8 ft trap for a trapping efficiency of 6.0%.

Big Cliff Dam	Release #	Recapture #	Capture Efficiency		
8ft Trap	527	0	0.0% (0/527)		
8ft Trap	500	30	6.0% (30/501)		

24-Hour Post Collection Holding Trial

9 Spring Chinook and 1 Winter Steelhead were captured during the current reporting period and held for 24 hours. 2 Chinook (22.2%) and 0 Winter Steelhead (0.0%) died in holding.

Injuries and Copepod Infection

Partial descaling <20% was observed in 7 of the 14 Chinook captured (50.0%), 7 displayed descaling >20% (50.0%), 13 displayed body injury (92.9%), 1 had eye injury (7.1%), 12 had copepods present in the branchial cavity (85.7%) and 3 had copepods on fins (21.4%). 0 Chinook displayed gas bubble disease (0.0%). There were 4 mortalities (28.6%).

Partial descaling <20% was observed on 2 of the 2 Winter Steelhead captured (100.0%) and 0 displayed descaling >20% (0.0%), 2 displayed body injury (100.0%), 0 had eye injury (0.0%), 0 had copepods present in the branchial cavity (0.0%) and 0 had copepods on fins (0.0%). 0 Winter Steelhead displayed gas bubble disease (0.0%). There was 1 mortality (50.0%). Injury data is summarized in **Error! R eference source not found.**7.

Table 7. Number of Descaled, Bodily/Eye Injured, Copepod Infected and Dead Chinook Salmon and Winter Steelhead for Sampling Period (Big Cliff Dam).

Site	Species	# Fish Collected	# DSC* <20%	# DSC* >20%	# with Body Injuries	# with Eye Injuries	# with COP* In B.C.	# with COP* on Fins	Mortalities
Big Cliff	Chinook	14	7	7	13	1	12	3	4
Dam	Winter Steelhead	2	2	0	2	0	0	0	1

Collected DNA and Scale Samples

DNA was collected from 14 Spring Chinook and 2 Winter Steelhead for the reporting period. Scales were collected from 14 Spring Chinook and 2 Winter Steelhead. The other targets captured did not meet length criteria for DNA sampling or were too descaled/damaged to collect samples.

PIT Tags

1 Spring Chinook and 0 Winter Steelhead were PIT tagged during this reporting period. The first 60 target fish per week are prioritized for the 24-Hour Post Collection Holding Study. These fish are not tagged to not bias the results of the holding study. 1 Spring Chinook was tagged this reporting period due to the high flow event and no 24 hour hold. More information regarding PIT tagged fish can be found in Appendix D.

Non-Target Species

17 non-targets were captured during this sampling period. A summary of non-target species catch and mortality numbers for 2023 are listed in Table 8. Of the 4 clipped Chinook captured, 3 were only adipose clipped and 1 of them were PIT tagged fish from Bulk Mark releases above the dam.

Table 8. Summary of Non-target Species (Big Cliff Dam).

Species	PWR Capture	PWR Mortality	Season Total*	Season Total Mortality*
Bluegill	7	5	86	47
Brown Bullhead	0	0	6	2
Dace	0	0	1	0
Chinook (Adult)	0	0	3	1
Chinook (clipped)	4	0	59	2
Cutthroat Trout	0	0	0	0
Kokanee	1	0	175	29
Kokanee (clipped)	0	2	14	5
O. mykiss (clipped)	0	0	6	2
Pumpkinseed	1	0	55	8
Unknown	0	0	1	1
Mountain Whitefish	2	0	8	1
Sculpin	2	1	2	1
Totals	17	8	416	99

^{*}Season totals include sampling completed on the RST project in 2023.

Stream Statistics

Basic stream statistics at the Big Cliff Dam site were calculated from data downloaded from U.S. Geological Survey stream gauge numbers 14181410 and 14181500. Gauge height (feet) is the only metric provided at gauge 14181410. Total dissolved gas (TDG) saturation data was received from gauge 14181500, 1 rkm downstream of the trap. During the reporting period, daily maximum values for instantaneous gauge height ranged from 1,109.1 to 1,116.3 feet (mean: 1,113.9 feet) during the reporting period. Figure 17 shows instantaneous gauge height.

Total dissolved gas saturation ranged from 104 to 127% during the reporting period (mean: 117.8%). Figure 18 shows total dissolved gas saturation.

Stream temperatures were recorded every 2 hours for the length of the reporting period at the RST (Figure 19). The temperature probe for the trap operated normally throughout this reporting period.

Flows through the Powerhouse and Spill during the reporting period averaged 2,809.8 and 2,017.7 cubic feet per second (cfs), respectively (Figure 20). Catch per unit of effort (CPUE) data are summarized in **Error! Reference source not found.**9, Detroit and Big Cliff forebay elevations and TDG at Niagara are s hown in Appendix B. Discharge and capture data for the duration of monitoring efforts at this location are provided in Appendix B.

Table 9. Summary of salmonid CPUE, Big Cliff Dam.

	, ,	
Description	Chinook	Winter Steelhead
Catch	14	2
Effort (hrs)	168.1	168.1
CPUE (fish/hr)	0.083	0.012

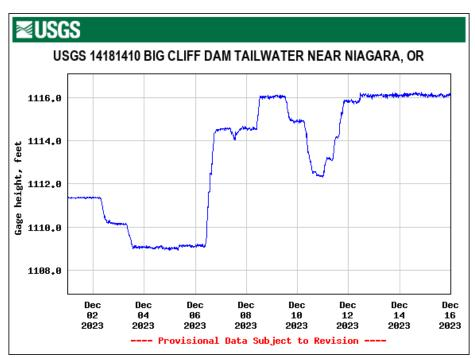


Figure 17. Gauge height (ft); below Big Cliff Dam.

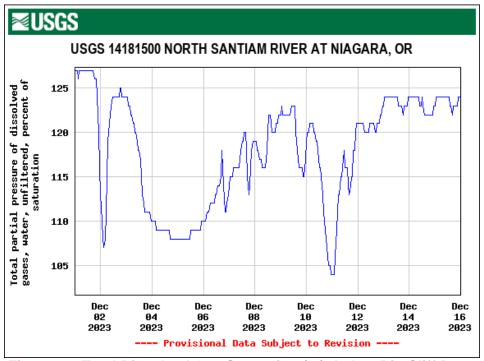


Figure 18. Total Dissolved Gas Saturation (%); below Big Cliff Dam.

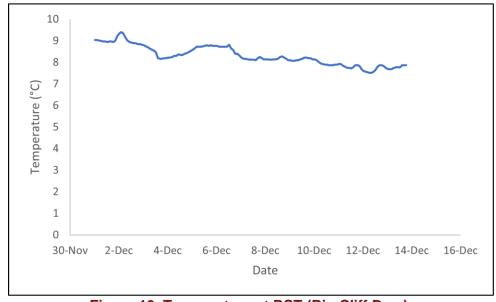


Figure 19. Temperature at RST (Big Cliff Dam).

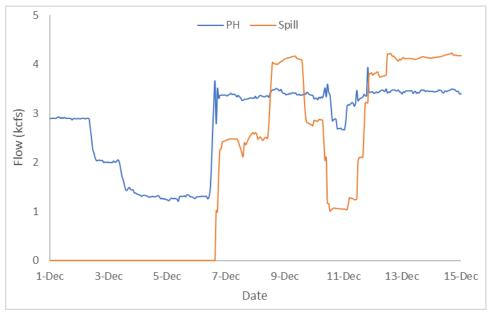


Figure 20. Hourly Flows PWR vs. Spill (Big Cliff Dam).

North Santiam River - Detroit Head of Reservoir

The Detroit Head of Reservoir- North Santiam River RST was installed on April 19th, 2023. This site started sampling on May 4, 2023.

The Detroit Head of Reservoir trap was raised to the non-sampling position on December 1st at the end of Winter sampling. It will resume sampling on February 1st. Table 10 provides life stage, length, and weight data for all Chinook salmon that have been caught at the Detroit Head of Reservoir site to-date and Figure 21 shows length frequency data to-date.

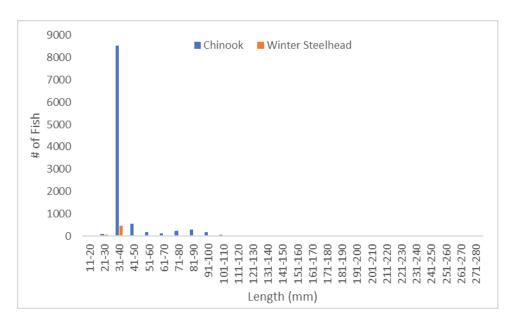


Figure 21. Length Frequency of Juvenile Chinook and Winter Steelhead Sampled Season To-Date (Detroit Head of Reservoir).

Table 10. Descriptive Statistics of Target Species Captured at Detroit Head of Reservoir Season To-Date.

	To-Date (Since May 04, 2023)										
Site	Route	Species	Life	Life Collected		Life Length (mm)*		Weight (g) [*]			
Site	Route	Species	stage	Collected	Min	Max	Mean	Min	Max	Mean	
		CHS	Fry	9119	28	60	35.5	N/A	N/A	N/A	
		CHS	Parr	906	41	110	72.5	1.0	12.8	4.5	
Detroit	5ft	CHS	Smolt	227	61	117	93.3	2.4	18.2	9.0	
HOR		STW	Fry	550	17	54	34.4	N/A	N/A	N/A	
		STW	Parr	40	45	112	65.7	1.0	15.4	3.9	
		STW	Smolt	4	169	408	248.8	53.4	95.6	71.8	

*Fish that were missing heads are not included in length and weight calculations.

Trapping Efficiency

Information regarding trapping efficiency trials at the Detroit Head of Reservoir site to-date is available in appendix C.

Run of River Trapping Efficiency

This year, 300 Spring Chinook and 6 Winter Steelhead have been caudal clipped and released upstream for the purpose of conducting run of river trapping efficiency trials.

PIT Tags

More information regarding PIT tagged fish can be found in Appendix D.

VIE Marking

Visible Implant Elastomer (VIE) trials commenced at the Detroit Head of Reservoir – North Santiam River site on 5/5/2023. Since then, 5,434 Chinook and 334 Winter Steelhead have been VIE marked with fluorescent elastomer. No fish with VIE marks have been detected at downstream RST sites to date.

Date Tagged	Species	Tag Location	VIE Color	# Tagged	# Recaptured to Date
5/01/2023-5/15/2023	Chinook	Right Dorsal	Orange	889	0
5/01/2023-5/15/2023	O. mykiss	Right Dorsal	Orange	60	0
5/16/2023- 5/31/2023	Chinook	Right Dorsal	Orange	2,700	0
5/16/2023- 5/31/2023	O. mykiss	Right Dorsal	Orange	237	0
6/1/2023-6/15/2023	Chinook	Right Dorsal	Pink	1048	0
6/1/2023-6/15/2023	O. mykiss	Right Dorsal	Pink	21	0
6/16/2023-6/30/2023	Chinook	Right Dorsal	Pink	539	0
7/1/2023-7/15/2023	Chinook	Right Dorsal	Green	110	0
7/16/2023-7/31/2023	Chinook	Right Dorsal	Green	74	0
7/16/2023-7/31/2023	O. mykiss	Right Dorsal	Green	1	0
8/1/2023-8/15/2023	Chinook	Right Dorsal	Yellow (2x)	25	0
8/1/2023-8/15/2023	O. mykiss	Right Dorsal	Yellow (2x)	7	0
8/16/2023-8/31/2023	Chinook	Right Dorsal	Yellow (2x)	21	0
8/16/2023-8/31/2023	O. mykiss	Right Dorsal	Yellow (2x)	3	0
9/1/2023-9/15/2023	Chinook	Right Dorsal	Red (2x)	20	0
9/16/2023-9/30/2023	Chinook	Right Dorsal	Red (2x)	4	0
9/16/2023-9/30/2023	O. mykiss	Right Dorsal	Red (2x)	2	0
10/1/2023-10/15/2023	Chinook	Right Dorsal	Blue (2x)	1	0
10/16/2023-10/31/2023	O. mykiss	Right Dorsal	Blue (2x)	2	0
10/16/2023-10/31/2023	Chinook	Right Dorsal	Blue (2x)	2	0
11/1/2023-11/15/2023	O. mykiss	Right Dorsal	Orange (2x)	3	0
11/16/2023-11/30/2023	Chinook	Right Dorsal	Orange (2x)	3	0

Non-Target Species

To-date non-target data is summarized below in Table 11.

Table 11. Summary of Non-target Species (Detroit Head of Reservoir).

Species	Season Total	Season Total Mortality
Kokanee	81	1
Chinook (clipped)	31	0
Cutthroat Trout	4	1
Sculpin	16	3
Mountain Whitefish	5	0
O. mykiss (clipped)	9	2
Dace	3	0
Northern Pikeminnow	1	0
Unknown	2	1
Totals	152	8

Middle Santiam River- Green Peter Head of Reservoir

The Green Peter Head of Reservoir- Middle Santiam River RST was installed on April 26th, 2023. This site started sampling on May 4th, 2023.

The Green Peter Head of Reservoir trap was raised to the non-sampling position on December 1st at the end of Winter sampling. It will resume sampling on February 1st. Table 12 provides life stage, length, and weight data for all Chinook salmon that have been caught at the Green Peter Head of Reservoir site to-date and figure 22 shows length frequency data to-date.

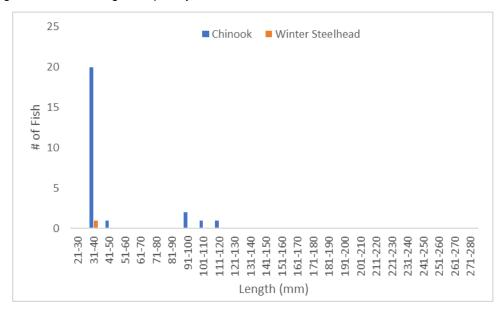


Figure 22. Length Frequency of Juvenile Chinook Sampled Season To-Date (Green Peter Head of Reservoir – Middle Santiam River).

Table 12. Descriptive Statistics of Target Species Captured at Green Peter Head of Reservoir – Middle Santiam River Season To-Date.

	To-date (since May 04, 2023)									
Site	Site Boute	0	Life	I Collected -	Length (mm)*			Weight (g) [*]		
Site	Route	Species	stage		Min	Max	Mean	Min	Max	Mean
		CHS	Fry	21	33	45	36.4	N/A	N/A	N/A
Green		CHS	Parr	0	N/A	N/A	N/A	N/A	N/A	N/A
Peter Head of	5ft	CHS	Smolt	4	98	114	105.5	11.3	18.0	13.9
Reservoir	Sit	STW	Fry	1	36	36	36	N/A	N/A	N/A
-Middle		STW	Parr	0	N/A	N/A	N/A	N/A	N/A	N/A
Santiam		STW	Smolt	0	N/A	N/A	N/A	N/A	N/A	N/A

^{*}Fish that were missing heads are not included in length and weight calculations.

Trapping Efficiency

Information regarding trapping efficiency trials at the Detroit Head of Reservoir site to-date is available in appendix C.

PIT Tags

More information regarding PIT tagged fish can be found in Appendix D.

VIE Marking

Visible Implant Elastomer (VIE) trials commenced at the Green Peter Head of Reservoir – Middle Santiam River site on 5/5/2023. VIE tag color and locations are changed every month to distinctly mark groups of fish by capture date. Since then, 15 Chinook and 1 Winter Steelhead have been VIE marked with fluorescent elastomer. No fish with VIE marks have been detected at downstream RST sites to date. Fish still showing an egg sac are not VIE marked.

Date Tagged	Species	Tag Location	VIE Color	# Tagged	# Recaptured to Date
5/01/2023-5/15/2023	Chinook	Right Dorsal	Orange	14	0
5/01/2023-5/15/2023	O. mykiss	Right Dorsal	Orange	1	0
5/16/2023-5/31/2023	Chinook	Right Dorsal	Orange	1	0

Non-Target Species

To-date non-target data is summarized below in Table 13.

Table 13. Summary of Non-target Species (Green Peter Head of Reservoir – Middle Santiam River).

Species	Season Total	Season Total Mortality
Kokanee	5	0
Cutthroat Trout	0	0
Chinook (clipped)	0	0
Dace	21	0
Largescale Sucker	1	0
Sculpin	10	0
Totals	37	0

Middle Fork Santiam - Green Peter Tailrace

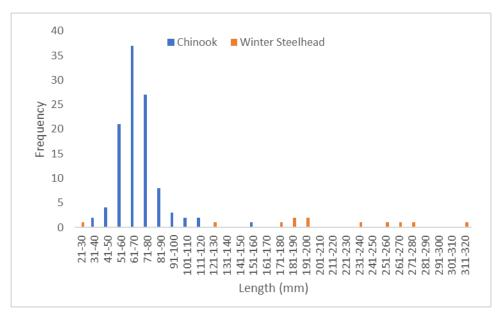
Target Species

This reporting period began on December 1st and ended on December 15th. 0 Chinook Salmon (CHS) and 0 Winter Steelhead (STW) were captured during the 15-day sampling period. Sampling duration was 100% for the 8ft RST. Table 14 provides life stage, length, and weight data for all target species that have been caught at the Green Peter Dam site to-date and for the reporting period. Figure 23shows the daily capture numbers for Chinook and Winter Steelhead and Figure 24 shows length frequency data to date.



*Recaptured fish for trapping efficiency trials not included.

Figure 23. Chinook and Winter Steelhead Captured Per Day 12/01/2023 to 12/15/2023 (Green Peter Tailrace- Middle Santiam).



*Figure does not include fish without heads or fish used for trapping efficiency trials.

Figure 24. Length Frequency of Juvenile Chinook and Winter Steelhead Sampled in 2023 (Green Peter Tailrace- Middle Santiam River).

Table 14. Descriptive Statistics of Target Species Captured at the Green Peter Tailrace-Middle Santiam River Season To-Date.

			Wildule (o-Date (Since	Jan. 1. 2					
Site	Route	Species	Life	Collected	Length (mm)*			Weight (g)*		
Site	Noute	Species	stage	stage		Max	Mean	Min	Max	Mean
		CHS	Fry	15	33	66	52.8	N/A	N/A	N/A
		CHS	Parr	84	44	120	69.3	1.1	18.9	4.0
Green Peter	Spill	CHS	Smolt	8	73	155	103.9	3.3	35.3	12.5
Dam Tailrace	Эрш	STW	Fry	1	29	29	29	N/A	N/A	N/A
		STW	Parr	0	N/A	N/A	N/A	N/A	N/A	N/A
		STW	Smolt	11	125	318	219.2	9.0	340.0	112.0
				December	1-15, 202	3				
Site	Route	Species	Life	Collected	Length (mm)*			Weight (g)*		
O.C.	Route	Ороспос	stage	Comodica	Min	Max	Mean	Min	Max	Mean
		CHS	En.	-				11/4		
		CHS	Fry	0	N/A	N/A	N/A	N/A	N/A	N/A
		CHS	Parr	0	N/A N/A	N/A N/A	N/A N/A	N/A N/A	N/A N/A	N/A N/A
Green Peter	Spill				·					
	Spill	CHS	Parr	0	N/A	N/A	N/A	N/A	N/A	N/A
Peter Dam	Spill	CHS CHS	Parr Smolt	0	N/A N/A	N/A N/A	N/A N/A	N/A N/A	N/A N/A	N/A N/A

*Fish that were missing heads are not included in length and weight calculations.

Trapping Efficiency

A total of 1,000 juvenile hatchery Chinook (yearlings) were adipose fin clipped, upper caudal clipped, and released for fish trapping efficiency on 12/8/2023 below Green Peter Dam. 25 Chinook were recaptured for a trap efficiency of 2.5%.

Green Peter Dam Tailrace	Release #	Recapture #	Capture Efficiency
8 ft Trap	1,000	25	2.5% (25/1000)

24-Hour Post Collection Holding Trial

0 Spring Chinook and 0 Winter Steelhead were captured during the current reporting period and held for 24 hours. 0 Chinook (0.0%) and 0 Winter Steelhead (0.0%) died in holding.

Injuries and Copepod Infection

Partial descaling <20% was observed in 3 of the 3 Spring Chinook captured (100.0%) and 0 displayed descaling >20% (0.0%), 2 displayed body injury (66.7%), 0 had eye injury (0.0%), 0 had copepods present in the branchial cavity (0.0%) and 0 had copepods on fins (0.0%). 2 Spring Chinook displayed gas bubble disease (level 1) (66.7%). There were 0 mortalities (0.0%).

Partial descaling <20% was observed in 0 of the 0 Winter Steelhead captured (0.0%) and 0 displayed descaling >20% (0.0%), 0 displayed body injury (0.0%), 0 had eye injury (0.0%), 0 had copepods present in the branchial cavity (0.0%) and 0 had copepods on fins (0.0%). 0 Winter Steelhead displayed gas bubble disease (0.0%). There were 0 mortalities (0.0%).

A summary of injuries observed on Chinook Salmon and Winter Steelhead during the reporting period is provided in Table 15, and target species injuries for the duration of the season are provided in Appendix A.

Table 15. Number of Descaled, Bodily/Eye Injured, Copepod Infected and Dead Chinook Salmon and Winter Steelhead for Sampling Period (Green Peter Tailrace- Middle Santiam River).

Site	Species	# Collected	# DSC* <20%	# DSC* >20%	# with Body Injuries	# with Eye Injuries	# with COP* In B.C.	# with COP* on Fins	Mortalities
Green Peter	CHS	3	3	0	2	0	0	0	0
Tailrace	STW	0	0	0	0	0	0	0	0

^{*}DSC=Descaled, COP=Copepods, B.C.=Branchial Cavity

Collected DNA and Scale Samples

DNA was collected from 0 Spring Chinook and 0 Winter Steelhead for the reporting period. Scales were collected from 0 Spring Chinook and 0 Winter Steelhead. The other targets captured did not meet length criteria for DNA sampling or were too descaled/damaged to collect samples.

PIT Tags

No Spring Chinook or Winter Steelhead were PIT tagged during this reporting period. The first 60 target fish per week are prioritized for the 24-Hour Post Collection Holding Study. These fish are not tagged to not bias the results of the holding study. More information regarding PIT tagged fish can be found in Appendix D.

Non-Target Species

54 non-targets were captured during this sampling period. The 5 clipped Chinook captured were PIT and Radio-tagged. A summary of non-target species catch and mortality numbers for 2023 are listed in Table 16.

Table 16. Summary of Non-target Species (Green Peter Tailrace- Middle Santiam River).

Species	Capture	Mortality	Season Total Capture*	Season Total Mortality*	
Bass Unknown	0	0	86	81	
Bluegill	7	2	1474	243	
Brown Bullhead	20	0	38	1	
Chinook (clipped)	5	0	64	6	
Crappie	0	0	903	250	
Cutthroat Trout	0	0	1	0	
Dace	2	0	5	1	
Kokanee	11	3	24917	12713	
Kokanee (clipped)	0	0	11	3	
Largemouth Bass	0	0	1	0	
Largescale Sucker	0	0	2	1	
Mountain Whitefish	2	0	3	1	
Northern Pikeminnow	1	0	5	0	
O. mykiss (adults)	0	0	6	1	
O. mykiss (clipped)	0	0	31	7	
Sculpin	0	0	6	1	
Smallmouth Bass	2	1	36	13	
Spotted Bass	1	0	3	2	
Unknown	2	0	3	1	
Walleye	1	0	1	0	
Totals	54	6	27596	13325	

^{*}Season totals include sampling completed on the RST project in 2023.

Stream Statistics

Basic stream statistics at the Green Peter Dam Tailrace- Middle Santiam site were calculated from data downloaded from the U.S. Geological Survey stream gage number 14186110 and 14186200. Gage height (feet) is the only metric provided at gage 14186110. Total dissolved gas saturation data was received from gage number 14186200, 50 meters upstream of the trap. During the reporting period, daily maximum values for instantaneous gage height ranged from 695.1 feet to 705.4 feet (mean: 699.3 feet). Figure 25 shows instantaneous gage height.

Total dissolved gas saturation ranged from 110 to 140% (mean: 125.0%) during the reporting period. Figure 26 shows the total dissolved gas saturation.

Stream temperatures were recorded every 2 hours for the length of the report period for the RST (Figure 27). Temperature probes operated normally throughout this reporting period.

Flows through the Powerhouse and Spillway during the reporting period averaged 0 and 2,306.5 cubic feet per second (cfs) respectively (Figure 28). Catch per unit of effort (CPUE) data are summarized in Table 17. Discharge and capture data for the duration of monitoring efforts at this location are provided in Appendix B.

Table 17. Summary of salmonid CPUE, Green Peter Tailrace- Middle Santiam River.

Description	Chinook	Winter Steelhead
Catch	0	0
Effort (hrs)	329.3	329.3
CPUE (fish/hr)	0	0

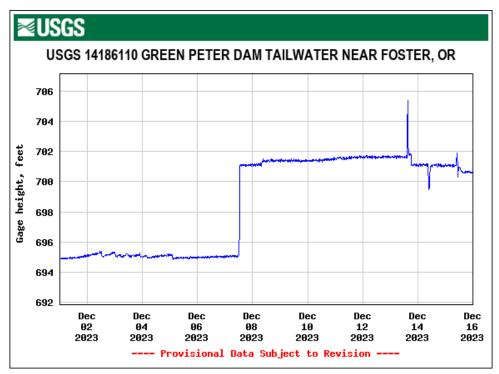


Figure 25. Gage Height (feet); below Green Peter Dam.

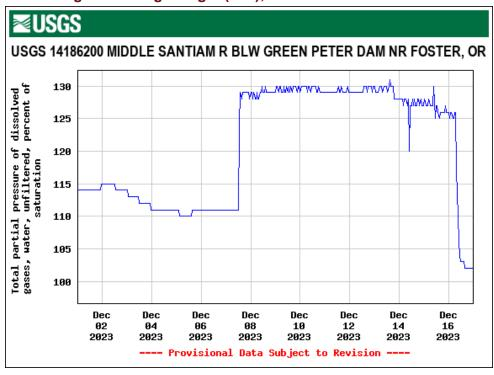


Figure 26. Total Dissolved Gas Saturation (%); below Green Peter Dam.

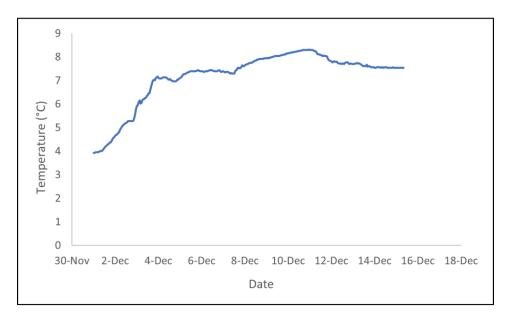


Figure 27. Temperature at RST (Green Peter Tailrace- Middle Santiam River).

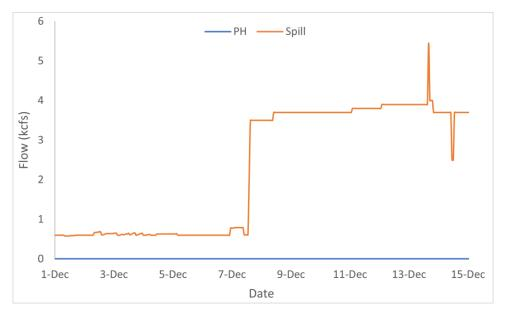


Figure 28. Hourly Flows PWR vs. Spill (Green Peter Dam).

South Fork Santiam - Foster Dam Head of Reservoir

The Foster Dam Head of Reservoir trap was raised to the non-sampling position on December 1st at the end of Winter sampling. It will resume sampling on February 1st. Table 18 provides life stage, length, and weight data for all Chinook salmon that have been caught at the Foster Dam Head of Reservoir site to-date and figure 29 shows length frequency data to-date.

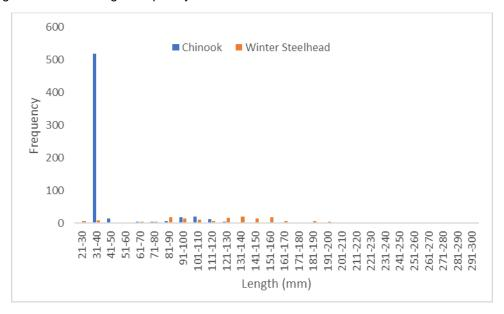


Figure 29. Length Frequency of Juvenile Chinook and Winter Steelhead Sampled in 2023 (Foster Dam Head of Reservoir- Santiam River).

Table 18. Descriptive Statistics of Target Species Captured at Foster Dam Head of Reservoir-South Santiam Season To-Date.

	To-Date (Since Jan. 1, 2023)											
Site	Trap	Species	Life	Collected	L	Length (mm)*			Weight (g) [*]			
			stage		Min	Max	Mean	Min	Max	Mean		
		CHS	Fry	535	30	50	36.1	N/A	N/A	N/A		
		CHS	Parr	29	56	110	84.9	1.4	16.0	8.0		
Foster Dam	5 ft	CHS	Smolt	45	87	134	108.3	7.4	24.3	13.9		
Head of Reservoir		STW	Fry	15	22	37	31.5	N/A	N/A	N/A		
		STW	Parr	56	51	134	91.1	1.4	28.0	Mean N/A N/A N/A N/A N/A N/A N/A N/A N/A		
		STW	Smolt	91	87	199	145.1	6.8	91.0	33.0		

More information regarding trapping efficiency trials can be located in appendix C.

Run of River Trapping Efficiency

Run of river fish captured in the RST have been caudal clipped and released upstream to perform run of river trapping efficiency trials. Only fish large enough to be safely caudal clipped have been used for run of river efficiency trials. This year, 48 Spring Chinook and 70 Winter Steelhead have been marked and released upstream for the purpose of conducting run of river trapping efficiency trials.

PIT Tags

More information regarding PIT tagged fish can be found in Appendix D.

Non-Target Species

Non-target data is summarized below in Table 19.

Table 19. Summary of Non-target Species (Foster Dam Head of Reservoir).

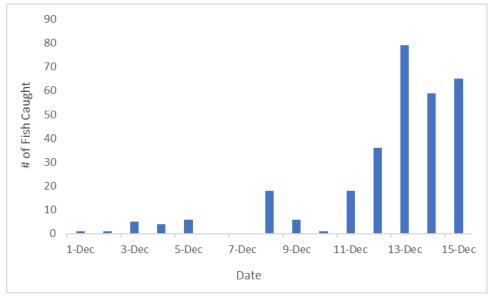
Species	Season Total*	Season Total Mortality*
Brook Lamprey	0	0
Cutthroat Trout	2	0
O.mykiss (clipped)	1	0
Dace	220	11
Largescale Sucker	33	20
Northern Pikeminnow	75	2
Sculpin	12	1
Unknown	4	3
Totals	347	37

^{*}Season totals include sampling completed on the RST project in 2023.

South Fork McKenzie – Cougar Dam

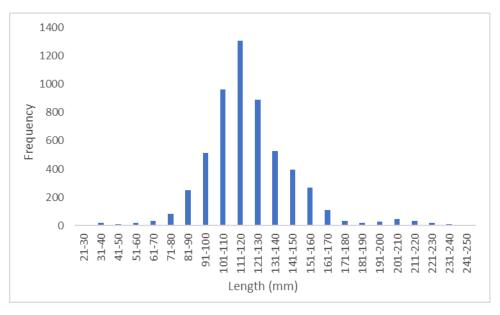
Target Species

This reporting period began on December 1st and ended on December 15th. There were a total of 299 Chinook Salmon (CHS) captured during the 15-day sampling period. The powerhouse traps resumed sampling on December 12th after a low flow period. Sampling duration was 100% for the RO RST and 20% for the Powerhouse RSTs. Table 20 provides life stage, length, and weight data for all Chinook salmon that have been caught at the Cougar Dam site to-date and for the reporting period. Figure 30 shows the daily capture numbers for chinook and Figure 31 shows length frequency data to-date.



*Recaptured fish for trapping efficiency trials not included.

Figure 30. Chinook Captured Per Day 12/01/2023 to 12/15/2023 (Cougar Dam).



*Figure does not include fish without heads or fish used for trapping efficiency trials.

Figure 31. Length Frequency of Juvenile Chinook Sampled in 2023 (Cougar Dam).

Table 20. Descriptive Statistics of Target Species Captured at Cougar Dam Season To-Date.

	To-Date (Since Jan. 1, 2023)										
Site	Route	Species	Life	Collected	Length (mm)*				Weight (g)*		
	riouto	Openies	stage	Comocica	Min	Max	Mean	Min	Max	Mean	
		CHS	Fry	19	33	52	38.1	N/A	N/A	N/A	
Cougar Dam	RO	CHS	Parr	262	62	135	89.8	2.0	29.2	8.6	
		CHS	Smolt	4935	75	286	124.1	4.9	186.0	23.2	
	PWR	CHS	Fry	7	33	55	43.7	N/A	N/A	N/A	
Cougar Dam		CHS	Parr	141	50	103	78.9	1.1	15.0	6.2	
		CHS	Smolt	203	65	196	114.4	3.4	80.0	18.0	

	December 1-15, 2023										
Site	Route	Species	Life	Collected		Length (mm)*			Weight (g) [*]		
One I	rtouto	Орослов	stage	0011001100	Min	Max	Mean	Min	Max	Mean	
		CHS	Fry	1	47	47	47.0	2.2	2.2	2.2	
Cougar Dam	RO	CHS	Parr	30	73	102	86.2	4.1	11.4	7.4	
		CHS	Smolt	115	83	153	113.6	6.3	45.1	17.1	
		CHS	Fry	0	N/A	N/A	N/A	N/A	N/A	N/A	
Cougar Dam	PWR	CHS	Parr	45	78	103	89.6	5.0	14.0	8.1	
		CHS	Smolt	108	82	145	110.7	5.4	33.3	15.1	

^{*}Fish that were missing heads are not included in length and weight calculations.

A total of 505 juvenile hatchery Chinook (yearlings) were adipose clipped, left vent clipped and released in the RO channel on 11/30/23. 27 fish were recaptured in the RO RST for an efficiency of 5.3%.

Cougar Dam	Release #	Recapture #	Capture Efficiency
PWR Route	N/A	N/A	0.0% (0/0)
RO Route	505	27	5.3% (27/505)

Run of River Trapping Efficiency

Run of river fish were captured, caudal clipped or PIT tagged and released for the purpose of conducting run of river trapping efficiency trials at Cougar Dam. Numbers of fish released and recaptured by route for the reporting period are listed below.

Run of river trapping efficiency trials have been discontinued at this site until daily catch rates increase.

Cougar Dam	Release (Current Reporting Period) #	Recapture (Current Reporting Period) #		
PH	0	0		
RO	0	0		

24-Hour Post Collection Holding Trial

A total of 24 Chinook captured in the RSTs, 9 fish from the PWR RST and 86 from the RO RST, were held for ~24 hours in holding tanks and then evaluated for survival rates. In total, 5 of the 95 fish (5.3%) held during this period died during holding. 0 of the 9 PWR RST captured fish (0.0%) died during holding and 5 of the 86 RO RST captured fish (5.8%) died during holding.

Injuries and Copepod Infection

Partial descaling <20% was observed on 101 of the 146 Chinook collected at the RO RST (69.2%). Descaling >20% was observed on 42 of the Chinook (28.8%). There were 141 fish with bodily injuries (96.6%) and 25 had eye injuries (17.1%). 79 fish had copepods present in the branchial cavity (54.1%) and 83 had copepods present on fins (56.8%). 67 fish displayed Gas Bubble Disease (14 level 1, 24 level 2, 21 level 3 and 8 level 4) (45.9%). There were 30 chinook mortalities collected in the RO RST (20.5%).

Partial descaling <20% was observed on 124 of the 153 Chinook collected at the PWR RST (81.0%). Descaling >20% was observed on 14 of the Chinook (9.2%). There were 113 fish with bodily injuries (73.9%) and 6 had eye injuries (3.9%). 80 fish had copepods present in the branchial cavity (52.3%) and 84 had copepods present on fins (54.9%). 1 fish displayed Gas Bubble Disease (1 at level 1) (0.7%). There were 14 chinook mortalities collected in the PWR RST (9.2%).

Data is summarized below in Table 21. A summary of injuries observed during the reporting period, and for the duration of the season are provided in Appendix A.

Table 21. Number of Descaled, Bodily/Eye Injured, Copepod Infected and Dead Chinook Salmon for Sampling Period (Cougar Dam).

Site	Route	# CHS Collected	# DSC* <20%	# DSC* >20%	# with Body Injuries	# with Eye Injuries	# with COP* In B.C.	# with COP* on Fins	Mortalities
Cougar Dam	RO	146	101	42	141	25	79	83	30
Cougar Dam	PWR	153	124	14	113	6	81	84	14

^{*}DSC=Descaled, COP=Copepods, B.C.=Branchial Cavity

Collected DNA and Scale Samples

DNA was collected from 299 Spring Chinook for the reporting period. Scales were collected from 294 Spring Chinook. The other targets captured did not meet length criteria for DNA sampling or were too damaged to remove scales.

PIT Tags

166 Spring Chinook were PIT tagged during this reporting period. The first 60 target fish per week are prioritized for the 24-Hour Post Collection Holding Study. These fish are not tagged to not bias the results of the holding study. More information regarding PIT tagged fish can be found in Appendix D.

VIE Marking

5 VIE marked Spring Chinook have been detected at this site to date. Recaptures are displayed below.

Site	Trap	Mark	Month Marked	Date Re-Captured	Species
Cougar Dam	RO	VIE RDO	May 2023	11/7/2023	Chinook
Cougar Dam	RO	VIE RDO	May 2023	11/5/2023	Chinook
Cougar Dam	RO	VIE RDO	May 2023	11/5/2023	Chinook
Cougar Dam	RO	VIE RDO	May 2023	11/6/2023	Chinook
Cougar Dam	RO	VIE RDO	May 2023	11/11/2023	Chinook

Non-Target Species

159 non-target fish were captured during the reporting period; the data is summarized below in Table 22. Of the 153 clipped Chinook captured, 112 of them were PIT tagged fish from Bulk Mark releases above the dam, and 41 were fish released above the dam for trapping efficiency trials at the Cougar Head of Reservoir RST site.

Table 22. Summary of Non-target Species (Cougar Dam).

Species	RO Capture	RO Mortality	PWR Capture	PWR Mortality	Season Total Capture *	Season Total Mortality *
Bluegill	0	0	0	0	1	0
Brook Lamprey	0	0	0	0	2	0
Bull Trout	0	0	0	0	2	0
Chinook (clipped)	83	9	70	24	1819	111
Chinook (Adult)	0	0	0	0	5	1
Cutthroat Trout	1	0	0	0	20	0
Dace	0	0	0	0	1785	0
Largescale Sucker	0	0	0	0	8	0
Mountain Whitefish	2	2	0	0	24	5
Northern Pikeminnow	0	0	0	0	0	0
O. mykiss	1	0	0	0	127	0
Pacific Lamprey	0	0	0	0	1	0
Sculpin	1	0	1	0	276	4
Smallmouth Bass	0	0	0	0	3	1
Spotted Bass	0	0	0	0	30	0
Unknown Bass	0	0	0	0	4	0
Totals	88	11	71	24	4107	122

^{*}Season totals include sampling completed on the RST project in 2023.

Stream Statistics

Basic stream statistics at the Cougar Dam site were calculated from data downloaded from U.S. Geological Survey stream gauge numbers 14159410 and 14181500. Total dissolved gas saturation data was received from gauge 14181500, 500 meters downstream of the trap. During the reporting period, daily maximum values for instantaneous gage height ranged from 1,250.8 to 1.251.6 feet (mean: 1,251.0 feet). Figure 32 shows instantaneous discharge.

Total dissolved gas saturation ranged from 103 to 115% (mean: 109%). Figure 33 shows total dissolved gas saturation.

Stream temperatures were recorded using HOBO temperature loggers. The RO and PH temperature loggers recorded data every two hours and operated normally during this period (Figure 34 and Figure 35). Flow through the PWR and RO during the reporting period averaged 0 and 385.0 cubic feet per second (cfs) respectively (Figure 36). Catch per unit of effort (CPUE) data are summarized in Table 23. Discharge and capture data for the duration of monitoring efforts at this location are provided in Appendix B.

Table 23. Summary of salmonid CPUE, Cougar Dam.

		, ,	
Description	RO (5ft)	PWR (8ft)	
Catch	146	153	
Effort (hrs)	140.2	359.5	
CPUE (fish/hr)	1.041	0.426	

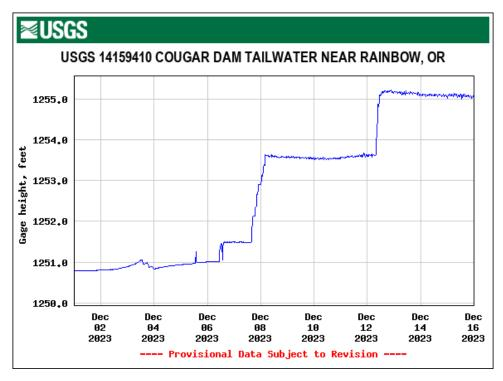


Figure 32. Gauge Height (feet); below Cougar Dam, South Fork McKenzie River.



Figure 33. Total Dissolved Gas Saturation (%); below Cougar Dam, South Fork McKenzie River.

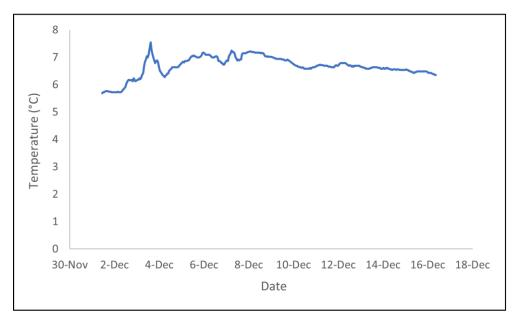


Figure 34. Temperature at RO RST (Cougar Dam).

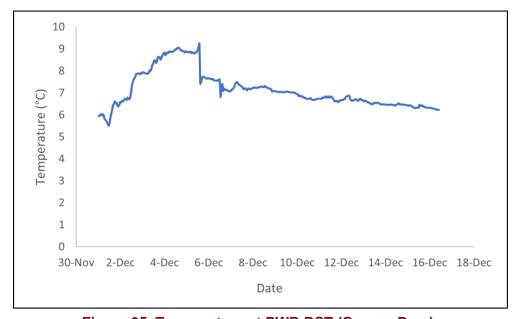


Figure 35. Temperature at PWR RST (Cougar Dam).

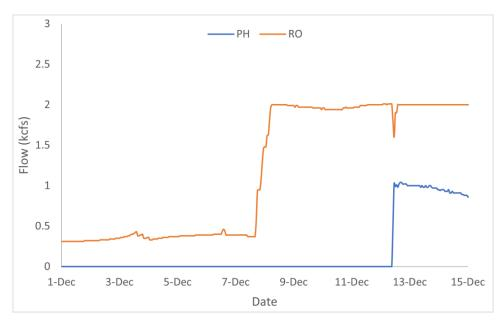


Figure 36. Hourly Flows PWR vs. RO (Cougar Dam).

South Fork of the McKenzie-Cougar Dam Head of Reservoir

The Cougar Dam Head of Reservoir trap was raised to the non-sampling position on December 1st at the end of Winter sampling. It will resume sampling on February 1st. Table 24 provides life stage, length, and weight data for all Chinook salmon that have been caught at the Cougar Dam Head of Reservoir site to-date and Figure 37 shows length frequency data to-date.

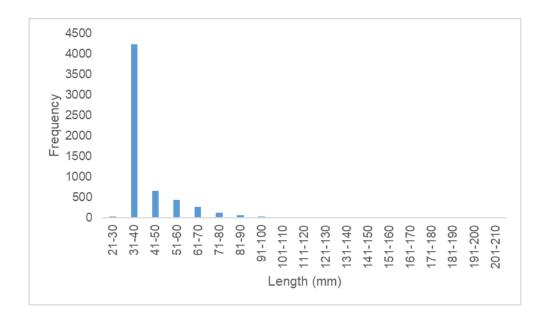


Figure 37. Length Frequency of Juvenile Chinook Sampled in 2023 (Cougar Dam Head of Reservoir).

Table 24. Descriptive Statistics of Target Species Captured at Cougar Dam Head of Reservoir, Season To-Date and for the Reporting Period.

	To-Date (Since Jan. 1, 2023)											
Site Route		Species	Life stage	Collected	Length (mm)*			Weight (g) [⁺]				
One					Min	Max	Mean	Min	Max	Mean		
Cougar Dam		CHS	Fry	4770	25	64	36.6	N/A	N/A	N/A		
Head of Reservoir	5 ft	CHS	Parr	996	40	106	59.9	1.0	13.7	2.8		
		CHS	Smolt	87	51	100	78.1	1.7	12.3	5.8		

^{*}Most fry are too small to collect accurate weights and thus some metrics are not available for them.

More information regarding trapping efficiency trials can be located in appendix C.

Run of River Trapping Efficiency

Run of river fish captured in the RST have been caudal clipped, PIT tagged or VIE tagged, and released upstream to perform run of river trapping efficiency trials. Only fish large enough to be safely caudal clipped have been used for run of river efficiency trials. This year, 75 Spring Chinook have been caudal clipped and released upstream for the purpose of conducting run of river trapping efficiency trials.

PIT Tags

More information regarding PIT tagged fish can be found in Appendix D.

VIE Marking

Visual Implant Elastomer (VIE) trials commenced at the Cougar Dam Head of Reservoir site on 6/25/2022. VIE tag color and locations are changed every month to distinctly mark groups of fish by capture date. Since then, 3,879 Chinook have been VIE marked with fluorescent elastomer. Fish still showing an egg sac are not VIE marked.

To date, 5 Chinook smolt with a right dorsal orange VIE mark were captured below Cougar Dam in the Regulating Outlet RST. These fish were tagged in May of 2023 by EAS staff.

Date Tagged	Tag Location	VIE Color	# Tagged	# Recaptured to Date
6/25/2022-7/15/2022	Left Dorsal	Yellow	30	0
9/15/2022-9/30/2022	Left Dorsal	Orange	1	0
10/1/2022-10/15/2022	Left Dorsal	Pink	1	0
11/1/2022-11/15/2022	Left Dorsal	Green	1	0
2/16/2023-2/28/2023	Right Dorsal	Yellow	1	0
3/1/2023-3/15/2023	Right Dorsal	Red	1	0
3/16/2023-3/31/2023	Right Dorsal	Red	9	0
4/1/2023-4/15/2023	Right Dorsal	Blue	85	0
4/16/2023-4/30/2023	Right Dorsal	Blue	288	0
5/1/2023-5/15/2023	Right Dorsal	Orange	496	0
5/16/2023-5/31/2023	Right Dorsal	Orange	1397	5
6/1/2023-6/15/2023	Right Dorsal	Pink	487	0
6/16/2023-6/30/2023	Right Dorsal	Pink	234	0
7/1/2023-7/15/2023	Right Dorsal	Green	207	0
7/16/2023-7/31/2023	Right Dorsal	Green	356	0
8/1/2023-8/15/2023	Right Dorsal	Yellow (2x)	170	0
8/16/2023-8/31/2023	Right Dorsal	Yellow (2x)	63	0
9/1/2023-9/15/2023	Right Dorsal	Red (2x)	31	0
9/16/2023-9/30/2023	Right Dorsal	Red (2x)	11	0
10/1/2023-10/15/2023	Right Dorsal	Blue (2x)	7	0
10/16/2023-10/31/2023	Right Dorsal	Blue (2x)	3	0

Non-Target Species

Non-target fish data is summarized below in Table 25.

Table 25. Summary of Non-target Species (Cougar Dam Head of Reservoir).

Species	Season Total*	Season Total Mortality
Bull Trout	14	0
Cutthroat Trout	7	0
Chinook (Adult)	1	0
Chinook (clipped)	11	0
Dace	4	0
Mountain Whitefish	4	1
Northern Pikeminnow	0	0
O. mykiss	531	3
Sculpin	18	1
Unknown	1	1
Totals	594	6

^{*}Season totals include sampling completed on the RST project in 2023.

Middle Fork Willamette - Fall Creek Head of Reservoir

Target Species

The Fall Creek Head of Reservoir trap was removed on May 31st. Table 26 provides life stage, length, and weight data for all Chinook salmon that have been caught at the Fall Creek Head of Reservoir site to-date and Figure 38 shows length frequency data to-date.

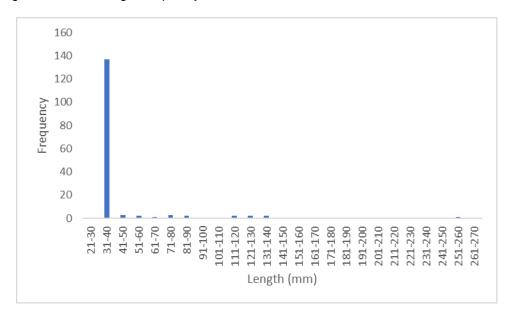


Figure 38. Length Frequency of Juvenile Chinook Sampled in 2023 (Fall Creek Head of Reservoir).

Table 26. Descriptive Statistics of Target Species Captured at Fall Creek Head of Reservoir, Season To-Date and for the Reporting Period.

To-Date										
Site	Route	Species	Life stage	I Collected I	Length (mm)*			Weight (g) [*]		
One Rot		- CPCCCCC			Min	Max	Mean	Min	Max	Mean
Fall		CHS	Smolt	0	N/A	N/A	N/A	N/A	N/A	N/A
Creek Head of	8 ft	CHS	Parr	8	54	86	71.9	1.3	7.4	5.0
Reservoir		CHS	Fry	140	31	42	34.7	N/A	N/A	N/A

Trapping Efficiency

Information regarding trapping efficiency trials at Fall Creek Head of Reservoir is available in appendix C.

PIT Tags

A total of 4 Spring Chinook were PIT tagged during sampling in 2023. Refer to Appendix D for further information regarding PIT tags.

VIE Marking

Visual Implant Elastomer (VIE) trials commenced at Fall Creek Head of Reservoir site on 1/18/2023. VIE tag color and locations are changed every month to distinctly mark groups of fish by capture date. Since then, 48 Chinook have been VIE marked with fluorescent elastomer. 1 fish with VIE marks has been recaptured at the head of reservoir trap site to date. This was a VIE marked fish released above the trap for trapping efficiency trials. A summary of VIE marked fish is shown in Table 27.

Fish still showing an egg sac are not VIE marked.

Table 27. Summary of VIE marked fish at the Fall Creek Head of Reservoir site in 2023.

Date Tagged	Tag Location	VIE Color	# Tagged	# Recaptured to Date
1/16/2023-1/31/2023	Left Dorsal	Blue	9	0
2/1/2023-2/15/2023	Right Dorsal	Yellow	2	0
2/16/2023-2/28/2023	Right Dorsal	Yellow	1	0
3/1/2023-3/15/2023	Right Dorsal	Red	33	1
5/1/2023-5/15/2023	Right Dorsal	Orange	2	0
5/16/2023-5/31/2023	Right Dorsal	Orange	1	0

Non-Target Species

A total of 788 non-target fish were captured at the Fall Creek Head of Reservoir site during sampling in 2023; the data is summarized below in Table 28.

Table 28. Summary of Non-target Species (Fall Creek Head of Reservoir).

Species	Season Total	Season Total Mortality*
Brook Lamprey	44	1
Brown Bullhead	0	0
Cutthroat Trout	67	0
Dace	116	1
Largescale Sucker	9	0
O. mykiss	436	0
O. mykiss (clipped)	47	0
Pacific Lamprey	11	0
Redside Shiner	0	0
Sculpin	1	1
Unknown Lamprey	57	0
Totals	788	3

^{*}Season totals include sampling completed on the RST project in 2023.

Fall Creek Dam Tailrace

The RST in the Fall Creek Dam Tailrace began sampling under contract W9127N19D0009 on September 30th, 2023. Sampling at Fall Creek Dam Tailrace prior to September 30th, 2023 was conducted by EAS for the USACE under contract W9127N19D0007. This report reflects research conducted starting October 1st, 2023 but will include season totals from January 1st, 2023 onward.

Target Species

The reporting period began December 1st and ended December 15th. 0 Chinook salmon were captured during the 15-day sampling period (Figure 39). The RST was raised to the non-sampling position on December 1st due to high sediment load clogging the trap. It is checked daily to remove debris and sediment but is unable to fish currently. The trap sampled 6.7% of the days during this reporting period. Figure 40 shows length frequency data to-date and Table 29 provides life stage, length, and weight data for all Chinook salmon that have been caught at the Fall Creek Dam Tailrace site to-date.



Figure 39. Chinook captured per day 12/01/2023 to 12/15/2023.

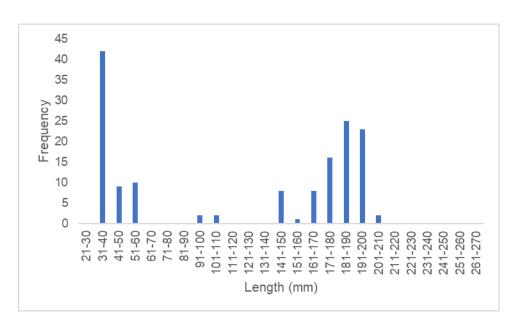


Figure 40. Length Frequency of Juvenile Chinook Sampled Season To-Date (Fall Creek Dam Tailrace).

Table 29. Descriptive Statistics of Target Species Captured at Fall Creek Dam Tailrace, Season To-Date and for the Reporting Period.

	To-Date											
Site	Route	oute Species	Life	Collected	Length (mm)*			Weight (g)*				
Oile Route	stage	00000	Min	Max	Mean	Min	Max	Mean				
Fall		CHS	Smolt	88	94	203	178.3	8.8	109.3	71.3		
Creek Dam	RO	CHS	Parr	8	40	95	59.0	2.1	9.1	4.1		
		CHS	Fry	54	33	55	39.2	1.2	3.2	1.8		

	December 1-15, 2023										
Site	Route	Species	Life	Collected	l	Length (mm) [*]			Weight (g)*		
	s Noute Species s			Comocica	Min	Max	Mean	Min	Max	Mean	
Fall		CHS	Smolt	0	N/A	N/A	N/A	N/A	N/A	N/A	
Creek Dam	RO	CHS	Parr	0	N/A	N/A	N/A	N/A	N/A	N/A	
		CHS	Fry	0	N/A	N/A	N/A	N/A	N/A	N/A	

A total of 1,011 juvenile hatchery Chinook (sub yearlings) were adipose clipped, upper caudal clipped, and released on 10/17/2023 upstream of the Fall Creek Dam Tailrace RO channel trap site. A total of 14 fish were recaptured in the 8 ft trap. Trapping efficiency was 1.4%.

Fall Creek Dam	Fall Creek Dam Release #		Capture Efficiency		
RO	1011	14	1.4% (14/1011)		

24-Hour Post Collection Holding Trial

0 Spring Chinook was captured during the current reporting period and held for 24 hours. 0 Chinook (0.0%) died in holding.

Injuries and Copepod Infection

Partial descaling <20% was observed in 0 of the 0 Chinook captured (0.0%), 0 displayed descaling >20% (0.0%), 0 displayed body injury (0.0%), 0 displayed eye injuries (0.0%), 0 had copepods present in the branchial cavity (0.0%) and 0 fish had copepods on fins (10.0%). 0 Chinook displayed gas bubble disease (0.0%). There were 0 mortalities (0.0%). The data is summarized in Table 30. To date injury data is listed in Appendix A.

Table 30. Number of Descaled, Bodily/Eye Injured, Copepod Infected and Dead Chinook Salmon for Sampling Period (Fall Creek).

Site	# CHS Collected	# DSC* <20%	# DSC* >20%	# with Body Injuries	# with Eye Injuries	# with COP* In B.C.	# with COP* on Fins	Mortalities
Fall Creek Dam	0	0	0	0	0	0	0	0

^{*}DSC=Descaled, COP=Copepods, B.C.=Branchial Cavity

Collected DNA and Scale Samples

Scales were collected from 0 Spring Chinook and DNA was collected from 0 Spring Chinook this reporting period.

PIT Tags

No Spring Chinook were PIT tagged during this reporting period. The first 60 target fish per week are prioritized for the 24-Hour Post Collection Holding Study. These fish are not tagged to not bias the results of the holding study. More information regarding PIT tagged fish can be found in Appendix D.

VIE Marking

No VIE marked Spring Chinook have been detected at this site to date.

Non-Target Species

5 non-target fish were captured at the Fall Creek Dam Tailrace site during the reporting period; the data is summarized below in Table 31.

Table 31. Summary of Non-target Species (Fall Creek Dam Tailrace).

Species	Capture	Mortality	Season Total*	Season Total Mortality*
Bluegill	0	0	0	0
Brook Lamprey	0	0	16	0
Brown Bullhead	0	0	53	18
Cutthroat Trout	0	0	53	2
Dace	0	0	158	7
Largescale Sucker	5	0	1501	160
Mosquitofish	0	0	0	0
Peamouth	0	0	4	2
Redsided Shiner	0	0	12	0
Northern Pikeminnow	0	0	2	0
Chinook (clipped)	0	0	437	66
O. mykiss	0	0	155	8
O. mykiss (clipped)	0	0	19	3
Pacific Lamprey	0	0	3	0
Sculpin	0	0	8	0
Totals	5	0	2421	266

^{*}Season totals include sampling completed on the RST project in 2023.

Stream Statistics

Basic stream statistics at the site were calculated from data downloaded from U.S. Geological Survey stream gage numbers 14151000 and 1415000. Instantaneous discharge (cfs) data was collected from gage 1415100. Dissolved oxygen (mg/L) concentration data was received from gage 1415000, 1.2 rkms downstream of the trap. During the reporting period, daily maximum values for instantaneous discharge ranged from 818.0 cfs to 3,760.0 cfs (mean: 2.527.2 cfs). Figure 41 shows instantaneous discharge.

Dissolved oxygen concentrations ranged from 11.7 mg/L to 13.2 mg/L (mean: 12.43 mg/L). Figure 42 shows Dissolved Oxygen.

Stream temperature data was collected by utilizing the USGS Fall Creek Blw. Winberry Creek, Near Fall Creek, OR – 14151000 gage, collecting documenting water temperature in degrees Celsius. (Figure 43).

Flows In and Out of reservoir during the reporting period averaged 2,114.6 cfs and 1,911.3 cfs respectively (Figure 44).

Catch per unit of effort (CPUE) data are summarized in Table 32. Discharge and capture data for the duration of monitoring efforts at this location are provided in Appendix B

Table 32. Summary of Chinook CPUE, Fall Creek Dam Tailrace.

Description	Chinook
Catch	0
Effort (hrs)	21.9
CPUE (fish/hr)	0

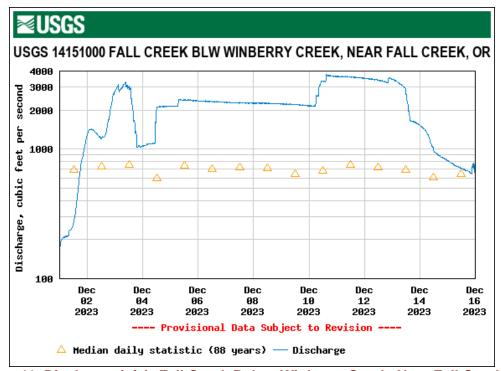


Figure 41. Discharge (cfs); Fall Creek Below Winberry Creek, Near Fall Creek, OR

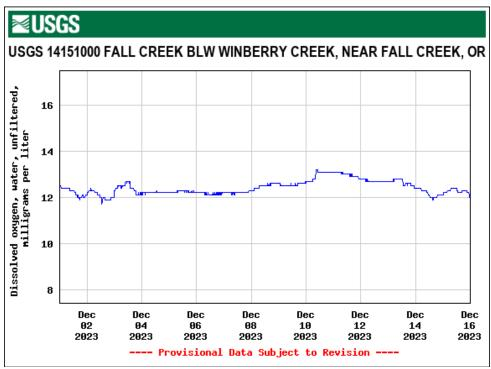


Figure 42. Dissolved Oxygen (mg/L), Fall Creek below Winberry Creek, Near fall Creek, OR

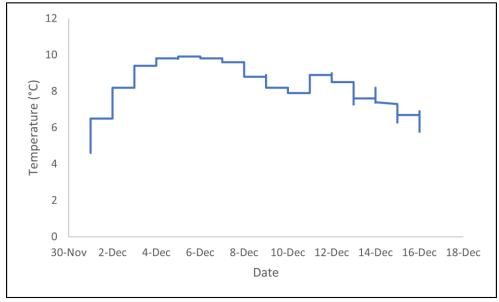


Figure 43. Temperature at RST (Fall Creek Dam Tailrace).

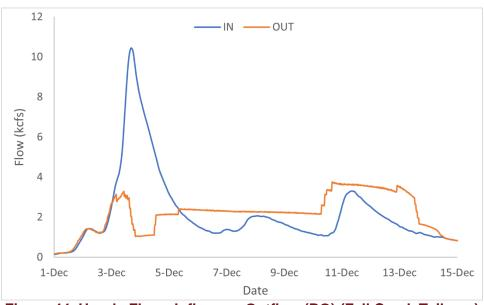


Figure 44. Hourly Flows Inflow vs. Outflow (RO) (Fall Creek Tailrace)

Middle Fork Willamette - Lookout Dam Tailrace

The RSTs in the Lookout Dam Tailrace began sampling under contract W9127N19D0009 on August 1, 2023. Sampling at Lookout Dam Tailrace prior to August 1, 2023 was conducted by EAS for the USACE under contract W9127N19D0007. This report reflects research conducted starting August 1st, 2023 but will include season totals from January 1st, 2023 onward.

Target Species

The reporting period began December 1st and ended on December 15th. There were a total of 58 Chinook salmon captured during the 15-day sampling period (Figure 45). The traps were operated 100% of the reporting period. Table 33 provides life stage, length, and weight data for all Chinook salmon that have been caught at the Lookout Point Dam Tailrace site to-date and Figure 46 shows length frequency data to-date.

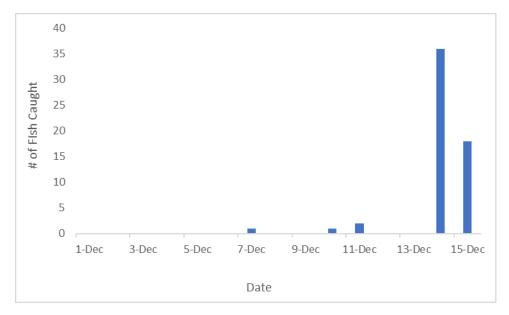


Figure 45. Chinook Captured Per Day 12/01/2023 to 12/15/2023 (Lookout Point Dam Tailrace).

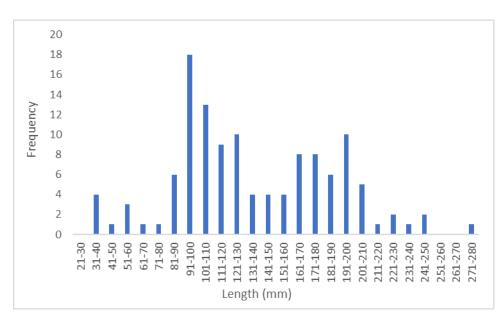


Figure 46. Length Frequency of Juvenile Chinook Sampled in 2023 (Lookout Point Dam Tailrace).

Table 33. Descriptive Statistics of Target Species Captured at Lookout Point Dam Tailrace, Season To-Date and for the Reporting Period.

To-Date (Since Jan. 1, 2023)										
	_		Callanta		Length (mm)*			Weight (g)*		
Site	Route	Species	Life stage	Collected	Min	Max	Mean	Min	Max	Mean
	PH 1	CHS	Fry	1	52	52	52	3.0	3.0	3.0
		CHS	Parr	3	84	102	94.0	5.6	11.3	8.8
		CHS	Smolt	22	100	275	159.9	12.1	269.0	58.7
		CHS	Fry	4	33	37	34.8	N/A	N/A	N/A
Lookout Point Dam	PH 2	CHS	Parr	11	57	105	88.6	1.8	13.2	8.7
		CHS	Smolt	15	100	250	166.9	10.2	194.6	63.1
		CHS	Fry	2	44	55	49.5	N/A	N/A	N/A
	Spill	CHS	Parr	11	87	125	100.1	7.4	17.6	10.3
		CHS	Smolt	55	86	247	149.4	5.0	161.4	45.1
	December 1-15, 2023									
Site	Route	te Species	Life stage	Collected	Length (mm)*			Weight (g)*		
	One Route Speci	Ороспос			Min	Max	Mean	Min	Max	Mean
	PH 1	CHS	Fry	0	N/A	N/A	N/A	N/A	N/A	N/A
		CHS	Parr	2	84	102	93.0	5.6	11.3	8.5
		CHS	Smolt	3	186	200	195.0	70.9	103.2	89.4
	PH 2	CHS	Fry	0	N/A	N/A	N/A	N/A	N/A	N/A
Lookout Point Dam		CHS	Parr	6	86	105	99.3	6.5	13.2	10.8
		CHS	Smolt	11	100	210	167.5	10.2	97.8	60.7
		CHS	Fry	0	N/A	N/A	N/A	N/A	N/A	N/A
	Spill	CHS	Parr	9	87	108	97.8	7.4	11.6	9.4
		CHS	Smolt	27	86	227	144.7	5.0	134.9	42.6

^{*}Some fry are too small to accurately weigh and are omitted from the above tables.
**Season totals include sampling completed on the RST project in 2023.

A total of 16,018 juvenile hatchery Chinook (parr) were adipose clipped and released in the spillway this reporting period.

8,007 fish were released on 12/6/2023 in small groups directly into spillway flow. A total of 18 fish were recaptured in the traps for an efficiency of 0.22%. Trap specific efficiencies are as follows: 17 recaptured at the PH 1 RST for an efficiency of 0.21%, 0 recaptured at PH 2 for an efficiency of 0%, and 1 recaptured at the Spill RST for an efficiency of 0.12%.

8,011 fish were released on 12/13/2023 in small groups directly into spillway flow. A total of 147 fish were recaptured in the traps for an efficiency of 1.8%. Trap specific efficiencies are as follows: 0 recaptured at the PH 1 RST for an efficiency of 0.0%, 2 recaptured at PH 2 for an efficiency of 0.02%, and 146 recaptured at the Spill RST for an efficiency of 1.8%.

Lookout Dam Spillway	Release #	Recapture #	Capture Efficiency
12/6/2023	8007	18	0.22% (18/8007)
12/13/2023	8011	147	1.8% (147/8011)

24-Hour Post Collection Holding Trial

29 Spring Chinook were captured during the current reporting period and held for 24 hours. 6 fish were held from the PWR RST and 23 fish were held from the Spill RST. 6 hold fish died from the PWR RSTs (100.0%). 14 of the fish from Spill RST died during holding (60.9%).

Injuries and Copepod Infection

There were 36 Chinook captured in the Spill Channel RST. Partial descaling <20% was observed on 1 of 16 Chinook collected at the Spill RST (44.4%), and descaling >20% was observed on 20 of the Chinook collected (55.6%). 33 displayed body injuries (91.7%) and 3 had eye injuries (8.3%). 12 of the Spill RST Chinook had copepods present in the branchial cavity (33.3%) and 1 had copepods present on fins (2.8%). 26 of the fish captured in the Spill RST displayed Gas Bubble Disease (7 at level 1, 1 at level 2, 5 at level 3 and 13 at level 4) (72.2%).

There were 22 Chinook captured in the Powerhouse channel RSTs. Partial descaling <20% was observed on 11 of the 22 Chinook collected at the PWR RSTs (50.0%). Descaling >20% was observed on 11 of the Chinook collected (50.0%). 20 PWR RST fish had bodily injury (90.9%) and 2 had eye injuries (9.1%). 9 of the fish had copepods present in the branchial cavity (40.9%) and 2 had copepods present on fins (9.1%). 17 fish displayed Gas Bubble Disease (4 at Level 1, 7 at Level 2, 3 at Level 3 and 3 at Level 4) (77.3%).

There were 13 chinook mortalities collected in the Spill RST (36.1%) and 16 in the PWR RSTs (72.7%). Injuries are displayed in Table 34. To date injury data can be found in Appendix A.

Table 34. Number of Descaled, Bodily/Eye Injured, Copepod Infected and Dead Chinook Salmon for Sampling Period (Lookout Point Dam Tailrace).

Site	Route	# CHS Collected	# DSC* <20%	# DSC* >20%	# with Body Injuries	# with Eye Injuries	# with COP* In B.C.	# with COP* on Fins	Mortalities
Lookout Point Dam Tailrace	Spill	36	16	20	33	3	12	1	13
	PWR	22	11	11	20	2	9	2	16

^{*}DSC=Descaled, COP=Copepods, B.C.=Branchial Cavity

Collected DNA and Scale Samples

DNA was collected from 58 Spring Chinook for the reporting period. Scales were collected from 58 Spring Chinook.

PIT Tags

No Spring Chinook were PIT tagged during this reporting period. The first 60 target fish per week are prioritized for the 24-Hour Post Collection Holding Study. These fish are not tagged to not bias the results of the holding study. More information regarding PIT tagged fish can be found in Appendix D.

VIE Marking

No VIE marked Spring Chinook have been detected at this site to date.

Non-Target Species

222 non-target species were captured during the reporting period; the data is summarized below in Table 35. Of the 129 clipped Chinook captured, 23 were PIT tagged fish from bulk marked releases above the dam.

Table 35. Summary of Non-target Species (Lookout Point Dam Tailrace).

Species	PWR Capture	PWR Mortality	Spill Capture	Spill Mortality	Season Total*	Season Total Mortality*
Bass Unknown	1	1	0	0	26015	24105
Bluegill	9	3	7	0	103	20
Brown Bullhead	0	0	1	0	5	1
Chinook (clipped)	83	53	46	12	159	71
Crappie	16	2	4	0	170718	118238
Largemouth Bass	0	0	0	0	23	23
Mountain Whitefish	0	0	0	0	1	0
Largescale Sucker	12	4	9	1	34	9
Northern Pikeminnow	5	0	2	0	66	8
O. mykiss	1	1	1	0	20	2
O. mykiss (clipped)	0	0	0	0	5	1
Pumpkinseed	0	0	0	0	1	0
Redside Shiner	0	0	1	0	2	0
Sculpin	0	0	6	1	183	13
Smallmouth Bass	7	5	3	1	614	474
Spotted Bass	0	0	0	0	2	0
Unknown	0	0	0	0	7	0
Walleye	5	3	3	3	106	46
Totals	139	72	83	18	198064	143011

^{*}Season totals include sampling completed on the RST project in 2023.

Stream Statistics

Basic stream statistics at Lookout Dam Tailrace site were calculated from data downloaded from the U.S. Geological Survey stream gauge number 14149010. Total dissolved gas saturation or dissolved oxygen concentration measurements are not available at this stream gauge site, or any nearby stream gauges. Gauge height (feet) is the only metric provided at this gauge. During the reporting period, daily maximum values for instantaneous gauge height ranged from 691.5 feet to 693.3 feet (mean: 692.3 feet). Figure 47shows instantaneous gauge height.

Stream temperatures were recorded every 2 hours using temperature probes at the PWR and Spill Lookout Dam RST's during this reporting period. Temperature probes operated normally, and the data is shown below in (Figure 48 and Figure 49).

Flows through the Powerhouse and Spill during the reporting period averaged 0 to 2,934.8 cubic feet per second (cfs) (Figure 50). Catch per unit of effort (CPUE) data are summarized in Table 36. Discharge and capture data for the duration of monitoring efforts at this location are provided in Appendix B.

Table 36. Summary of Chinook CPUE at Lookout Point Dam Tailrace.

	Chinook						
Description	PH 1	PH 2	Spill				
Catch	5	17	36				
Effort (hrs)	357.8	357.9	353.9				
CPUE (fish/hr)	0.014	0.047	0.102				

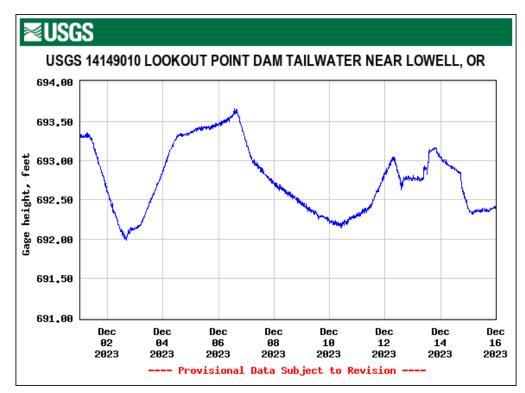


Figure 47. Gauge Height (feet); below Lookout Dam.

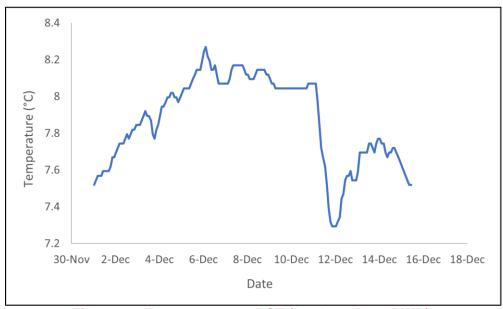


Figure 48. Temperature at RST (Lookout Dam PWR).

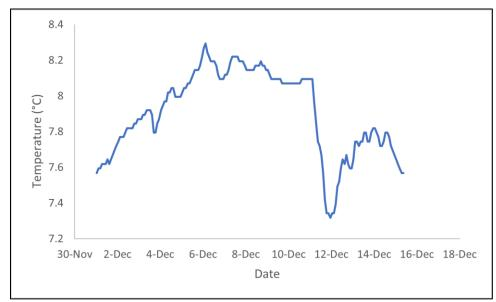


Figure 49. Temperature at RST (Lookout Dam Spill).

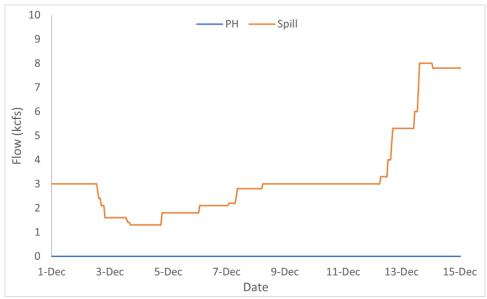


Figure 50. Hourly Flows PWR vs. Spill (Lookout Dam Tailrace).

Middle Fork Willamette River-Hills Creek Head of Reservoir

The Hills Creek Head of Reservoir RST was installed and began sampling on May 9th, 2023. Sampling concluded at this site on June 30, 2023 and the RST was removed.

Target Species

A total of 93 Spring Chinook were captured during sampling in 2023. Figure 51 shows length frequency data of captured Chinook for sampling in 2023. Table 37 provides life stage, length, and weight data for all Chinook Salmon that have been caught at the Middle Fork Willamette River- Hills Creek Head of Reservoir site to-date and for the reporting period.

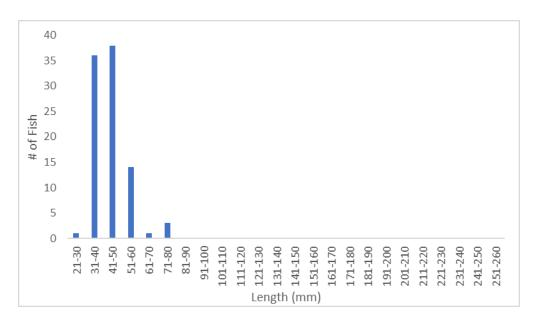


Figure 51. Length Frequency of Juvenile Chinook Sampled Season To-Date (Hills Creek Head of Reservoir).

Table 37. Descriptive Statistics of Target Species Captured at Hills Creek Head of Reservoir Season To-Date.

	To-Date (Since May 09, 2023)												
Site	Route	Route	Route	Species	Life	Collected	Le	ength (n	nm) [.]	Weight (g) ⁻			
			stage		Min	Max	Mean	Min	Max	Mean			
Hills Creek		CHS	Fry	60	30	50	38.9	N/A	N/A	N/A			
Head of Reservoir	5 ft	CHS	Parr	33	38	76	52.6	1.0	6.0	2.1			
1100011011		CHS	Smolt	0	N/A	N/A	N/A	N/A	N/A	N/A			

^{*}Most fry are too small to collect accurate weights and thus some metrics are not available for them.

Trapping Efficiency

On May 18th, 519 adipose clipped and PIT Tagged fish were released for a trapping efficiency trial at the Hills Creek Head of Reservoir site. 44 fish were recaptured in the RST for a trapping efficiency of 8.5%

Hills Creek Head of Reservoir	Release #	Recapture #	Capture Efficiency
5ft Trap	519	44	8.5% (44/519)

On June 19th, 760 adipose clipped and PIT Tagged fish were released for a trapping efficiency trial at the Hills Creek Head of Reservoir site. 6 fish were recaptured in the RST for a trapping efficiency of 0.79%.

Hills Creek Head of Reservoir	Release #	Recapture #	Capture Efficiency
5ft Trap	760	6	0.8% (6/760)

PIT Tags and VIE Marking

A total of 3 fish were PIT tagged and 71 fish were VIE marked at the Hills Creek Head of Reservoir-Middle Fork Willamette site in 2023. No tagged or VIE marked fish were redetected downstream. Table 38 provides a summary of VIE marked fish at the Hills Creek Head of Reservoir- Middle Fork Willamette River site.

Table 38. Summary of VIE marked Chinook at the Hills Creek Head of Reservoir- Middle Fork Willamette site in 2023.

Date Tagged	Species	Tag Location	VIE Color	# Tagged	# Recaptured to Date
5/1/2023-5/30/2023	Chinook	Left Dorsal	Orange	19	0
5/1/2023-5/30/2023	Chinook	Right Dorsal	Orange	11	0
6/1/2023-6/30/2023	Chinook	Left Dorsal	Pink	37	0
6/1/2023-6/30/2023	Chinook	Right Dorsal	Pink	4	0

Non-Target Species

A total of 232 non-target species fish were captured during sampling in 2023; the data is summarized below in Table 39.

Table 39. Summary of Non-target Species (Hills Creek Head of Reservoir).

Species	Season Total	Season Total Mortality
Dace	87	1
Cutthroat Trout	2	0
O. mykiss	26	0
Bull Trout	1	0
Brook Lamprey	18	2
Sculpin	20	1
Largescale Sucker	64	1
Mountain Whitefish	2	0
Redside Shiner	12	0
Totals	232	5

Middle Fork Willamette - Hills Creek Dam

The RSTs in the Hills Creek Dam Tailrace began sampling under contract W9127N19D0009 on September 15, 2023. Sampling at Hills Creek Dam Tailrace prior to September 15, 2023 was conducted by EAS for the USACE under contract W9127N19D0007. This report reflects research conducted starting September 15th, 2023 but will include season totals from January 1st, 2023 onward.

Target Species

The reporting period began December 1st and ended on December 15th. There were a total of 153 Chinook salmon captured during the 15-day sampling period (Figure 52). Sampling duration was 100% of the reporting period for the RSTs. Table 40 provides life stage, length, and weight data for all Chinook salmon that have been caught at the Hills Creek Dam site to-date and Figure 53 shows length frequency data to-date.

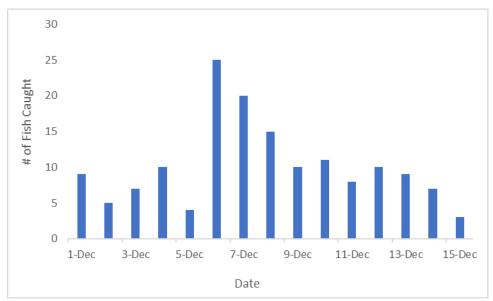
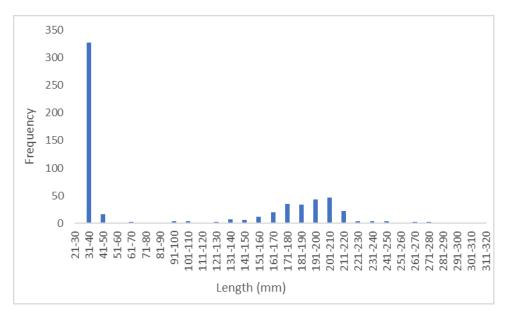


Figure 52. Chinook Captured Per Day 12/01/2023 to 12/15/2023 (Hills Creek Dam Tailrace).



*Figure does not include fish without heads or fish used for trapping efficiency

Figure 53. Length Frequency of Juvenile Chinook Sampled in 2023 (Hills Creek Dam).

Table 40. Descriptive Statistics of Target Species Captured at Hills Creek Dam Season To-Date and for the Reporting Period.

	To-Date and for the Reporting Period.												
	To-Date (Since Jan. 1, 2023)												
Site	Route	Species	Life	Collected		Length (m	nm)*	Weight (g) [*]					
Site	Route	Species	stage	stage	Collected	Min	Max	Mean	Min	Max	Mean		
		CHS	Fry	126	31	55	35.6	N/A	N/A	N/A			
Hills Creek	RO	CHS	Parr	5	61	105	86.2	2.5	12.3	7.1			
		CHS	Smolt	96	109	298	196.5	10.7	317.0	91.3			
		CHS	Fry	220	31	48	36.1	N/A	N/A	N/A			
Hills Creek	PWR	CHS	Parr	2	69	105	87.0	4.7	11.9	8.3			
		CHS	Smolt	164	96	314	186.4	7.1	290.2	80.8			
				D	ecember	1-15, 2023	3						
Site	Route	Species	Life	Collected		Length (m	nm)*		Weight (g	eight (g) [*]			
Site	Route	Species	stage	Collected	Min	Max	Mean	Min	Max	Mean			
		CHS	Fry	0	N/A	N/A	N/A	N/A	N/A	N/A			
Hills Creek	RO	CHS	Parr	3	91	105	97.3	7.3	12.3	9.4			
		CHS	Smolt	64	109	298	192.9	11.9	317.0	87.4			
		CHS	Fry	0	N/A	N/A	N/A	N/A	N/A	N/A			
Hills Creek	PWR	CHS	Parr	1	105	105	105.0	11.9	11.9	11.9			
		CHS	Smolt	85	100	233	195.6	10.3	149.3	90.6			

*Fish that were missing heads are not included in length and weight calculations.

Trapping Efficiency

A total of 500 juvenile Chinook were adipose clipped, left vent clipped and upper caudal clipped and released on 11/15/23 below Hills Creek PWR to evaluate the efficiency of the screw trap. A total of 47 fish were recaptured in the traps for an efficiency of 9.4%. 46 fish were recaptured at the 8 ft PWR trap for a trapping efficiency of 9.2% and 1 were captured in the RO trap for an efficiency of 0.2%.

Hills Creek Dam	Release #	Recapture #	Capture Efficiency
PWR Trap	500	46	9.2% (46/500)
RO Trap	500 (PWR Release)	1	0.2% (1/500)

A total of 503 juvenile Chinook were adipose clipped, right vent clipped and upper caudal clipped and released on 11/21/23 below Hills Creek RO to evaluate the efficiency of the screw trap. A total of 3 fish were recaptured in the traps for an efficiency of 0.6%. 0 fish were recaptured at the 8 ft PWR trap for a trapping efficiency of 0.0% and 3 were captured in the RO trap for an efficiency of 0.6%.

Hills Creek Dam	Release #	Recapture #	Capture Efficiency	
PWR Trap	N/A	N/A	0.0% (0/0)	
RO Trap	503 (RO Release)	3	0.6% (3/503)	

A total of 504 juvenile Chinook were adipose clipped, right vent clipped and upper caudal clipped and released on 11/29/23 below Hills Creek RO to evaluate the efficiency of the screw trap. A total of 2 fish were recaptured in the traps for an efficiency of 0.4%. 0 fish were recaptured at the 8 ft PWR trap for a trapping efficiency of 0.0% and 2 were captured in the RO trap for an efficiency of 0.4%.

Hills Creek Dam	Release #	Recapture #	Capture Efficiency	
PWR Trap	N/A	N/A	0.0% (0/0)	
RO Trap	504 (RO Release)	2	0.4% (2/504)	

24-Hour Post Collection Holding Trial

72 Chinook captured in the RSTs were held during this reporting period. 31 fish were held from the PWR RST and 41 fish was held from the RO RST. 19 hold fish died from the PWR RST (61.3%). 18 of the fish from RO RST died during holding (43.9%).

Injuries and Copepod Infection

There were 67 Chinook captured in the RO RST. Partial descaling <20% was observed on 31 of 67 Chinook collected at the RO RST (46.3%), and descaling >20% was observed on 36 Chinook collected (53.7%). 65 displayed body injuries (97.0%) and 9 had eye injuries (13.4%). 58 of the RO RST Chinook had copepods present in the branchial cavity (86.6%) and 14 had copepods present on fins (20.9%). There were 26 mortalities (38.8%). 6 of the fish captured in the RO RST displayed Gas Bubble Disease (5 at Level 1, 1 at Level 2) (9.0%).

There were 86 Chinook captured in the Powerhouse channel RST. Partial descaling <20% was observed on 39 of the 86 Chinook collected at the PWR RSTs (45.3%). Descaling >20% was observed on 47 of the Chinook collected (54.7%). 86 PWR RST fish had bodily injury (100.0%) and 10 had eye injuries (11.6%). 82 of the fish had copepods present in the branchial cavity (95.3%) and 20 had copepods present on fins (23.3%). 6 fish displayed Gas Bubble Disease (5 at Level 1 and 1 at Level 3) (7.0%). There were 58 chinook mortalities collected in the PWR RST (67.4%).

Injuries are displayed in Table 41. To date injury data can be found in Appendix A.

Table 41. Number of Descaled, Bodily/Eye Injured, Copepod Infected and Dead Chinook Salmon for Sampling Period. (Hills Creek Dam).

		1						,	1
Site	Route	# CHS Collected	# DSC* <20%	# DSC* >20%	# with Body Injuries	# with Eye Injuries	# with COP* In B.C.	# with COP* on Fins	Mortalities
Hills Creek	RO	67	31	36	65	9	58	14	26
Hills Creek	PWR	86	39	47	86	10	82	20	58

^{*}DSC=Descaled, COP=Copepods, B.C.=Branchial Cavity

Collected DNA and Scale Samples

For the reporting period, DNA was collected from 153 Spring Chinook. Scales were collected from 151 Spring Chinook. The other targets captured did not meet length criteria for DNA sampling or were too damaged.

PIT Tags

0 Spring Chinook were PIT tagged during this reporting period. The first 60 target fish per week are prioritized for the 24-Hour Post Collection Holding Study. These fish are not tagged to not bias the results of the holding study. More information regarding PIT tagged fish can be found in Appendix D.

VIE Marking

VIE tag color and locations are changed every month to distinctly mark groups of fish by capture date. The first 60 target fish per week are prioritized for the 24-Hour Post Collection Holding Study. These fish are not tagged to not bias the results of the holding study. 39 Chinook have been VIE marked with fluorescent elastomer. More information regarding VIE marked fish can be found in Appendix D.

Fish still showing an egg sac are not VIE marked.

Date Tagged Tag Location		VIE Color	# Tagged	# Recaptured to Date	
3/16/2023-3/31/2023	Head	Red	39	0	

Non-Target Species

1319 non-target fish were captured at Hills Creek during the reporting period; the data is summarized below in Table 42. Of the 867 clipped Chinook captured, 96 were PIT tagged fish from bulk marked releases and 771 were adipose clipped fish that are likely from releases in Hills Creek Reservoir.

Table 42. Summary of Non-target Species (Hills Creek Dam).

Species	RO Capture	RO Mortality	PWR Capture	PWR Mortality	Season Total*	Season Total Mortality*
Bass Unknown	5	5	0	0	25	17
Bluegill	19	10	10	9	279	138
Brook Lamprey	0	0	0	0	2	0
Brown Bullhead	0	0	0	0	8	1
Chinook (clipped)	341	168	526	281	1491	793
Crappie	36	29	14	13	1547	1157
Cutthroat	0	0	0	0	3	0
Dace	0	0	33	7	70	9
Largemouth Bass	1	0	0	0	9	23
Largescale Sucker	108	30	182	69	341	107
Northern Pikeminnow	0	0	0	0	1	0
O. mykiss	3	0	7	2	93	23
O. mykiss (clipped)	1	1	2	0	22	46
Pumpkinseed	0	0	0	0	2	2
Redside Shiner	0	0	0	0	7	1
Sculpin	4	0	8	0	280	1
Smallmouth Bass	9	9	3	2	29	24
Spotted Bass	4	0	1	1	115	55
Unknown	0	0	2	2	3	3
Walleye	0	0	0	0	1	1
Totals	531	252	788	386	4328	2401

^{*}Season totals include sampling completed on the RST project in 2023.

Stream Statistics

Basic stream statistics at the Hills Creek site were calculated from data downloaded from the U.S. Geological Survey stream gauge numbers 14145110 and 14145500. Gauge height (feet) is the only metric provided at this gauge. Total dissolved gas saturation data was received from gauge 14145500, 1.4 rkms downstream of the trap. During the reporting period, daily maximum values for instantaneous gauge height ranged from 1,224.0 feet to 1,227.0 feet (mean: 1,225.5 feet). Figure 54 shows instantaneous gauge height.

Total dissolved gas saturation ranged from 97 to 120% (mean: 103.2%) during the reporting period. Figure 55 shows total dissolved gas saturation.

Stream temperatures were recorded every two hours using temperature probes at the Hills Creek Dam RST's during this reporting period (Figure 56 and 57).

Flows through the PWR and RO during the reporting period averaged 574.7 and 938.9 cfs respectively (Figure 58). Catch per unit of effort (CPUE) data are summarized in Table 43. Discharge and capture data for the duration of monitoring efforts at this location are provided in Appendix B.

Table 43. Summary of Chinook CPUE, Hills Creek Dam.

	Chi	nook
Description	RO (5ft)	PWR (8ft)
Catch	86	67
Effort (hrs)	362.5	362.7
CPUE (fish/hr)	0.237	0.185

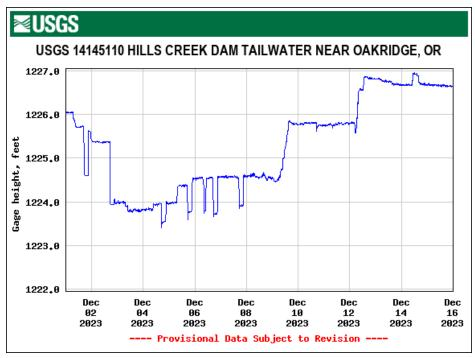


Figure 54. Gauge Height (feet); below Hills Creek Dam PWR - Middle Fork Willamette River.

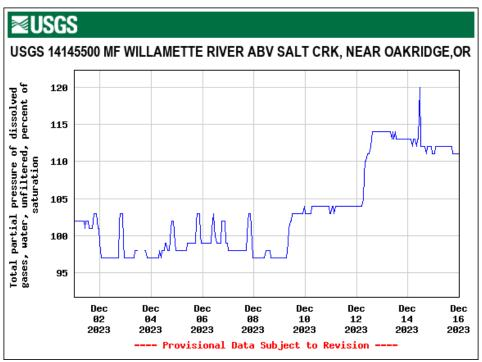


Figure 55. Total Dissolved Gas Saturation (%); below Hills Creek Dam – Middle Fork Willamette River.

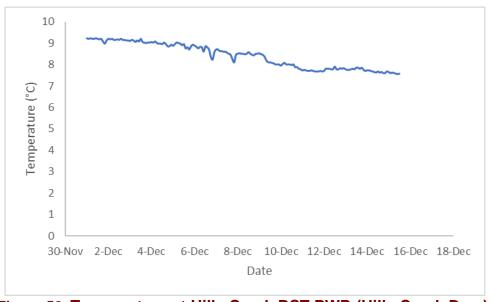


Figure 56. Temperature at Hills Creek RST PWR (Hills Creek Dam).

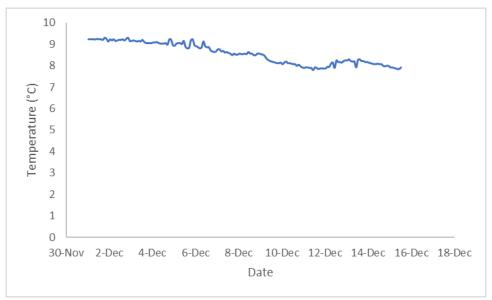


Figure 57. Temperature at Hills Creek RO RST (Hills Creek Dam).

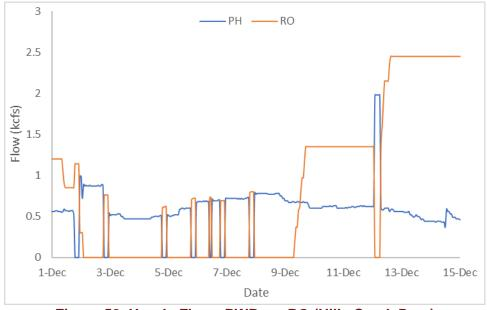


Figure 58. Hourly Flows PWR vs. RO (Hills Creek Dam).

Issues Encountered

High flow events due to atmospheric rivers and flood risk management caused the Big Cliff Dam and Fall Creek Dam traps to be raised for safety this reporting period.

Upcoming USACE Support Services

None at this time.

Appendix A

Chinook (CHS) To-Date

						CI	nın	ook	(CH	19)	10-	Da	ιτe										
								Chinoo	k Injur	ies t	o-date												
Site/Trap/Life Stage	Total Fish	MUNK	DS<2	BLO	ЕУВ	FUN	BKD	COP	DS>2	PRD	FID	НВО	ВО	НО	BVT	НВР	BRU	TEA	OPD	Z	FVB	POP	GBD
Big Cliff Dam																							86
8 ft	1941		1186	16	136	20	16	1463	442	7	1106	6	17	5	67	12	143	79	247	112	124	26	86
Adult	1		1								1						1	1	1		1		
Parr	40		14	1	4	2		20	5		14					2			1	1		1	
Smolt	1769		1166	15	130	18	15	1443	436	7	1088	6	17	3	66	10	139	75	244	108	123	22	84
Unknown	2													2								1	
Fry	129		5		2		1		1		3				1		3	3	1	3		2	2
Breitenbush River	377		304					66			181						11	10					
5 ft	377		304	1	1	9		66	9	3	181				1		11	10		2	4		
Parr	220		171	1		7		39	6	2	97						7	8			1	1	
Smolt	147		133		1	2		27	3	1	81				1		4	2		2	3		
Fry	10										3												
Detroit HOR	10141		710		15			51		16	461				33		67	52	46	38		19	
5 ft	10141	1	710	10	15	9		51	47	16	461	2		1	33		67	52	46	38		19	
Parr	811		494	9	4	8		30	34	4	309	2			15		8	22	7	12	5	10	
Smolt	210		189	1		1		21	5	3	102				1		4	3	1	1			
Fry	9120	1	27		11				8	9	50			1	17		55	27	38	25	43	9	
Green Peter HOR	25		3						1	1	4						1	1		1			
5 ft	25		3						1	1	4						1	1		1			
Smolt	4		3						1	1	3						1	1		4			
Fry	21		FC		45	2		7	20		1								1.0	1	4.1		22
Green Peter Tail.	107	3	56	2	15				28		70				8		9	5	14	15	11		33
8 ft	107	3	56	2	15	2		7 5	28		70				8	1	9	5 3	14	15	11	2	33
Parr	84	3	45	1	9	2			21		54				4		О	3	11	10	11		26
Smot	8 15		6 5	1	1 5			1	2 5		6 10				4		3	2	1 2	1			3
Fry Foster Dam HOR	744		112	1	3			3	5 5	1	82		1	1	3		5 5	12	4	16	1	6	4
5 ft	744		112		3			3	5	1	82		1		3		5	12	4	16	1		
Parr	73		50		3			3	3		22				1		<u> </u>	12	1	10		0	
Smolt	74		59					3		1	40				-		1		1	3			
Fry	597		3		3				5	-	20		1	1	2		4	12	3	13	1	6	
Cougar Dam	8560	12	5664	73	858	554	12	7139	1720	19	6085	4	10	2	251	225	466	387	1139	340	983	85	2011
RO	7017	1	4886	60	813		12	6357	1561		5571	3			203	206	421	335	1067	309	899	76	2003
Parr	460	Ī	293	5	68	23	1	273	101	4	309				14	11	20	23	30	27	15	9	71
Smolt	6517	1	4592		742	520		6084	1459	13	5259	3	3		189	195	400	312	1036	280	883		1932
Fry	40		1		3				1		3						1		1	2	1		
PH	1543	11	778	13	45	11		782	159	2	514	1	7	2	48	19	45	52	72	31	84	9	8
Parr	406	1	238	4	14	6		148	42	2	125		1		13	5	8	17	18	10	13	2	1
Smolt	746		536	9	25	5		633	110		383	1	6		34	14	34	28	50	18	71	4	7
Unknown	2													2									
Fry	389	10	4		6			1	7		6				1		3	7	4	3		3	
Cougar Dam HOR	6611			7	19	9		45	62	25			1		10		53	65	67			32	
5 ft	6611	9	427	7	19	9		45	62	25	355	2	1		10		53	65	67	53	16	32	
Parr	1174		365	7	6	8		39	24	14	255				5		16	35	11	11	6	8	
Smolt	91		37		2			4	17	2	30				3		7	2	5	2		3	
Fry	5346	9	25		11	1		2	21	9	70	2	1		2		30	28	51	40	10	21	
8 ft	155		5	1				2	4		5	1					2	3		2		1	
Parr	10		3					1	2		3						1						
Smolt	5		1					1															
Fry	140		1	1					2		2	1					1	3		2		1	
Fall Creek Dam Tail.	151		43	1	5	1		63	51		87		1		13	1	11	6	13	11	17		9
8 ft	151		43	1	5	1		63	51		87		1		13	1	11	6	13	11	17		9
Parr	8		2		1						2				1			1	1	1			2
Smolt	89		38	1	3	1		63	51		82		1		12	1	10	5	11	8	17		7
Fry	54		3		1						3						1		1	2			

							Chir	nook Inj	uries t	o-da	te (Co	nt.)											
Site/Trap/Life Stage	Total Fish	MUNK	DS<2	BLO	EYB	FUN	ВКО	COP	~	PRD	FID	НВО	ВО	유	BVT	НВР	BRU	TEA	OPD	Z	FVB	POP	GBD
Lookout Dam Tail.																							61
PH 1	51		21	1	8	1	1	18	23		39				5	2	10	4	11	7	6		11
Parr	6		3		1				2		4					1	1		1				2
Smolt	44		18	1	7	1	1	18	21		35				5	1	9	4	10	7	6		9
Fry	1																						
PH 2	46		25	1	8		1	9	17		35				3		2	3	6	7	8		12
Parr	15		11		4				4		12				1		1	1	2	4	2		5
Smolt	27		14	1	4		1	9	12		23				2		1		4	2	5		7
Fry	4								1									2		1	1		
Spill	106		52	1	10	1	3	29	46		77	2			2		3	3	14	10	18	5	38
Parr	17		6		1				9		12	1			1			1		1	1		6
Smolt	87		45	1	8	1	3	29	37		64	1			1		3	2	14	9	17	5	32
Fry	2		1		1						1												
Hills Creek Dam	753		191		59			360	208		319		19		112	18	73	26	96	62	92	14	45
RO	311	2	87	3	24	1		160	91	1	130		9		45	8	29	7	44	30	31	4	17
Parr	11		6					1			3						1						
Smolt	174	1	79	3	23	1		159	91	1	125		9		45	8	25	7	42	27	30	2	17
Fry	126	1	2		1						2						3		2	3	1	2	
PH	442		104	5	35	7		200	117		189	3	10	3	67	10	44	19	52	32	61	10	28
Parr	9		6					3	1		2					1				1	1		
Smolt	213		93	5	31	7		197	116		182	3	10	3	62	9	38	14	48	29	60	7	28
Fry	220		5		4						5				5		6	5	4	2		3	
Hills Creek HOR	93																						
5 ft	93		6							1	2												
Parr	33		4							1	2												
Fry	60		2																				

Chinook (CHS) During Reporting Period

		-			· -	· -			142.0				4= 00								
		CI	nino	ok Inji	uries Dui	ing Repo	rting I	Perio	od 12-0	1-20	023 to	0 12-	15-20	23							
	YUO	DS<2			z a	ا ہے ا	DS>2			0			⊢	ایه	_	4	OPD	_		اي	Q
Site/Trap/Life Stage	Total Fish ∑	Sa	BLO	EYB	FUN	SOP		PRD	E E	HBO	8	오	BVT	HB	BRU	TEA	<u> </u>	Z I	FVB	POP	GBD
Big Cliff Dam																					
8 ft	14	7		1	1	12	7		13				1		2	1	8	2		1	
Smolt	14	7		1	1	12	7		13				1		2	1	8	2		1	
Cougar Dam																					68
PH 1	131	106	1	4	3	92	10		83	1			3	11	1	4	7	1	5	4	
Parr	35	29	1	2	2	10	3		13				1	1		1	1		1	2	
Smolt	96	77		2	1	82	7		70	1			2	10	1	3	6	1	4	2	
PH 2	22	18	2	2		9	4		18		1			1	2	2		3	4	1	1
Parr	10	9				1	1		7					1					1		
Smolt	12	9	2	2		8	3		11		1				2	2		3	3	1	1
RO	146	101	10	25	25	111	42		138				4	5	9	8	18	16	27	5	67
Fry	1								1												
Parr	30	24		5	8	11	6		28					1	1		2	1	4	2	13
Smolt	115	77	10	20	17	100	36		109				4	4	8	8	16	15	23	3	54
Lookout Dam Tailrace																					43
PH 1	5	2				3	3		5						1		2		1		5
Parr	2	2							2												2
Smolt	3					3	3		3						1		2		1		3
PH 2	17	9	1	2		6	8		15				2				4	2	5		12
Parr	6	5					1		5				1				1	1	2		5
Smolt	11	4	1	2		6	7		10				1				3	1	3		7
Spill	36	16	1	3		12	20		33	2			1			1	3	3	3	2	26
Parr	9	4		1			5		9	1			1			1		1	1		6
Smolt	27	12	1	2		12	15		24	1							3	2	2	2	20
Hills Creek Dam																					12
PH	86	39	4	10	6	83	47		84	1	4		20	5	13	9	24	15	25	6	6
Parr	1	1				1			1												
Smolt	85	38	4	10	6	82	47		83	1	4		20	5	13	9	24	15	25	6	6
RO	67	31	1	9	1	60	36	1	62		1		9	1	14	3	18	11	14		6
Parr	3	3							2												
Smolt	64	28	1	9	1	60	36	1	60		1		9	1	14	3	18	11	14		6

Steelhead (O. mykiss) To Date

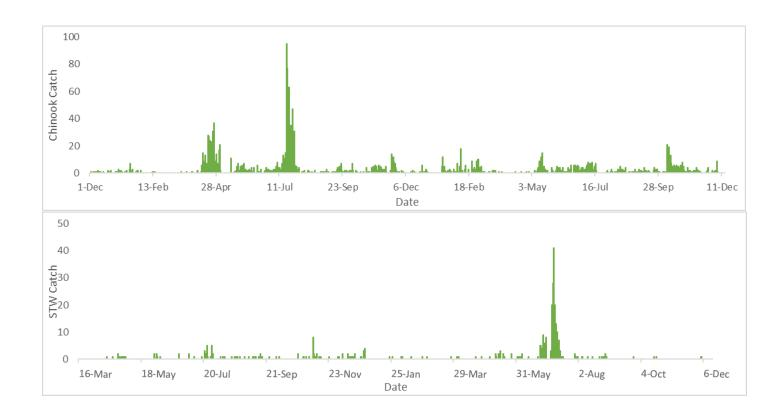
								_														
							0. m	/kiss	Injuri	ies t	o-date											
Site/Trap/Life Stage	Total Fish	MUNK	DS<2	BLO	EYB	FUN	BKD	3	DS>2	PRD	FID	HBO	요 으	BVT	НВР	BRU	TEA	OPD	Z	FVB	POP	GBD
Big Cliff Dam																						13
8 ft	357	1	59	4	7	4	6	52	22	1	76	1	1	6		15	7	18	16	12	3	13
Adult	1								1		1		1									
Parr	61	1	15	4	1	1	1	1			19					2	1	2	1	1		1
Smolt	65		39		6	3	5	51	21		51	1		6		10	5	15	15	11	3	11
Fry	230		5							1	5					3	1	1				1
Breitenbush River																						
5 ft	361	1	14					3	3		16			1		2	2	3	1	1		
Parr	37		8					2	2		10					2	2			1		
Smolt	8		6					1	1		5			1				2				
Fry	316	1									1							1	1			
Detroit HOR	589																					1
5 ft	589	2	13	1	5	1		1	5	2	17			1		6	3	4	6	2	2	1
Parr	34		8	1					1		8					1	1		1			
Smolt	4		3			1		1	1	1	3						1		1	1	1	
Fry	551	2	2		5				3	1	6			1		5	1	4	4	1	1	1
Green Peter HOR																						
5 ft	1																					
Fry	1																					
Green Peter Tailrace -	1 18										14											12
8 ft	18		8		3			4	8		14			1		4		5	3	1	5	12
Adult	1		1								1											1
Smolt	16		7		3			4	8		13			1		4		5	3	1	5	11
Fry	1																					
Foster Dam HOR	25		24								14											
5 ft	25		24							1	14								1			
Parr	2		2																			
Smolt	23		22							1	14								1			

Steelhead (O. mykiss) During Reporting Period

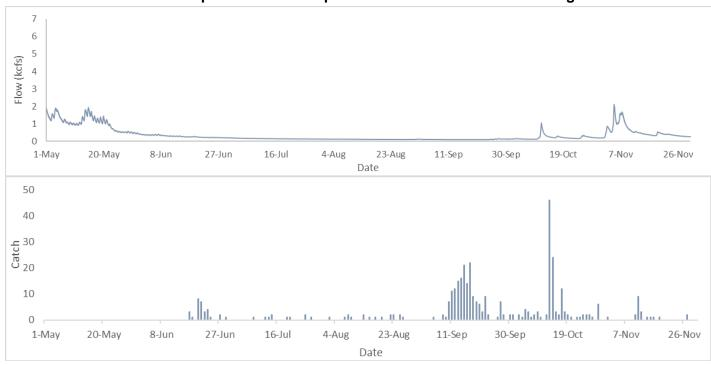
			0.	myl	kiss In	juries	Du	ring Rep	orting	g Per	iod 12-	01-2	2023	to 1	2-15-2	2023							
Site/Trap/Life Stage	Total Fish	MUNK	DS<2	BLO	EYB	FUN	BKD	COP	DS>2	PRD	FID	НВО	ВО	НО	BVT	НВР	BRU	TEA	OPD	ZII	FVB	POP	GBD
Big Cliff Dam																							
8 ft	2		2								1								1				
Parr	2		2								1								1				

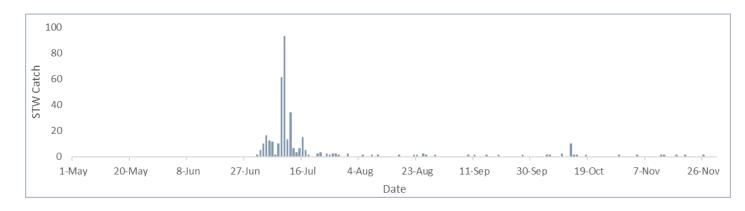
Appendix B
Big Cliff Dam Operational and Capture Data Since Start of Monitoring



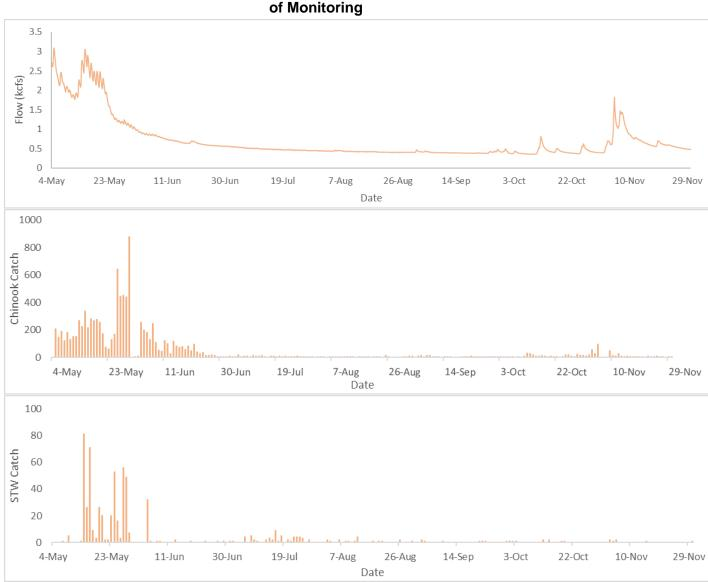


Breitenbush River Operational and Capture Data Since Start of Monitoring





Detroit Head of Reservoir-North Santiam River Operational and Capture Data Since Start of Monitoring

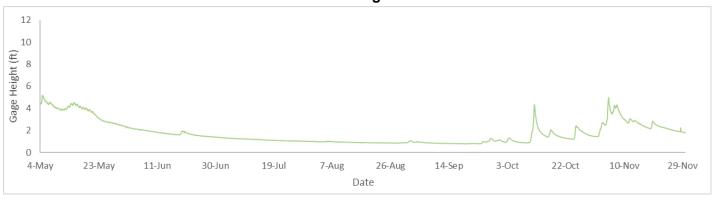


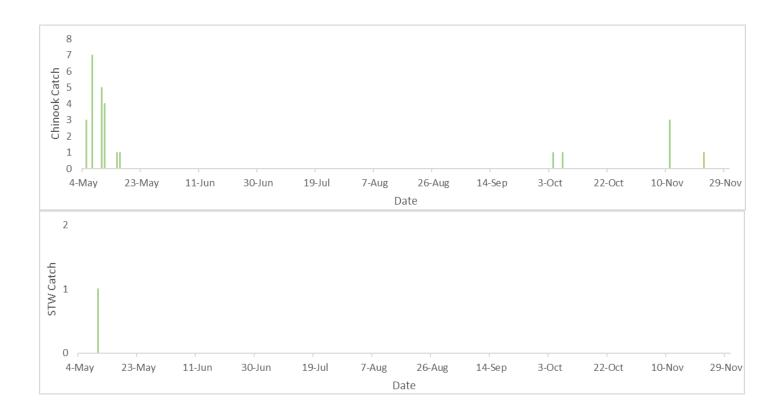
Green Peter Dam Operational and Green Peter Tailrace- Middle Santiam River Capture Data Since Start of Monitoring



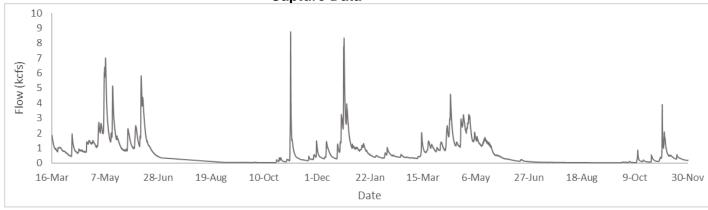


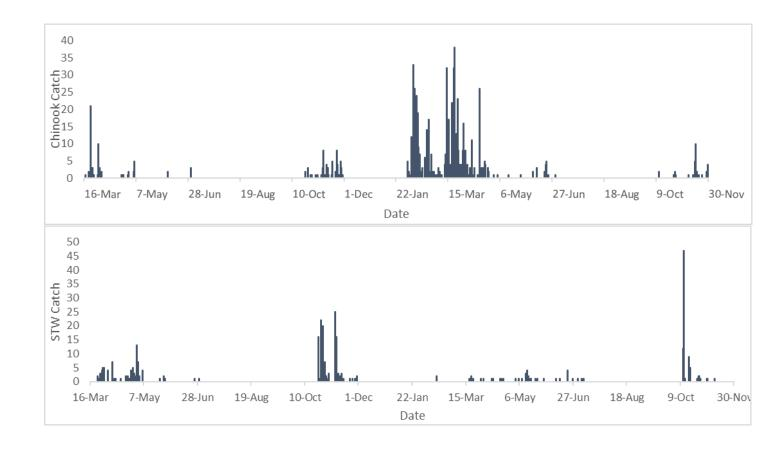
Green Peter Head of Reservoir-Middle Santiam River Operational and Capture Data Since Start of Monitoring

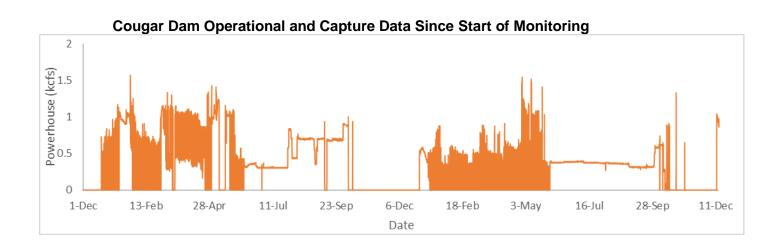


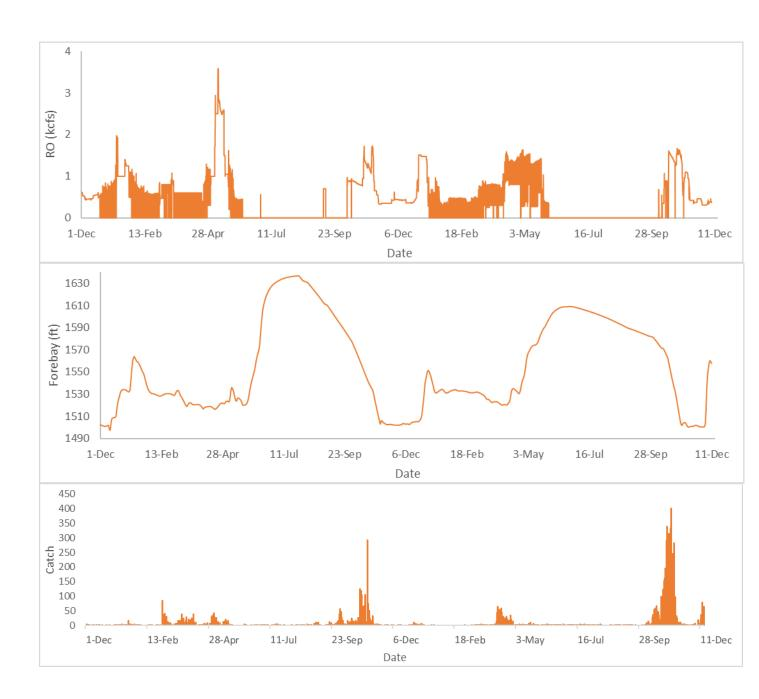


South Santiam River Above Foster Dam Discharge and Foster Dam Head of Reservoir Capture Data

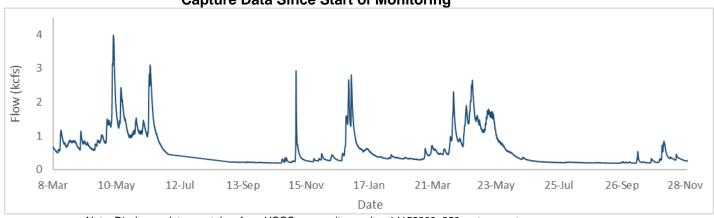


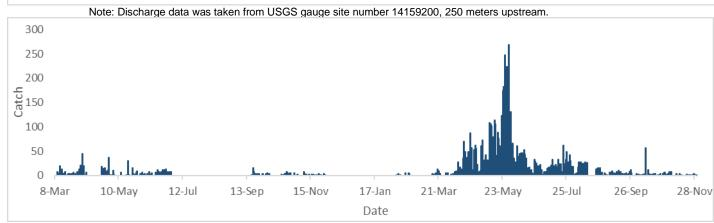


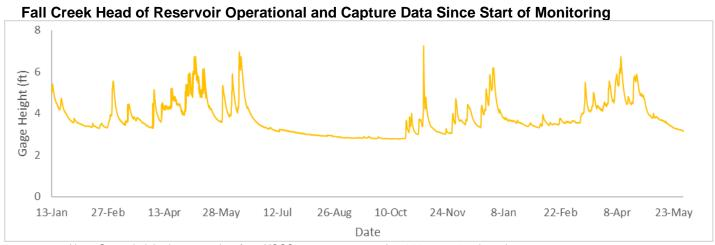




South Fork McKenzie above Cougar Dam Discharge and Cougar Dam Head of Reservoir Capture Data Since Start of Monitoring

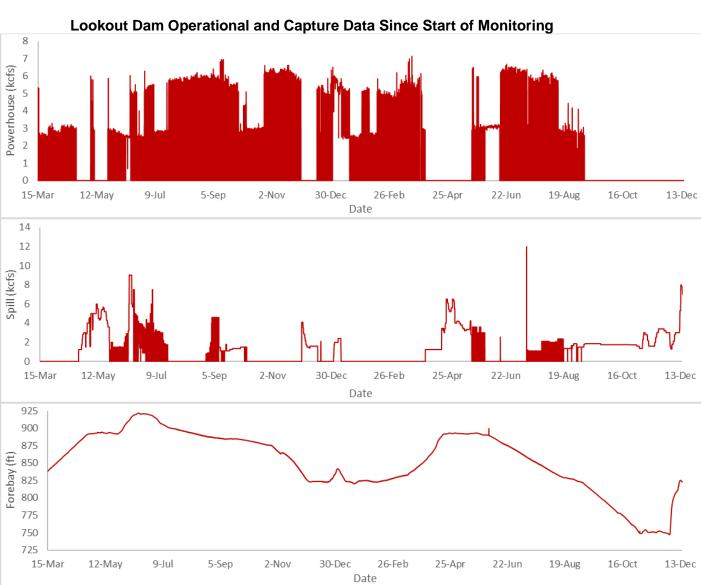


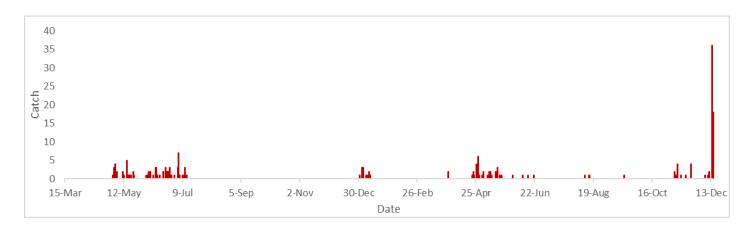


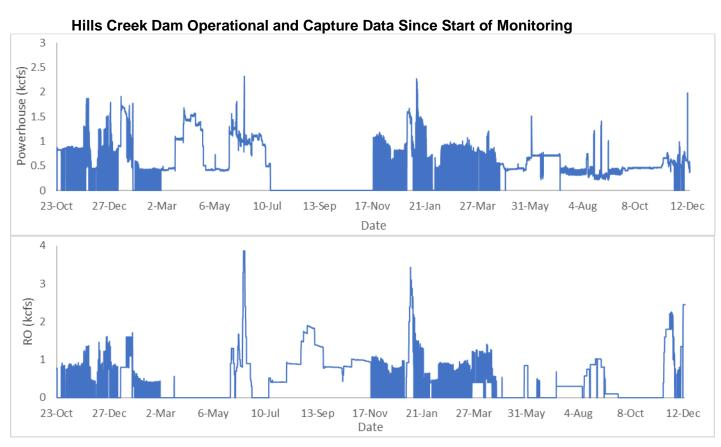


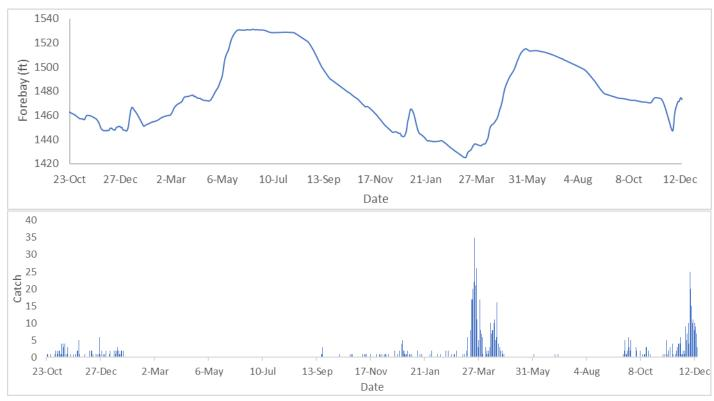
Note: Gauge height data was taken from USGS stream gauge number 14150290, 1.2 rkms downstream.



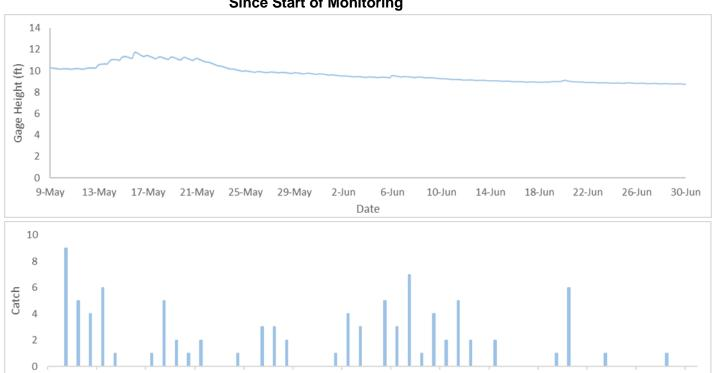








Hills Creek Head of Reservoir-Middle Fork Willamette River Operational and Capture Data Since Start of Monitoring



2-Jun

Date

6-Jun

10-Jun

14-Jun

18-Jun

22-Jun

26-Jun

30-Jun

29-May

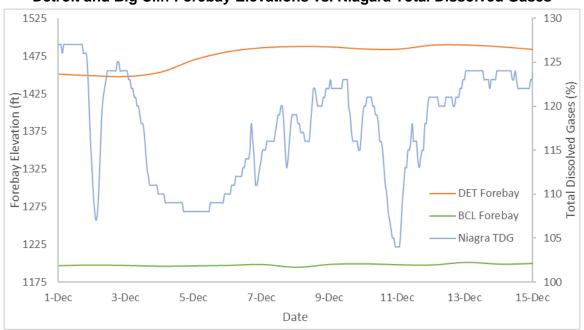
25-May

9-May

13-May

17-May 21-May

Detroit and Big Cliff Forebay Elevations vs. Niagara Total Dissolved Gases



Appendix C

	Date of	# of Fish	# of Fish	%
Release Location	Release	Released	Recaptured	Efficiency
Breitenbush River	6/21/2023	749	53	7.10%
Breitenbush River	7/6/2023	763	25	3.30%
Breitenbush River	8/2/2023	791	12	1.50%
Breitenbush River	9/20/2023	756	7	0.90%
Breitenbush River		789	/ 18	2.30%
	10/5/2023			
Breitenbush River	10/25/2023	750	51	6.80%
Breitenbush River	11/10/2023	750	152	20.3%
Breitenbush River	11/21/2023	900	55	6.1%
Big Cliff Dam Tailrace*	12/22/2021	997	39	3.90%
Big Cliff Dam Tailrace*	5/25/2022	995	21	2.10%
Big Cliff Dam Tailrace*	8/9/2022	1000	92	9.20%
Big Cliff Dam Tailrace*	9/30/2022	995	48	4.80%
Big Cliff Dam Tailrace*	10/13/2022	500	15	3.00%
Big Cliff Dam Tailrace*	10/24/2022	535	25	4.70%
Big Cliff Dam Tailrace*	11/2/2022	949	40	4.20%
Big Cliff Dam Tailrace*	11/16/2022	509	15	2.90%
Big Cliff Dam Tailrace*	12/14/2022	502	60	12.00%
Big Cliff Dam Tailrace*	12/19/2022	1010	92	9.10%
Big Cliff Dam Tailrace*	12/21/2022	1014	33	3.30%
Big Cliff Dam Tailrace*	12/27/2022	704	47	6.70%
Big Cliff Dam Tailrace*	12/29/2022	452	22	4.90%
Big Cliff Dam Tailrace*	1/25/2023	500	56	11.20%
Big Cliff Dam Tailrace*	2/17/2023	499	37	7.40%
Big Cliff Dam Tailrace*	3/7/2023	2,968	61	2.10%
Big Cliff Dam Tailrace*	3/10/2023	541	112	20.70%
Big Cliff Dam Tailrace*	4/28/2023	498	34	6.80%
Big Cliff Dam Tailrace*	5/23/2023	500	6	1.20%
Big Cliff Dam Tailrace*	6/21/2023	500	8	1.60%
Big Cliff Dam Tailrace*	7/5/2023	500	33	6.60%
Big Cliff Dam Tailrace*	8/3/2023	474	42	8.90%
Big Cliff Dam Tailrace*	9/19/2023	424	64	15.1
Big Cliff Dam Tailrace*	10/6/2023	500	56	11.20%
Big Cliff Dam Tailrace	10/25/2023	633	99	15.60%
Big Cliff Dam Tailrace	11/16/2023	527	0	0.0%
Big Cliff Dam Tailrace	11/21/2023	500	30	6.0%
Detroit Head of Reservoir- North Santiam River	6/6/2023	540	28	5.00%
Detroit Head of Reservoir- North Santiam River				
	6/20/2023	750 750	61 13	4.60%
Detroit Head of Reservoir- North Santiam River	7/6/2023			1.70%
Detroit Head of Reservoir- North Santiam River	8/2/2023	750	19	2.50%
Detroit Head of Reservoir- North Santiam River	9/6/20203	700	19	2.70%
Detroit Head of Reservoir- North Santiam River	10/5/2023	750	24	3.20%
Detroit Head of Reservoir- North Santiam River	10/25/2023	757	72	9.50%
Detroit Head of Reservoir- North Santiam River	11/10/2023	813	91	11.2%
Detroit Head of Reservoir- North Santiam River	11/21/2023	1,014	111	10.9%
Green Peter Head of Reservoir- Middle Santiam	6/7/2023	1,000 (dead fish)	0	0%
Green Peter Head of Reservoir- Middle Santiam	6/7/2023	750	1	0.10%
Green Peter Head of Reservoir- Middle Santiam	7/28/2023	750	0	0%
Green Peter Head of Reservoir- Middle Santiam	8/30/2023	749	0	0%
Green Peter Head of Reservoir- Middle Santiam	9/27/2023	741	0	0%
Green Peter Head of Reservoir- Middle Santiam	10/11/2023	750	0	0%
Green Peter Head of Reservoir- Middle Santiam	10/31/2023	750	0	0%
Green Peter Head of Reservoir- Middle Santiam	10/31/2023	1,000 (dead fish)	0	0%
Green Peter Head of Reservoir- Middle Santiam	11/15/2023	749	N/A	N/A
Green Peter Dam Tailrace- Spill*	3/29/2022	643	4	0.6%
Green Peter Dam Tailrace- Spill*	4/30/2022	518	9	1.7%
Green Peter Dam Tailrace- Spill (Dead Fish)*	5/11/2023	1,001	0	0%
Green Peter Dam Tailrace- Spill*	5/11/2023	999	9	0.9%
Green Peter Dam Tailrace- PWR*	5/25/2023	1,000	10	1.0%
Green Peter Dam Tailrace- PWR*	6/23/2023	1000	23	2.3%
Oleen Feler Dani Talliace-1 Wit	0/20/2020	1000	20	2.070

Green Peter Dam Tailrace- PWR*	8/16/2023	1,008	7	0.7%
Green Peter Dam Tailrace- PWR*	8/31/2023	1,000	8	0.8%
Green Peter Dam Tailrace- PWR*	10/4/2023	1,005	0	0%
Green Peter Dam Tailrace*	11/1/2023	1.000	22	2.2%
Green Peter Dam Tailrace*	11/14/2023	1,000	7	0.7%
Green Peter Dam Tailrace- Spill*	11/29/2023	1,000	28	2.8%
Green Peter Dam Tailrace- Spill (Dead Fish)*	11/29/2023	3,999	11	0.28%
Green Peter Dam Tailrace	12/8/2023	1,000	25	2.5%
			0	
Foster Dam Head of Reservoir*	9/29/2022	1,063		0%
Foster Dam Head of Reservoir*	10/25/2022	821	116	14.1%
Foster Dam Head of Reservoir*	11/1/2022	1006	263	26.1%
Foster Dam Head of Reservoir*	11/9/2022	1007	68	6.8%
Foster Dam Head of Reservoir*	11/15/2022	1009	55	5.5%
Foster Dam Head of Reservoir*	11/22/2022	933	163	17.5%
Foster Dam Head of Reservoir*	2/27/2023	1,002	21	2.1%
Foster Dam Head of Reservoir*	3/9/2023	995	62	6.2%
Foster Dam Head of Reservoir*	3/15/2023	1,025	0	0%
Foster Dam Head of Reservoir*	5/11/2023	985	20	2.0%
Foster Dam Head of Reservoir*	6/2/2023	1,003	79ª	7.9%
Foster Dam Head of Reservoir*	6/29/2023	1,000	16	1.6%
Foster Dam Head of Reservoir*	7/27/2023	989	0	0.0%
Foster Dam Head of Reservoir*	8/31/2023	1,000	0	0.0%
Foster Dam Head of Reservoir*	9/27/2023	1,000	6	0.6%
Foster Dam Head of Reservoir*	10/10/2023	1,016	55	5.4%
Foster Dam Head of Reservoir*	11/14/2023	1,000	95	9.5%
Foster Dam Head of Reservoir*	11/22/2023	1,001	7	0.7%
Cougar Dam Powerhouse Channel*	1/19/2022	997	37	3.7%
Cougar Dam Regulating Outlet Channel*	1/19/2022	995	26	2.6%
Cougar Dam Powerhouse Channel*	4/20/2022	1000	67	6.7%
Cougar Dam Regulating Outlet Channel*	4/20/2022	995	16	1.6%
Cougar Dam Regulating Outlet Channel*	5/15/2022	500	64	12.8%
Cougar Dam Powerhouse Channel*	7/19/2022	535	148	27.7%
Cougar Dam Powerhouse Channel*	8/11/2022	949	29	3.1%
Cougar Dam Regulating Outlet Channel*	10/14/2022	509	49	9.6%
Cougar Dam Regulating Outlet Channel*	12/13/2022	502	42	8.4%
Cougar Dam Regulating Outlet Channel*	12/15/2022	1010	56	5.5%
<u> </u>		1014	61	
Cougar Dam Regulating Outlet Channel*	12/20/2022			6.0%
Cougar Dam Regulating Outlet Channel*	12/28/2022	704	14	2.0%
Cougar Dam Powerhouse Channel*	1/12/2023	843	159	18.9%
Cougar Dam Regulating Outlet Channel*	1/30/2023	509	6	1.2%
Cougar Dam Powerhouse Channel*	3/23/2023	500	49	9.8%
Cougar Dam Regulating Outlet Channel*	3/23/2023	511	4	0.8%
Cougar Dam Powerhouse Channel*	3/30/2023	497	12	2.4%
Cougar Dam Regulating Outlet Channel*	3/30/2023	491	31	6.3%
Cougar Dam Powerhouse Channel*	4/18/2023	297	14	4.7%
Cougar Dam Regulating Outlet Channel*	4/18/2023	501	2	0.4%
Cougar Dam Powerhouse Channel*	5/10/2023	499	5	1.0%
Cougar Dam Regulating Outlet Channel*	5/10/2023	499	0	0%
Cougar Dam Powerhouse Channel*	6/6/2023	507	65	12.8%
Cougar Dam Powerhouse Channel*	7/26/2023	510	61	12.0%
Cougar Dam Powerhouse Channel*	9/21/2023	500	53	10.6%
Cougar Dam Powerhouse Channel*	10/11/2023	500	83	16.6%
Cougar Dam Regulating Outlet Channel*	10/11/2023	518	14	2.7%
Cougar Dam Regulating Outlet Channel*			43	
	11/8/2023	508		8.5%
Cougar Dam Regulating Outlet Channel*	11/30/2023	505	N/A	N/A
Cougar Dam Head of Reservoir*	3/18/2022	806	40	5.0%
Cougar Dam Head of Reservoir*	5/19/2022	498	23	4.6%
Cougar Dam Head of Reservoir*	6/23/2022	486	7	1.4%
Cougar Dam Head of Reservoir*	9/22/2022	551	56	10.2%
Cougar Dam Head of Reservoir*	10/5/2022	608	47	7.7%
Cougar Dam Head of Reservoir*	11/10/2022	704	33	4.7%
Cougar Dam Head of Reservoir*	11/16/2022	719	28	3.9%
Cougar Dam Head of Reservoir*	11/23/2022	752	48	6.4%
Cougar Dam Head of Reservoir*	11/29/2022	620	48	7.7%
-				

Cougar Dam Head of Reservoir* Cougar Dam Head of Reservoir*	4/14/2023 5/10/2023 5/16/2023 6/8/2023	506 508 497 510	10 7 23 23	2.0% 1.4% 4.6% 4.5%
Cougar Dam Head of Reservoir* Cougar Dam Head of Reservoir* Cougar Dam Head of Reservoir*	5/16/2023 6/8/2023	497 510	23	4.6%
Cougar Dam Head of Reservoir* Cougar Dam Head of Reservoir*	6/8/2023	510		
Cougar Dam Head of Reservoir*			23	1 E0/
	7/27/2022			4.5%
Courage Dom Hood of Docomicin**	7/27/2023	758	27	3.6%
Cougar Dam Head of Reservoir**	8/30/2023	5,151	120	2.3%
Cougar Dam Head of Reservoir*	9/21/2023	745	41	5.5%
Cougar Dam Head of Reservoir*	10/19/2023	750	42	5.6%
Cougar Dam Head of Reservoir*	11/14/2023	756	22	2.9%
Cougar Dam Head of Reservoir*	11/28/2023	760	67	8.8%
Fall Creek Dam Regulating Outlet*	6/8/2022	517	11	2.10%
Fall Creek Dam Regulating Outlet*	6/30/2022	513	0	0%
Fall Creek Dam Regulating Outlet*	7/13/2022	498	0	0%
Fall Creek Dam Regulating Outlet*	5/11/2023	998	0	0%
Fall Creek Dam Regulating Outlet*	6/28/2023	992	0	0%
Fall Creek Dam Regulating Outlet	10/3/2023	1,020	0	0%
Fall Creek Dam Regulating Outlet	10/17/2023	1,011	14	13.80%
Lookout Dam Powerhouse*	4/13/2022	998	0	0%
Lookout Dam Powerhouse*	5/23/2023	3,999	32	0.80%
Lookout Dam Powerhouse*	6/1/2023	4,011	6	0.10%
Lookout Dam Powerhouse*	6/14/2023	4,010	4	0.10%
Lookout Dam Powerhouse*	6/28/2023	4,010	3	0.10%
Lookout Dam Powerhouse*				
	7/18/2023	4,012	1	0.02%
Lookout Dam Spillway	9/13/2023	3,636	0	0.00%
Lookout Dam Spillway	9/14/2003	3,998	0	0.00%
Lookout Dam Spillway	10/25/2023	4,042	0	0.00%
Lookout Dam Spillway	11/16/2023	4,005	12	0.30%
Lookout Dam Spillway	12/6/2023	8,007	18	0.22%
Lookout Dam Spillway	12/13/2023	8,011	147	1.8%
Hills Creek Head of Reservoir- MF Willamette	5/18/2023	519	44	8.5%
Hills Creek Head of Reservoir- MF Willamette	6/19/2023	760	7	0.9%
Hills Creek Dam Powerhouse*	1/6/2022	596	20	3.40%
Hills Creek Dam Regulating Outlet*	1/6/2022	605	13	2.10%
Hills Creek Dam Powerhouse*	2/16/2022	600	12	2.00%
Hills Creek Dam Regulating Outlet*	2/16/2022	593	19	3.20%
Hills Creek Dam Powerhouse*	2/25/2022	604	6	1.00%
Hills Creek Dam Regulating Outlet*	2/25/2022	625	6	1.00%
Hills Creek Dam Powerhouse*	12/7/2022	514	29	5.60%
Hills Creek Dam Regulating Outlet*	12/13/2022	516	1	0.20%
Hills Creek Dam Powerhouse- RO Trial*	1/6/2022	596	5	0.80%
Hills Creek Dam Powerhouse- RO Trial*	2/16/2022	600	0	0%
Hills Creek Dam Powerhouse- RO Trial*	2/25/2022	604	1	0.20%
Hills Creek Dam Powerhouse- RO Trial*	12/7/2022	514	3	0.60%
Hills Creek Dam Powerhouse*	2/25/2023	519	15	2.90%
Hills Creek Dam Powerhouse- RO Trial*	2/25/2023	519	0	0%
Hills Creek Dam Regulating Outlet*	2/25/2023	478	0	0%
Hills Creek Dam Powerhouse*	4/26/2023	506	62	12.3%
Hills Creek Dam Powerhouse- RO Trial*	4/26/2023	506	12	2.4%
Hills Creek Dam Powerhouse*	5/17/2023	505	57	11.3%
Hills Creek Dam Powerhouse- RO Trial*	5/17/2023	505	2	0.4%
Hills Creek Dam Powerhouse*	6/3/2023	508	36	7.1%
Hills Creek Dam Powerhouse- RO*	6/3/2023	508	2	0.4%
Hills Creek Dam Regulating Outlet*	6/13/2023	760	0	0%
Hills Creek Dam Powerhouse*	6/27/2023	507	22	4.3%
	6/27/2023	507	0	0%
Hills Creek Dam Powerhouse- RO Trial*	0,2.,2020		10	2.0%
Hills Creek Dam Powerhouse- RO Trial* Hills Creek Dam Powerhouse	9/27/2023	510		
Hills Creek Dam Powerhouse	9/27/2023	510 503		
Hills Creek Dam Powerhouse Hills Creek Dam Powerhouse	10/31/2023	503	8	1.6%
Hills Creek Dam Powerhouse				

^{*}Releases performed under the USACE RST contract, ** Trapping efficiency release performed by Cramer Fish Sciences

Appendix D
Summary of PIT Tagged Fish for Reporting Period

Site	Trap	Species	# of PIT Tagged Fish
Breitenbush River	5 ft	Chinook	N/A
Breitenbush River	5 ft	O. mykiss	N/A
Big Cliff Dam	8 ft	Chinook	1
Big Cliff Dam	8 ft	O. mykiss	0
Detroit Head of Reservoir – North Santiam	5 ft	Chinook	N/A
Detroit Head of Reservoir – North Santiam	5 ft	O. mykiss	N/A
Green Peter Head of Reservoir – Middle Santiam	5 ft	Chinook	N/A
Green Peter Head of Reservoir – Middle Santiam	5 ft	O. mykiss	N/A
Green Peter Tailrace- Middle Santiam	8 ft	Chinook	0
Green Peter Tailrace- Middle Santiam	8 ft	O. mykiss	0
Foster Head of Reservoir – South Santiam	5 ft	Chinook	N/A
Foster Head of Reservoir – South Santiam	5 ft	O. mykiss	N/A
Fall Creek Head of Reservoir	8 ft	Chinook	N/A
Fall Creek Dam Tailrace	8 ft	Chinook	0
Cougar Dam	PWR	Chinook	130
Cougar Dam	RO	Chinook	36
Cougar Dam Head of Reservoir	5 ft	Chinook	N/A
Lookout Dam Tailrace	Spill	Chinook	0
Lookout Dam Tailrace	PWR	Chinook	0
Hills Creek Head of Reservoir	5 ft	Chinook	N/A
Hills Creek Dam	RO	Chinook	0
Hills Creek Dam	PWR	Chinook	0

Summary of EAS VIE Marked Fish for Reporting Period

Site	Trap	VIE Mark Code	Species	# VIE
Breitenbush River	5 ft	HPP	Chinook	N/A
Breitenbush River	5 ft	HPP	O. mykiss	N/A
Detroit Head of Reservoir – North Santiam River	5 ft	RDPP	Chinook	N/A
Detroit Head of Reservoir – North Santiam River	5 ft	RDPP	O. mykiss	N/A
Green Peter Head of Reservoir – Middle Santiam River	5 ft	RDPP	Chinook	N/A
Green Peter Head of Reservoir – Middle Santiam River	5 ft	RDPP	O. mykiss	N/A
Cougar Dam Head of Reservoir	5 ft	RDPP	Chinook	N/A
Lookout Dam Tailrace	Spill	PPP	Chinook	0
Lookout Dam Tailrace	PWR	PPP	Chinook	0
Hills Creek Head of Reservoir	5 ft	LDPP	Chinook	N/A
Hills Creek Dam	RO	HPP	Chinook	0
Hills Creek Dam	PWR	HPP	Chinook	0

RDPP denotes location and color (Right Dorsal Pink (two stripes))

List of Captured Fish Containing PIT Tags This Season

	on comann	ing i ii rago iino ocaoo	! =	
Site	Trap	PIT Tag	Date	Species
Detroit Head of Reservoir- North Santiam River	5 ft	3D6.15348426D4	7/1/2023	Chinook
Detroit Head of Reservoir- North Santiam River	5 ft	3DD.003E55AB07	7/19/2023	Chinook
Breitenbush River	5 ft	3DD.003BD22BF1	9/15/2023	Chinook
Breitenbush River	5 ft	3DD.003BEE1A9E	9/15/2023	Chinook
Breitenbush River	5 ft	3DD.003BD22BF3	9/15/2023	Chinook
Hills Creek Dam	PH	3D6.1534831A94	9/16/2023	Chinook
Hills Creek Dam	PH	3D6.153484353B	9/20/2023	Chinook
Hills Creek Dam	RO	3D6.1534803019	9/21/2023	Chinook
Hills Creek Dam	PH	3D6.1534831FE7	9/23/2023	Chinook
Hills Creek Dam	PH	3D6.1534843B57	9/25/2023	Chinook
Hills Creek Dam	PH	3D6.15347FF81F	9/25/2023	Chinook
Hills Creek Dam	PH	3D6.15347FE8E5	9/25/2023	Chinook
Hills Creek Dam	PH	3D6.15347FEC09	9/25/2023	Chinook
Hills Creek Dam	PH	3D6.15347FEDD1	9/25/2023	Chinook
Hills Creek Dam	PH	3D6.1534802DEB	9/25/2023	Chinook
Hills Creek Dam	PH	3D6.15347FEAD8	9/26/2023	Chinook
Hills Creek Dam	PH	3D6.1534801912	9/26/2023	Chinook
Hills Creek Dam	PH	3D6.1534843157	10/2/2023	Chinook
Hills Creek Dam	PH	3D6.15347FE7D3	10/3/2023	Chinook
Hills Creek Dam	PH	3D6.15348436D8	10/7/2023	Chinook
	PH	3D6.153484327C		
Hills Creek Dam			10/8/2023	Chinook
Hills Creek Dam	PH	3D6.1534801D95	10/11/2023	Chinook
Big Cliff Dam	8 ft	3DD.003E4B7697	11/1/2023	Chinook
Dexter Dam Tailrace	5 ft	3DD.003E4C249E	11/1/2023	Chinook
Fall Creek Dam Tailrace	8 ft	3DD.003E5713A4	11/5/2023	Chinook
Fall Creek Dam Tailrace	8 ft	3DD.003E56D7B9	11/5/2023	Chinook
Fall Creek Dam Tailrace	8 ft	3DD.003E570B68	11/5/2023	Chinook
Fall Creek Dam Tailrace	8 ft	3DD.003E561550	11/5/2023	Chinook
Fall Creek Dam Tailrace	8 ft	3DD.003E4C2767	11/5/2023	Chinook
Fall Creek Dam Tailrace	8 ft	3DD.003E4C0ACD	11/5/2023	Chinook
Fall Creek Dam Tailrace	8 ft	3DD.003E56D951	11/5/2023	Chinook
Fall Creek Dam Tailrace	8 ft	3DD.003E571893	11/6/2023	Chinook
Fall Creek Dam Tailrace	8 ft	3DD.003E56138C	11/6/2023	Chinook
	8 ft	3DD.003E4C37C0	11/6/2023	Chinook
Fall Creek Dam Tailrace				
Fall Creek Dam Tailrace	8 ft	3DD.003E56D6B9	11/6/2023	Chinook
Fall Creek Dam Tailrace	8 ft	3DD.003E56D456	11/6/2023	Chinook
Fall Creek Dam Tailrace	8 ft	3DD.003E4C08BD	11/6/2023	Chinook
Fall Creek Dam Tailrace	8 ft	3DD.003E55E62D	11/6/2023	Chinook
Fall Creek Dam Tailrace	8 ft	3DD.003E4C10E4	11/6/2023	Chinook
Fall Creek Dam Tailrace	8 ft	3DD.003E560B49	11/6/2023	Chinook
Fall Creek Dam Tailrace	8 ft	3DD.003E56CE9E	11/6/2023	Chinook
Fall Creek Dam Tailrace	8 ft	3DD.003E560CF5	11/6/2023	Chinook
Fall Creek Dam Tailrace	8 ft	3DD.003E56A3ED	11/6/2023	Chinook
Fall Creek Dam Tailrace	8 ft	3DD.003E56D0D4	11/6/2023	Chinook
Fall Creek Dam Tailrace	8 ft	3DD.003E55D9EA	11/7/2023	Chinook
Fall Creek Dam Tailrace	· · ·	3DD.003E570FA2		
	8 ft		11/7/2023	Chinook
Fall Creek Dam Tailrace	8 ft	3DD.003E4C1F04	11/7/2023	Chinook
Fall Creek Dam Tailrace		3DD.003E56A322	11/7/2023	Chinook
Fall Creek Dam Tailrace	8 ft			
Fall Creek Dam Tailrace	8 ft	3DD.003E55D61B	11/7/2023	Chinook
Fall Creek Dam Tailrace	8 ft 8 ft	3DD.003E55D61B 3DD.003E5618BA	11/7/2023 11/7/2023	Chinook Chinook
	8 ft	3DD.003E55D61B	11/7/2023 11/7/2023 11/7/2023	Chinook Chinook Chinook
Fall Creek Dam Tailrace	8 ft 8 ft	3DD.003E55D61B 3DD.003E5618BA	11/7/2023 11/7/2023	Chinook Chinook
Fall Creek Dam Tailrace Fall Creek Dam Tailrace	8 ft 8 ft 8 ft	3DD.003E55D61B 3DD.003E5618BA 3DD.003E4C32EA	11/7/2023 11/7/2023 11/7/2023	Chinook Chinook Chinook
Fall Creek Dam Tailrace	8 ft 8 ft 8 ft 8 ft 8 ft	3DD.003E55D61B 3DD.003E5618BA 3DD.003E4C32EA 3DD.003E4C37F0 3DD.003E56A8F0	11/7/2023 11/7/2023 11/7/2023 11/7/2023 11/7/2023	Chinook Chinook Chinook Chinook
Fall Creek Dam Tailrace Fall Creek Dam Tailrace	8 ft 8 ft 8 ft 8 ft 8 ft 8 ft	3DD.003E55D61B 3DD.003E5618BA 3DD.003E4C32EA 3DD.003E4C37F0 3DD.003E56A8F0 3DD.003E4C1149	11/7/2023 11/7/2023 11/7/2023 11/7/2023 11/7/2023 11/7/2023	Chinook Chinook Chinook Chinook Chinook Chinook
Fall Creek Dam Tailrace Fall Creek Dam Tailrace Fall Creek Dam Tailrace	8 ft 8 ft 8 ft 8 ft 8 ft 8 ft	3DD.003E55D61B 3DD.003E5618BA 3DD.003E4C32EA 3DD.003E4C37F0 3DD.003E56A8F0 3DD.003E4C1149 3DD.0078DAAAF3	11/7/2023 11/7/2023 11/7/2023 11/7/2023 11/7/2023 11/7/2023 11/7/2023	Chinook Chinook Chinook Chinook Chinook Chinook Chinook Chinook
Fall Creek Dam Tailrace Fall Creek Dam Tailrace Fall Creek Dam Tailrace Fall Creek Dam Tailrace	8 ft 8 ft 8 ft 8 ft 8 ft 8 ft 8 ft 8 ft	3DD.003E55D61B 3DD.003E5618BA 3DD.003E4C32EA 3DD.003E4C37F0 3DD.003E56A8F0 3DD.003E4C1149 3DD.0078DAAAF3 3DD.0078DAC075	11/7/2023 11/7/2023 11/7/2023 11/7/2023 11/7/2023 11/7/2023 11/7/2023 11/7/2023	Chinook Chinook Chinook Chinook Chinook Chinook Chinook Chinook Chinook
Fall Creek Dam Tailrace	8 ft 8 ft 8 ft 8 ft 8 ft 8 ft 8 ft 8 ft	3DD.003E55D61B 3DD.003E5618BA 3DD.003E4C32EA 3DD.003E4C37F0 3DD.003E56A8F0 3DD.003E4C1149 3DD.0078DAAAF3 3DD.0078DAC075 3DD.0078DAB7C0	11/7/2023 11/7/2023 11/7/2023 11/7/2023 11/7/2023 11/7/2023 11/7/2023 11/7/2023 11/7/2023	Chinook
Fall Creek Dam Tailrace	8 ft 8 ft 8 ft 8 ft 8 ft 8 ft 8 ft 8 ft	3DD.003E55D61B 3DD.003E5618BA 3DD.003E4C32EA 3DD.003E4C37F0 3DD.003E56A8F0 3DD.003E4C1149 3DD.0078DAAAF3 3DD.0078DAAC075 3DD.0078DAB7C0 3DD.0078DAB25C	11/7/2023 11/7/2023 11/7/2023 11/7/2023 11/7/2023 11/7/2023 11/7/2023 11/7/2023 11/7/2023 11/7/2023	Chinook
Fall Creek Dam Tailrace	8 ft 8 ft 8 ft 8 ft 8 ft 8 ft 8 ft 8 ft	3DD.003E55D61B 3DD.003E5618BA 3DD.003E4C32EA 3DD.003E4C37F0 3DD.003E56A8F0 3DD.003E4C1149 3DD.0078DAAAF3 3DD.0078DAC075 3DD.0078DAB7C0 3DD.0078DAB25C 3DD.0078DACC85	11/7/2023 11/7/2023 11/7/2023 11/7/2023 11/7/2023 11/7/2023 11/7/2023 11/7/2023 11/7/2023 11/7/2023 11/7/2023 11/7/2023	Chinook
Fall Creek Dam Tailrace	8 ft 8 ft 8 ft 8 ft 8 ft 8 ft 8 ft 8 ft	3DD.003E55D61B 3DD.003E5618BA 3DD.003E4C32EA 3DD.003E4C37F0 3DD.003E56A8F0 3DD.003E4C1149 3DD.0078DAAAF3 3DD.0078DAAC075 3DD.0078DAB7C0 3DD.0078DAB25C	11/7/2023 11/7/2023 11/7/2023 11/7/2023 11/7/2023 11/7/2023 11/7/2023 11/7/2023 11/7/2023 11/7/2023	Chinook

			I	
Fall Creek Dam Tailrace	8 ft	3DD.003E560D96	11/7/2023	Chinook
Fall Creek Dam Tailrace	8 ft	3DD.003E4C07AF	11/7/2023	Chinook
Fall Creek Dam Tailrace	8 ft	3DD.003E5675D4	11/7/2023	Chinook
Fall Creek Dam Tailrace	8 ft	3DD.003E570C75	11/7/2023	Chinook
Fall Creek Dam Tailrace	8 ft	3DD.003E4C32CC	11/7/2023	Chinook
Fall Creek Dam Tailrace	8 ft	3DD.003E56AB78	11/7/2023	Chinook
Fall Creek Dam Tailrace	8 ft	3DD.003E4C2D42	11/7/2023	Chinook
Fall Creek Dam Tailrace	8 ft	3DD.003E571846	11/7/2023	Chinook
Fall Creek Dam Tailrace	8 ft	3DD.003E4C19B3	11/7/2023	Chinook
Fall Creek Dam Tailrace	8 ft	3DD.003E560653	11/7/2023	Chinook
Fall Creek Dam Tailrace	8 ft	3DD.003E4FE360	11/7/2023	Chinook
Fall Creek Dam Tailrace	8 ft	3DD.003E56DC1F	11/7/2023	Chinook
Fall Creek Dam Tailrace	8 ft	3DD.003E56CA5F	11/7/2023	Chinook
Fall Creek Dam Tailrace	8 ft	3DD.003E55EBB0	11/7/2023	Chinook
Fall Creek Dam Tailrace	8 ft	3DD.0078DABD4E	11/7/2023	Chinook
Fall Creek Dam Tailrace	8 ft	3DD.0078DACDA9	11/7/2023	Chinook
Fall Creek Dam Tailrace	8 ft	3DD.0078DAC2E2	11/7/2023	Chinook
Fall Creek Dam Tailrace	8 ft	3DD.0078DAB7FF	11/7/2023	Chinook
Fall Creek Dam Tailrace	8 ft	3DD.0078DAB11F	11/7/2023	Chinook
Fall Creek Dam Tailrace	8 ft	3DD.0070DAD111	11/7/2023	Chinook
Fall Creek Dam Tailrace	8 ft	3DD.0076DAC1EL 3DD.003E4C197A	11/7/2023	Chinook
Fall Creek Dam Tailrace	8 ft	3DD.003E46197A 3DD.003E56A57E	11/7/2023	Chinook
		3DD.003E36A37E 3DD.0078DAAE4F	11/7/2023	Chinook
Fall Creek Dam Tailrace	8 ft			
Fall Creek Dam Tailrace	8 ft	3DD.0078DAAE3F	11/7/2023	Chinook
Fall Creek Dam Tailrace	8 ft	3DD.0078DAB58A	11/7/2023	Chinook
Fall Creek Dam Tailrace	8 ft	3DD.0078DAC847	11/7/2023	Chinook
Fall Creek Dam Tailrace	8 ft	3DD.003E566B7C	11/7/2023	Chinook
Fall Creek Dam Tailrace	8 ft	3DD.003E4C20D3	11/7/2023	Chinook
Fall Creek Dam Tailrace	8 ft	3DD.003E5595A3	11/7/2023	Chinook
Fall Creek Dam Tailrace	8 ft	3DD.003E567AFC	11/7/2023	Chinook
Fall Creek Dam Tailrace	8 ft	3DD.003E57087E	11/7/2023	Chinook
Fall Creek Dam Tailrace	8 ft	3DD.0078DACD76	11/7/2023	Chinook
Fall Creek Dam Tailrace	8 ft	3DD.003E56FAB2	11/7/2023	Chinook
Fall Creek Dam Tailrace	8 ft	3DD.003E57045F	11/7/2023	Chinook
Fall Creek Dam Tailrace	8 ft	3DD.003E55BF4D	11/7/2023	Chinook
Fall Creek Dam Tailrace	8 ft	3DD.0078DAB808	11/7/2023	Chinook
Fall Creek Dam Tailrace	8 ft	3DD.003E56D8CC	11/7/2023	Chinook
Fall Creek Dam Tailrace	8 ft	3DD.0078DAB9EF	11/7/2023	Chinook
Fall Creek Dam Tailrace	8 ft	3DD.003E55D137	11/7/2023	Chinook
Fall Creek Dam Tailrace	8 ft	3DD.003E559746	11/7/2023	Chinook
Fall Creek Dam Tailrace	8 ft	3DD.003E56CDC6	11/7/2023	Chinook
Fall Creek Dam Tailrace	8 ft	3DD.003E56FAA7	11/7/2023	Chinook
Fall Creek Dam Tailrace	8 ft	3DD.003E55E8D8	11/7/2023	Chinook
Fall Creek Dam Tailrace	8 ft	3DD.003E33E8B0	11/7/2023	Chinook
Fall Creek Dam Tailrace	8 ft	3DD.0078DACCDD	11/7/2023	Chinook
	8 ft	3DD.0078DACCDD 3DD.003E4C272D	11/7/2023	
Fall Creek Dam Tailrace				Chinook
Fall Creek Dam Tailrace	8 ft	3DD.003E56AB33	11/7/2023	Chinook
Fall Creek Dam Tailrace	8 ft	3DD.003E55F087	11/7/2023	Chinook
Fall Creek Dam Tailrace	8 ft	3DD.003E570A1B	11/7/2023	Chinook
Fall Creek Dam Tailrace	8 ft	3DD.003E55D664	11/7/2023	Chinook
Fall Creek Dam Tailrace	8 ft	3DD.003E56B0FB	11/7/2023	Chinook
Fall Creek Dam Tailrace	8 ft	3DD.003E559570	11/7/2023	Chinook
Fall Creek Dam Tailrace				
	8 ft	3DD.003E57034B	11/7/2023	Chinook
Fall Creek Dam Tailrace	8 ft	3DD.003E4C15A0	11/7/2023	Chinook
Fall Creek Dam Tailrace		3DD.003E4C15A0 3DD.003E4C0B8E	11/7/2023 11/7/2023	
	8 ft	3DD.003E4C15A0 3DD.003E4C0B8E 3DD.0078DAADCC	11/7/2023	Chinook
Fall Creek Dam Tailrace	8 ft 8 ft	3DD.003E4C15A0 3DD.003E4C0B8E	11/7/2023 11/7/2023	Chinook Chinook
Fall Creek Dam Tailrace Fall Creek Dam Tailrace	8 ft 8 ft 8 ft	3DD.003E4C15A0 3DD.003E4C0B8E 3DD.0078DAADCC	11/7/2023 11/7/2023 11/7/2023	Chinook Chinook Chinook
Fall Creek Dam Tailrace Fall Creek Dam Tailrace Fall Creek Dam Tailrace	8 ft 8 ft 8 ft 8 ft	3DD.003E4C15A0 3DD.003E4C0B8E 3DD.0078DAADCC 3DD.003E560E01	11/7/2023 11/7/2023 11/7/2023 11/7/2023	Chinook Chinook Chinook Chinook
Fall Creek Dam Tailrace	8 ft 8 ft 8 ft 8 ft 8 ft 8 ft	3DD.003E4C15A0 3DD.003E4C0B8E 3DD.0078DAADCC 3DD.003E560E01 3DD.003E56A5C6 3DD.003E55949D	11/7/2023 11/7/2023 11/7/2023 11/7/2023 11/7/2023 11/7/2023	Chinook Chinook Chinook Chinook Chinook Chinook Chinook
Fall Creek Dam Tailrace	8 ft 8 ft 8 ft 8 ft 8 ft 8 ft 8 ft	3DD.003E4C15A0 3DD.003E4C0B8E 3DD.0078DAADCC 3DD.003E560E01 3DD.003E56A5C6 3DD.003E55949D 3DD.003E55D2A8	11/7/2023 11/7/2023 11/7/2023 11/7/2023 11/7/2023 11/7/2023 11/7/2023	Chinook Chinook Chinook Chinook Chinook Chinook Chinook Chinook
Fall Creek Dam Tailrace	8 ft 8 ft 8 ft 8 ft 8 ft 8 ft 8 ft 8 ft	3DD.003E4C15A0 3DD.003E4C0B8E 3DD.0078DAADCC 3DD.003E560E01 3DD.003E56A5C6 3DD.003E55949D 3DD.003E55D2A8 3DD.003E561838	11/7/2023 11/7/2023 11/7/2023 11/7/2023 11/7/2023 11/7/2023 11/7/2023 11/7/2023	Chinook Chinook Chinook Chinook Chinook Chinook Chinook Chinook Chinook
Fall Creek Dam Tailrace	8 ft 8 ft 8 ft 8 ft 8 ft 8 ft 8 ft	3DD.003E4C15A0 3DD.003E4C0B8E 3DD.0078DAADCC 3DD.003E560E01 3DD.003E56A5C6 3DD.003E55949D 3DD.003E55D2A8	11/7/2023 11/7/2023 11/7/2023 11/7/2023 11/7/2023 11/7/2023 11/7/2023	Chinook Chinook Chinook Chinook Chinook Chinook Chinook Chinook

Fall Creek Dam Tailrace	8 ft	3DD.003E4C115F	11/7/2023	Chinook
Fall Creek Dam Tailrace	8 ft	3DD.003E56A9ED	11/7/2023	Chinook
Fall Creek Dam Tailrace	8 ft	3DD.003E56CF9B	11/7/2023	Chinook
Fall Creek Dam Tailrace	8 ft	3DD.003E4C0CA8	11/7/2023	Chinook
Fall Creek Dam Tailrace	8 ft	3DD.003L4C0CA0	11/7/2023	Chinook
Fall Creek Dam Tailrace	8 ft	3DD.0078DAB374	11/7/2023	Chinook
Fall Creek Dam Tailrace	8 ft	3DD.0078DAC143	11/7/2023	Chinook
Fall Creek Dam Tailrace	8 ft	3DD.0078DABFEA	11/7/2023	Chinook
Fall Creek Dam Tailrace	8 ft	3DD.0078DAAEF1	11/7/2023	Chinook
Fall Creek Dam Tailrace	8 ft	3DD.0078DAAEBC	11/7/2023	Chinook
Fall Creek Dam Tailrace	8 ft	3DD.0078DACB88	11/7/2023	Chinook
Fall Creek Dam Tailrace	8 ft	3DD.0078DAA8FF	11/7/2023	Chinook
Fall Creek Dam Tailrace	8 ft	3DD.0078DAACA8	11/7/2023	Chinook
Fall Creek Dam Tailrace	8 ft	3DD.003E56DCBE	11/7/2023	Chinook
Fall Creek Dam Tailrace	8 ft	3DD.003E559665	11/7/2023	Chinook
Fall Creek Dam Tailrace	8 ft	3DD.003E55D505	11/8/2023	Chinook
Fall Creek Dam Tailrace	8 ft	3DD.003E56A70B	11/8/2023	Chinook
Fall Creek Dam Tailrace	8 ft	3DD.0078DABAF5	11/8/2023	Chinook
Fall Creek Dam Tailrace	8 ft	3DD.0078DAA9F7	11/8/2023	Chinook
Fall Creek Dam Tailrace	8 ft	3DD.0078DAC83B	11/8/2023	Chinook
Fall Creek Dam Tailrace	8 ft	3DD.0078DAC1D1	11/8/2023	Chinook
Fall Creek Dam Tailrace	8 ft	3DD.003E55E742	11/8/2023	Chinook
Fall Creek Dam Tailrace	8 ft	3DD.0078DABD24	11/8/2023	Chinook
Fall Creek Dam Tailrace	8 ft	3DD.003E5709C9	11/8/2023	Chinook
Fall Creek Dam Tailrace	8 ft	3DD.003E56A3F3	11/8/2023	Chinook
Fall Creek Dam Tailrace	8 ft	3DD.003E571517	11/8/2023	Chinook
Fall Creek Dam Tailrace	8 ft	3DD.003E56CB3D	11/8/2023	Chinook
Fall Creek Dam Tailrace	8 ft	3DD.0078DACD84	11/8/2023	Chinook
Fall Creek Dam Tailrace	8 ft	3DD.003E56A6DD	11/8/2023	Chinook
Fall Creek Dam Tailrace	8 ft	3DD.003E55CD06	11/8/2023	Chinook
Fall Creek Dam Tailrace	8 ft	3DD.003E4C1028	11/8/2023	Chinook
Fall Creek Dam Tailrace	8 ft	3DD.003E4C11B1	11/8/2023	Chinook
Fall Creek Dam Tailrace	8 ft	3DD.0078DABF7F	11/8/2023	Chinook
Fall Creek Dam Tailrace	8 ft	3DD.003E5607BA	11/8/2023	Chinook
Fall Creek Dam Tailrace	8 ft	3DD.003E4C0B70	11/8/2023	Chinook
Fall Creek Dam Tailrace	8 ft	3DD.0078DAB8EF	11/8/2023	Chinook
Fall Creek Dam Tailrace	8 ft	3DD.003E56D174	11/8/2023	Chinook
Fall Creek Dam Tailrace	8 ft	3DD.003E30D174 3DD.0078DAA8FC	11/8/2023	Chinook
Fall Creek Dam Tailrace	8 ft	3DD.003E5668B6	11/8/2023	Chinook
Fall Creek Dam Tailrace	8 ft	3DD.003E4C10AD	11/8/2023	Chinook
Fall Creek Dam Tailrace	8 ft	3DD.0078DAC2D1	11/8/2023	Chinook
Fall Creek Dam Tailrace	8 ft	3DD.003E5610BD	11/8/2023	Chinook
Fall Creek Dam Tailrace	8 ft	3DD.0078DAB11A	11/8/2023	Chinook
Fall Creek Dam Tailrace	8 ft	3DD.003E4C0CB3	11/8/2023	Chinook
Fall Creek Dam Tailrace	8 ft	3DD.003E4FB050	11/8/2023	Chinook
Fall Creek Dam Tailrace	8 ft	3DD.003E56ADEC	11/8/2023	Chinook
Fall Creek Dam Tailrace	8 ft	3DD.0078DACCF8	11/8/2023	Chinook
Fall Creek Dam Tailrace	8 ft	3DD.0076DA0016	11/8/2023	Chinook
Fall Creek Dam Tailrace	8 ft	3DD.003E570D34	11/8/2023	Chinook
	_			
Fall Creek Dam Tailrace	8 ft	3D6.1534844186	11/8/2023	Chinook
Fall Creek Dam Tailrace	8 ft	3DD.003E4C03F2	11/8/2023	Chinook
Fall Creek Dam Tailrace	8 ft	3DD.0078DACA6E	11/8/2023	Chinook
Fall Creek Dam Tailrace	8 ft	3DD.0078DAC5A4	11/8/2023	Chinook
Fall Creek Dam Tailrace	8 ft	3DD.0078DAB8DF	11/8/2023	Chinook
Fall Creek Dam Tailrace	8 ft	3DD.003E566C8A	11/8/2023	Chinook
Fall Creek Dam Tailrace	8 ft	3D6.15348461BE	11/8/2023	Chinook
Fall Creek Dam Tailrace	8 ft	3DD.0078DAC5D6	11/8/2023	Chinook
Fall Creek Dam Tailrace	8 ft	3DD.0078DAB354	11/8/2023	Chinook
Fall Creek Dam Tailrace	8 ft	3DD.003E4C3CCD	11/8/2023	Chinook
Fall Creek Dam Tailrace	8 ft	3DD.003E463CCD	11/8/2023	Chinook
Fall Creek Dam Tailrace	8 ft	3DD.0078DAC402	11/8/2023	Chinook
Fall Creek Dam Tailrace	8 ft	3DD.003E5675BA	11/8/2023	Chinook
Fall Creek Dam Tailrace	8 ft	3DD.0078DAA98F	11/8/2023	Chinook
Fall Creek Dam Tailrace	8 ft	3DD.0078DAACEA	11/8/2023	Chinook

Fall Creek Dam Tailrace	8 ft	3DD.003E56B33D	11/8/2023	Chinook
Fall Creek Dam Tailrace	8 ft	3DD.0078DAB610	11/8/2023	Chinook
Fall Creek Dam Tailrace	8 ft	3DD.0078DABE70	11/8/2023	Chinook
Fall Creek Dam Tailrace	8 ft	3DD.0078DAC4F7	11/8/2023	Chinook
Fall Creek Dam Tailrace	8 ft	3DD.0078DAA831	11/8/2023	Chinook
Fall Creek Dam Tailrace	8 ft	3DD.0078DAC668	11/8/2023	Chinook
Fall Creek Dam Tailrace	8 ft	3DD.003E55EA8F	11/8/2023	Chinook
Fall Creek Dam Tailrace	8 ft	3DD.003E57160E	11/8/2023	Chinook
Fall Creek Dam Tailrace	8 ft	3DD.003E567343	11/8/2023	Chinook
Fall Creek Dam Tailrace	8 ft	3DD.003E570137	11/8/2023	Chinook
Fall Creek Dam Tailrace	8 ft	3DD.003E4C0C6B	11/8/2023	Chinook
Fall Creek Dam Tailrace	8 ft	3DD.003E4C3699	11/8/2023	Chinook
Fall Creek Dam Tailrace	8 ft	3DD.003E55CD9A	11/8/2023	Chinook
Fall Creek Dam Tailrace	8 ft	3DD.003E4FD6C4	11/8/2023	Chinook
Fall Creek Dam Tailrace	8 ft	3DD.003E56FB54	11/8/2023	Chinook
Fall Creek Dam Tailrace	8 ft	3DD.003E570FFD	11/8/2023	Chinook
Fall Creek Dam Tailrace	8 ft	3DD.003E56F9AB	11/8/2023	Chinook
Fall Creek Dam Tailrace	8 ft	3DD.003E5617C9	11/8/2023	Chinook
Fall Creek Dam Tailrace	8 ft	3DD.003E4C1800	11/8/2023	Chinook
Fall Creek Dam Tailrace	8 ft	3DD.003E55E473	11/8/2023	Chinook
Fall Creek Dam Tailrace	8 ft	3DD.003E4C0635	11/8/2023	Chinook
Fall Creek Dam Tailrace	8 ft	3DD.003E4C199A	11/8/2023	Chinook
Fall Creek Dam Tailrace	8 ft	3DD.0078DAC872	11/8/2023	Chinook
Fall Creek Dam Tailrace	8 ft	3DD.003E56FB67	11/8/2023	Chinook
		3DD.003E56DBB3		
Fall Creek Dam Tailrace	8 ft		11/8/2023	Chinook
Fall Creek Dam Tailrace	8 ft	3DD.003E55D132	11/8/2023	Chinook
Fall Creek Dam Tailrace	8 ft	3DD.003E5715AA	11/8/2023	Chinook
Fall Creek Dam Tailrace	8 ft	3DD.003E560F91	11/8/2023	Chinook
Fall Creek Dam Tailrace	8 ft	3DD.003E4C0915	11/8/2023	Chinook
Fall Creek Dam Tailrace	8 ft	3DD.003E56DA13	11/8/2023	Chinook
Fall Creek Dam Tailrace	8 ft	3DD.003E55EB40	11/8/2023	Chinook
Fall Creek Dam Tailrace	8 ft	3DD.003E4C08D9	11/8/2023	Chinook
Fall Creek Dam Tailrace	8 ft	3DD.003E560802	11/8/2023	Chinook
Fall Creek Dam Tailrace	8 ft	3DD.003E55CC8D	11/8/2023	Chinook
Fall Creek Dam Tailrace	8 ft	3DD.003E33CC6B	11/8/2023	Chinook
Fall Creek Dam Tailrace	8 ft	3DD.0078DAACBB	11/8/2023	Chinook
Fall Creek Dam Tailrace	8 ft	3DD.003E55E91D	11/8/2023	Chinook
Fall Creek Dam Tailrace	8 ft	3DD.003E5615E7	11/8/2023	Chinook
Fall Creek Dam Tailrace	8 ft	3DD.0078DAB260	11/8/2023	Chinook
Fall Creek Dam Tailrace	8 ft	3DD.0078DABB7E	11/8/2023	Chinook
Fall Creek Dam Tailrace	8 ft	3DD.003E4C209C	11/8/2023	Chinook
Fall Creek Dam Tailrace	8 ft	3DD.003E55E63E	11/8/2023	Chinook
Fall Creek Dam Tailrace	8 ft	3DD.0078DAC519	11/8/2023	Chinook
Fall Creek Dam Tailrace	8 ft	3DD.0078DAC33B	11/8/2023	Chinook
Fall Creek Dam Tailrace	8 ft	3DD.0076DAC33B	11/8/2023	Chinook
Fall Creek Dam Tailrace	8 ft	3DD.003E4C3A36	11/8/2023	Chinook
Fall Creek Dam Tailrace	8 ft	3DD.003E56702E	11/8/2023	Chinook
Fall Creek Dam Tailrace	8 ft	3DD.003E5594DB	11/8/2023	Chinook
Fall Creek Dam Tailrace	8 ft	3DD.003E560CA5	11/8/2023	Chinook
Fall Creek Dam Tailrace	8 ft	3DD.003E56C9C6	11/8/2023	Chinook
Fall Creek Dam Tailrace	8 ft	3DD.0078DAC534	11/8/2023	Chinook
Fall Creek Dam Tailrace	8 ft	3DD.0078DAB97A	11/8/2023	Chinook
Fall Creek Dam Tailrace	8 ft	3DD.003E570EF6	11/8/2023	Chinook
Fall Creek Dam Tailrace	8 ft	3DD.0078DAB627	11/8/2023	Chinook
Fall Creek Dam Tailrace	8 ft	3DD.003E4C3B16	11/8/2023	Chinook
Fall Creek Dam Tailrace	8 ft	3DD.003E4C3B10	11/8/2023	Chinook
Fall Creek Dam Tailrace	8 ft	3DD.003E56C96B	11/8/2023	Chinook
Fall Creek Dam Tailrace	8 ft	3DD.003E4C3553	11/8/2023	Chinook
Fall Creek Dam Tailrace	8 ft	3DD.003E560FC6	11/8/2023	Chinook
Fall Creek Dam Tailrace	8 ft	3DD.003E567764	11/8/2023	Chinook
Fall Creek Dam Tailrace	8 ft	3DD.003E4C17C1	11/8/2023	Chinook
Fall Creek Dam Tailrace	8 ft	3DD.003E56D292	11/8/2023	Chinook
Fall Creek Dam Tailrace	8 ft	3DD.003E4C02A0	11/8/2023	Chinook
Fall Creek Dam Tailrace	8 ft	3DD.0078DAB63A	11/8/2023	Chinook
Tail Stock Bull Tulliuoo	J 10	000.00.00/1000/1	11/5/2020	S.IIIIOOK

Fall Creek Dam Tailrace	8 ft	3DD.0078DAB5D8	11/8/2023	Chinook
Fall Creek Dam Tailrace	8 ft	3DD.003E5712F1	11/8/2023	Chinook
Fall Creek Dam Tailrace	8 ft	3DD.003E56B4BF	11/8/2023	Chinook
Fall Creek Dam Tailrace	8 ft	3DD.003E55EA8E	11/8/2023	Chinook
Fall Creek Dam Tailrace	8 ft	3DD.003E4C11A0	11/8/2023	Chinook
Fall Creek Dam Tailrace	8 ft	3DD.0078DABA25	11/8/2023	Chinook
Fall Creek Dam Tailrace	8 ft	3DD.003E56CB66	11/9/2023	Chinook
Fall Creek Dam Tailrace	8 ft	3DD.003E56FE73	11/9/2023	Chinook
Fall Creek Dam Tailrace	8 ft	3DD.003E56112C	11/9/2023	Chinook
Fall Creek Dam Tailrace	8 ft	3DD.003E560A87	11/9/2023	Chinook
Fall Creek Dam Tailrace	8 ft	3DD.003E566E76	11/9/2023	Chinook
	8 ft	3DD.003E56794D	11/9/2023	Chinook
Fall Creek Dam Tailrace		3DD.003E560CC8		
Fall Creek Dam Tailrace	8 ft		11/9/2023	Chinook
Fall Creek Dam Tailrace	8 ft	3DD.003E5670CD	11/9/2023	Chinook
Fall Creek Dam Tailrace	8 ft	3DD.003E566E5C	11/9/2023	Chinook
Fall Creek Dam Tailrace	8 ft	3DD.0078DAA970	11/9/2023	Chinook
Fall Creek Dam Tailrace	8 ft	3DD.0078DAC760	11/9/2023	Chinook
Fall Creek Dam Tailrace	8 ft	3DD.0078DABCEC	11/9/2023	Chinook
Fall Creek Dam Tailrace	8 ft	3DD.003E55CD01	11/9/2023	Chinook
Fall Creek Dam Tailrace	8 ft	3DD.003E4C1AEA	11/9/2023	Chinook
Fall Creek Dam Tailrace	8 ft	3DD.0078DABACE	11/9/2023	Chinook
Fall Creek Dam Tailrace	8 ft	3DD.003E570E4A	11/9/2023	Chinook
Fall Creek Dam Tailrace	8 ft	3DD.003E4C0280	11/9/2023	Chinook
Fall Creek Dam Tailrace	8 ft	3DD.003E570F70	11/9/2023	Chinook
Fall Creek Dam Tailrace	8 ft	3DD.0078DAC0A3	11/9/2023	Chinook
Fall Creek Dam Tailrace	8 ft	3DD.003E4C2629	11/9/2023	Chinook
Fall Creek Dam Tailrace	8 ft	3DD.0078DAC9FE	11/9/2023	Chinook
Fall Creek Dam Tailrace	8 ft	3DD.003E5607A6	11/9/2023	Chinook
Fall Creek Dam Tailrace	8 ft	3DD.003E56A58C	11/9/2023	Chinook
Fall Creek Dam Tailrace	8 ft	3DD.003E56CD95	11/9/2023	Chinook
Fall Creek Dam Tailrace	8 ft	3DD.003E56B533	11/9/2023	Chinook
Fall Creek Dam Tailrace	8 ft	3DD.003E5677FF	11/9/2023	Chinook
Fall Creek Dam Tailrace	8 ft	3DD.003E561579	11/9/2023	Chinook
Fall Creek Dam Tailrace	8 ft	3DD.003E301379 3DD.003E4C325D	11/9/2023	Chinook
		3DD.003E4C0DFF	11/9/2023	
Fall Creek Dam Tailrace	8 ft			Chinook
Fall Creek Dam Tailrace	8 ft	3DD.0078DAAB31	11/9/2023	Chinook
Fall Creek Dam Tailrace	8 ft	3DD.003E55EE31	11/9/2023	Chinook
Fall Creek Dam Tailrace	8 ft	3DD.0078DACA19	11/9/2023	Chinook
Fall Creek Dam Tailrace	8 ft	3DD.003E4C12A5	11/9/2023	Chinook
Fall Creek Dam Tailrace	8 ft	3DD.0078DAC4E6	11/9/2023	Chinook
Fall Creek Dam Tailrace	8 ft	3DD.003E4C1014	11/9/2023	Chinook
Fall Creek Dam Tailrace	8 ft	3DD.003E56794E	11/9/2023	Chinook
Fall Creek Dam Tailrace	8 ft	3DD.0078DAB248	11/9/2023	Chinook
Fall Creek Dam Tailrace	8 ft	3DD.003E55ECA6	11/9/2023	Chinook
Fall Creek Dam Tailrace	8 ft	3DD.003E4C36C5	11/9/2023	Chinook
Fall Creek Dam Tailrace	8 ft	3DD.003E4C179B	11/9/2023	Chinook
Fall Creek Dam Tailrace	8 ft	3DD.003E4C3471	11/9/2023	Chinook
Fall Creek Dam Tailrace	8 ft	3DD.003E560A8B	11/9/2023	Chinook
Fall Creek Dam Tailrace	8 ft	3DD.003E4C27F4	11/9/2023	Chinook
Hills Creek Dam	PH	3D6.153484365C	11/9/2023	Chinook
Fall Creek Dam Tailrace	8 ft	3DD.003E4C216D	11/10/2023	Chinook
Fall Creek Dam Tailrace	8 ft	3DD.003E4C20C5	11/10/2023	Chinook
Fall Creek Dam Tailrace	8 ft	3DD.0078DACBA5	11/10/2023	Chinook
Fall Creek Dam Tailrace	8 ft	3DD.003E55DE1D	11/10/2023	Chinook
Fall Creek Dam Tailrace	8 ft	3DD.003E55CCFD	11/10/2023	Chinook
Fall Creek Dam Tailrace	8 ft	3DD.003E55EE4C	11/10/2023	Chinook
Fall Creek Dam Tailrace	8 ft	3DD.0078DAC605	11/10/2023	Chinook
Fall Creek Dam Tailrace	8 ft	3DD.0078DAC003	11/10/2023	Chinook
Fall Creek Dam Tailrace	8 ft	3DD.003E566996	11/10/2023	Chinook
Fall Creek Dam Tailrace	8 ft			Chinook
		3DD.003E567127	11/10/2023	
Fall Creek Dam Tailrace	8 ft	3DD.003E56690A	11/10/2023	Chinook
Fall Creek Dam Tailrace	0 44			
Foll Crook Dans Tailmann	8 ft	3DD.003E56A6CD	11/10/2023	Chinook
Fall Creek Dam Tailrace Fall Creek Dam Tailrace	8 ft 8 ft 8 ft	3DD.003E56A6CD 3DD.003E566AAD 3DD.003E4C0E18	11/10/2023 11/10/2023 11/10/2023	Chinook Chinook Chinook

Fall Creek Dam Tailrace	8 ft	3DD.003E4C35E4	11/10/2023	Chinook
Fall Creek Dam Tailrace	8 ft	3DD.003E4C30E8	11/10/2023	Chinook
Fall Creek Dam Tailrace	8 ft	3DD.003E4C1E94	11/10/2023	Chinook
Fall Creek Dam Tailrace	8 ft	3DD.003E55D559	11/10/2023	Chinook
Fall Creek Dam Tailrace	8 ft	3D6.1534841A6D	11/10/2023	Chinook
Fall Creek Dam Tailrace	8 ft	3DD.003E56F9EB	11/10/2023	Chinook
Fall Creek Dam Tailrace	8 ft	3DD.003E56767E	11/10/2023	Chinook
Fall Creek Dam Tailrace	8 ft	3DD.0078DACA96	11/10/2023	Chinook
Fall Creek Dam Tailrace	8 ft	3DD.0078DACA90 3DD.0078DAC3D3	11/10/2023	Chinook
Fall Creek Dam Tailrace		3DD.0076DAC3D3 3DD.003E4C0523		Chinook
	8 ft		11/10/2023	
Fall Creek Dam Tailrace	8 ft	3DD.003E5614B2	11/11/2023	Chinook
Fall Creek Dam Tailrace	8 ft	3DD.0078DABC4A	11/11/2023	Chinook
Fall Creek Dam Tailrace	8 ft	3DD.003E55CC0F	11/12/2023	Chinook
Fall Creek Dam Tailrace	8 ft	3DD.003E561590	11/12/2023	Chinook
Hills Creek Dam	RO	3D6.1534831225	11/12/2023	Chinook
Hills Creek Dam	PH	3DD.003E561305	11/12/2023	Chinook
Hills Creek Dam	PH	3DD.003E560FCF	11/12/2023	Chinook
Hills Creek Dam	PH	3DD.003E56D38C	11/12/2023	Chinook
Hills Creek Dam	PH	3DD.003E4C2FB6	11/12/2023	Chinook
Lookout Dam Tailrace	Spill	3DD.003E55DE30	11/13/2023	Chinook
Lookout Dam Tailrace	PH 1	3DD.003E4C37AA	11/13/2023	Chinook
Lookout Dam Tailrace	PH 1	3DD.0078DAA7B5	11/13/2023	Chinook
Dexter Dam Tailrace	5 ft	3DD.003E56A3C5	11/14/2023	Chinook
Hills Creek Dam	PH	3D6.1534832028	11/14/2023	Chinook
Hills Creek Dam	PH	3DD.003E56D3D1	11/14/2023	Chinook
Hills Creek Dam	PH	3DD.003E56CBFB	11/14/2023	Chinook
Lookout Dam Tailrace	Spill	3DD.003E560829	11/16/2023	Chinook
Lookout Dam Tailrace	Spill	3DD.003E300025	11/16/2023	Chinook
Hills Creek Dam	PH	3DD.0076DACE30 3DD.003E56A8D8	11/18/2023	Chinook
Hills Creek Dam	RO	3DD.003E30A6D6 3DD.003E4C0DD9	11/18/2023	Chinook
Detroit Head of Reservoir- North Santiam River	5 ft	3D6.1534844B29	11/19/2023	Chinook
Dexter Dam Tailrace	5 ft	3DD.003E56A330	11/19/2023	Chinook
Dexter Dam Tailrace	5 ft	3DD.0078DAC060	11/19/2023	Chinook
Dexter Dam Tailrace	5 ft	3DD.003E55D6DE	11/19/2023	Chinook
Hills Creek Dam	PH	3DD.003E4C09BB	11/19/2023	Chinook
Hills Creek Dam	PH	3DD.003E56FE90	11/19/2023	Chinook
Hills Creek Dam	PH	3DD.003E4C205A	11/19/2023	Chinook
Hills Creek Dam	RO	3DD.003E56FCE4	11/19/2023	Chinook
Hills Creek Dam	RO	3DD.003E56FF42	11/19/2023	Chinook
Hills Creek Dam	RO	3DD.003E56CE15	11/19/2023	Chinook
Hills Creek Dam	RO	3DD.0078DAA7AA	11/19/2023	Chinook
Hills Creek Dam	RO	3DD.003E56FE90	11/19/2023	Chinook
Hills Creek Dam	PH	3DD.003E4C28B0	11/20/2023	Chinook
Hills Creek Dam	RO	3DD.0078DAAB2C	11/20/2023	Chinook
Hills Creek Dam	RO	3DD.003E55F226	11/20/2023	Chinook
Hills Creek Dam	RO	3DD.003E55E2B6	11/20/2023	Chinook
Dexter Dam Tailrace	5 ft	3DD.003E4C0DF2	11/21/2023	Chinook
Dexter Dam Tailrace	5 ft	3DD.003E56D5D8	11/21/2023	Chinook
Hills Creek Dam	PH	3DD.003E55EDC8	11/21/2023	Chinook
Hills Creek Dam	RO	3DD.003E56A57D	11/21/2023	Chinook
Hills Creek Dam	PH	3DD.0078DAAB36	11/22/2023	Chinook
Hills Creek Dam	PH	3DD.0076DAAB50 3DD.003E55E965	11/22/2023	Chinook
Hills Creek Dam	RO	3DD.003E4C27AA	11/22/2023	Chinook
Hills Creek Dam	RO	3DD.003E56B55B	11/22/2023	Chinook
Hills Creek Dam	RO	3DD.003E56D88D	11/22/2023	Chinook
Hills Creek Dam	RO	3DD.003E55D018	11/22/2023	Chinook
Hills Creek Dam	RO	3DD.003E560F93	11/22/2023	Chinook
Hills Creek Dam	RO	3D6.1534831FB9	11/22/2023	Chinook
Hills Creek Dam	PH	3D6.15348320AC	11/23/2023	Chinook
Hills Creek Dam	RO	3DD.003E55EBEE	11/23/2023	Chinook
Hills Creek Dam	RO	3DD.003E571151	11/23/2023	Chinook
Hills Creek Dam	RO	3DD.0078DAB278	11/23/2023	Chinook
Hills Creek Dam	RO	3DD.003E4FD039	11/23/2023	Chinook
Hills Creek Dam	RO	3D6.15347FE992	11/23/2023	Chinook

Hills Creek Dam	RO	3DD.003E5710B4	11/23/2023	Chinook
Hills Creek Dam	RO	3DD.003E55E76C	11/23/2023	Chinook
Lookout Dam Tailrace	PH 1	3D6.15348434DD	11/23/2023	Chinook
Lookout Dam Tailrace	Spill	3DD.003E4C33FA	11/23/2023	Chinook
Hills Creek Dam	RO	3DD.003E5607F4	11/24/2023	Chinook
Hills Creek Dam	RO	3DD.003E55D20C	11/24/2023	Chinook
Hills Creek Dam	RO	3DD.0078DAC6DE	11/25/2023	Chinook
Hills Creek Dam	RO	3DD.003E560763	11/25/2023	Chinook
Hills Creek Dam	RO	3DD.003E55E151	11/25/2023	Chinook
Lookout Dam Tailrace	Spill	3DD.003E33E131	11/25/2023	Chinook
Hills Creek Dam	RO	3DD.0076DAAFD4 3DD.003E55EDD9	11/26/2023	Chinook
Hills Creek Dam	RO	3DD.003E4C36E6	11/26/2023	Chinook
	RO			
Hills Creek Dam		3DD.003E4C1169	11/28/2023	Chinook
Hills Creek Dam	RO	3DD.003E55CD3D	11/28/2023	Chinook
Hills Creek Dam	RO	3DD.003E4C108E	11/28/2023	Chinook
Hills Creek Dam	RO	3DD.003E56FB62	11/28/2023	Chinook
Hills Creek Dam	RO	3DD.003E4C2F21	11/29/2023	Chinook
Hills Creek Dam	RO	3DD.003E56B163	11/29/2023	Chinook
Hills Creek Dam	PH	3DD.0078DAC035	11/30/2023	Chinook
Hills Creek Dam	RO	3DD.003E4C0B6F	11/30/2023	Chinook
Hills Creek Dam	RO	3DD.0078DAC13E	11/30/2023	Chinook
Hills Creek Dam	RO	3DD.003E4C247A	12/1/2023	Chinook
Hills Creek Dam	RO	3DD.003E570CE0	12/1/2023	Chinook
Cougar Dam	RO	3DD.003E4FA553	12/2/2023	Chinook
Hills Creek Dam	PH	3D6.15348317DC	12/2/2023	Chinook
Hills Creek Dam	RO	3DD.00378DA7CB	12/2/2023	Chinook
Hills Creek Dam	RO	3DD.003E571AD9	12/2/2023	Chinook
Big Cliff Dam	8 ft	3DD.003E55BC5D	12/3/2023	Chinook
Cougar Dam	RO	3DD.003E4FCE64	12/3/2023	Chinook
Cougar Dam	RO	3DD.003E4FDAAE	12/3/2023	Chinook
Cougar Dam	RO	3DD.003E4FE815	12/3/2023	Chinook
Hills Creek Dam	PH	3DD.003E4C1593	12/3/2023	Chinook
Hills Creek Dam	PH	3DD.003E4C1393	12/3/2023	Chinook
Hills Creek Dam				Chinook
	PH	3D6.1534843758	12/3/2023	
Cougar Dam	RO	3DD.003E4FABC7	12/4/2023	Chinook
Cougar Dam	RO	3DD.003E50D460	12/4/2023	Chinook
Cougar Dam	RO	3DD.003E56A090	12/4/2023	Chinook
Cougar Dam	RO	3DD.003E4FB55A	12/4/2023	Chinook
Cougar Dam	RO	3DD.003E50BFB4	12/4/2023	Chinook
Cougar Dam	RO	3DD.003E4FDB8D	12/4/2023	Chinook
Cougar Dam	RO	3DD.003E4DD9ED	12/4/2023	Chinook
Hills Creek Dam	PH	3DD.003E56DB46	12/4/2023	Chinook
Hills Creek Dam	PH	3D6.1534831C60	12/4/2023	Chinook
Cougar Dam	RO	3DD.003E4DDF0F	12/5/2023	Chinook
Cougar Dam	RO	3DD.003E569A82	12/5/2023	Chinook
Cougar Dam	RO	3DD.003E569A13	12/5/2023	Chinook
Cougar Dam	RO	3DD.003E4DE812	12/5/2023	Chinook
Cougar Dam	RO	3DD.003E4FD353	12/5/2023	Chinook
Hills Creek Dam	PH	3D6.15348432D2	12/5/2023	Chinook
Hills Creek Dam	PH	3D6.15347FEB63	12/5/2023	Chinook
Hills Creek Dam	PH	3DD.0078DAB50A	12/5/2023	Chinook
Hills Creek Dam	PH	3DD.003E55DC8D	12/5/2023	Chinook
Hills Creek Dam	RO	3D6.15347FF7EC	12/5/2023	Chinook
Hills Creek Dam	RO	3DD.003E4FB864	12/5/2023	Chinook
Hills Creek Dam	RO	3D6.15347FE994	12/5/2023	Chinook
Hills Creek Dam	RO	3D6.153480282F	12/5/2023	Chinook
Hills Creek Dam	PH	3D6.1534830C78	12/6/2023	Chinook
Hills Creek Dam	PH	3DD.003E571902	12/6/2023	Chinook
Hills Creek Dam	PH	3D6.15348320E7	12/6/2023	Chinook
Hills Creek Dam	PH	3D6.15347FEA5A	12/6/2023	Chinook
Hills Creek Dam	PH	3DD.0078DAA7EB	12/6/2023	Chinook
Hills Creek Dam	PH	3DD.003E56FD59	12/6/2023	Chinook
Hills Creek Dam	PH	3DD.003E4C30AD	12/6/2023	Chinook
Hills Creek Dam	RO	3D6.15348322A3	12/6/2023	Chinook

	1		1	
Hills Creek Dam	RO	3DD.0077B43B28	12/6/2023	Chinook
Hills Creek Dam	RO	3D6.15347FF7C3	12/6/2023	Chinook
Hills Creek Dam	RO	3DD.0077B43B28	12/6/2023	Chinook
Hills Creek Dam	RO	3D6.15347FE7BD	12/6/2023	Chinook
Hills Creek Dam	RO	3D6.1534831D57	12/6/2023	Chinook
Hills Creek Dam	RO	3DD.003E4F9BF3	12/6/2023	Chinook
Cougar Dam	RO	3DD.003E4FB198	12/7/2023	Chinook
Hills Creek Dam	PH	3DD.0078DABC9F	12/7/2023	Chinook
Hills Creek Dam	PH	3DD.003E55D795	12/7/2023	Chinook
Hills Creek Dam	PH	3D6.1534843B59	12/7/2023	Chinook
Hills Creek Dam	PH	3DD.003E56B1E2	12/7/2023	Chinook
Hills Creek Dam	PH	3DD.003DF5128E	12/7/2023	Chinook
Hills Creek Dam	PH	3D6.1534831D95	12/7/2023	Chinook
Hills Creek Dam	PH	3DD.003E4C29A6	12/7/2023	Chinook
Hills Creek Dam	PH	3D6.15347FEEC7	12/7/2023	Chinook
Hills Creek Dam	RO	3DD.003E56162A	12/7/2023	Chinook
Cougar Dam	RO	3DD.003E50CCE3	12/8/2023	Chinook
Cougar Dam Cougar Dam				
	RO	3DD.00334FE598	12/8/2023	Chinook
Cougar Dam	RO	3DD.003E4FADC9	12/8/2023	Chinook
Cougar Dam	RO	3DD.003E569BE8	12/8/2023	Chinook
Cougar Dam	RO	3DD.003E4FCEF1	12/8/2023	Chinook
Hills Creek Dam	PH	3DD.0078DAC413	12/8/2023	Chinook
Hills Creek Dam	PH	3D6.15347FF621	12/8/2023	Chinook
Hills Creek Dam	PH	3D6.15348432CA	12/8/2023	Chinook
Hills Creek Dam	PH	3D6.1534843A99	12/8/2023	Chinook
Hills Creek Dam	PH	3D6.1534843A4D	12/8/2023	Chinook
Hills Creek Dam	PH	3D6.15348018FE	12/8/2023	Chinook
Hills Creek Dam	PH	3DD.003E560E94	12/8/2023	Chinook
Hills Creek Dam	PH	3D6.15348315A6	12/8/2023	Chinook
Hills Creek Dam	RO	3D6.1534843F68	12/8/2023	Chinook
Hills Creek Dam	RO	3DD.003E55CFB0	12/8/2023	Chinook
Lookout Dam Tailrace	Spill	3DD.003E567118	12/8/2023	Chinook
Cougar Dam	RO	3DD.003E4FE40C	12/9/2023	Chinook
Cougar Dam	RO	3DD.003E4FD5A6	12/9/2023	Chinook
Cougar Dam	RO	3DD.003EE0B54A	12/9/2023	Chinook
Cougar Dam	RO	3DD.003E4FAA39	12/9/2023	Chinook
Cougar Dam	RO	3DD.003E4FDF5B	12/9/2023	Chinook
Hills Creek Dam	PH	3DD.003E4FBF3B	12/9/2023	Chinook
Hills Creek Dam	PH	3DD.003E55F133	12/9/2023	Chinook
Hills Creek Dam	PH	3DD.003E4C0E7D	12/9/2023	Chinook
	PH			Chinook
Hills Creek Dam		3D6.1534832371	12/9/2023	
Hills Creek Dam	PH	3DD.003E571851	12/9/2023	Chinook
Hills Creek Dam	PH	3D6.1534831F79	12/9/2023	Chinook
Hills Creek Dam	RO	3D6.1534831BDA	12/9/2023	Chinook
Cougar Dam	RO	3DD.003E4DE8C7	12/10/2023	Chinook
Hills Creek Dam	PH	3DD.0078DABE63	12/10/2023	Chinook
Hills Creek Dam	PH	3DD.003E56FF16	12/10/2023	Chinook
Hills Creek Dam	PH	3DD.003E55D8C7	12/10/2023	Chinook
Hills Creek Dam	1 00	3DD.0078DAAADE	12/10/2022	Chinook
LUIL O L. D	RO		12/10/2023	
Hills Creek Dam	RO	3DD.003E56A9FA	12/10/2023	Chinook
Hills Creek Dam	RO RO	3DD.003E56A9FA 3D6.1534830C82	12/10/2023 12/10/2023	Chinook Chinook
Hills Creek Dam Hills Creek Dam	RO RO RO	3DD.003E56A9FA 3D6.1534830C82 3DD.003E4C326C	12/10/2023 12/10/2023 12/10/2023	Chinook Chinook Chinook
Hills Creek Dam	RO RO	3DD.003E56A9FA 3D6.1534830C82	12/10/2023 12/10/2023	Chinook Chinook Chinook
Hills Creek Dam Hills Creek Dam	RO RO RO	3DD.003E56A9FA 3D6.1534830C82 3DD.003E4C326C 3DD.003E55E14D 3D6.1534831FB4	12/10/2023 12/10/2023 12/10/2023	Chinook Chinook Chinook
Hills Creek Dam Hills Creek Dam Hills Creek Dam	RO RO RO	3DD.003E56A9FA 3D6.1534830C82 3DD.003E4C326C 3DD.003E55E14D	12/10/2023 12/10/2023 12/10/2023 12/10/2023	Chinook Chinook Chinook
Hills Creek Dam Hills Creek Dam Hills Creek Dam Hills Creek Dam Cougar Dam	RO RO RO RO RO RO	3DD.003E56A9FA 3D6.1534830C82 3DD.003E4C326C 3DD.003E55E14D 3D6.1534831FB4	12/10/2023 12/10/2023 12/10/2023 12/10/2023 12/10/2023 12/11/2023	Chinook Chinook Chinook Chinook Chinook
Hills Creek Dam Hills Creek Dam Hills Creek Dam Hills Creek Dam Cougar Dam Cougar Dam	RO RO RO RO RO RO RO	3DD.003E56A9FA 3D6.1534830C82 3DD.003E4C326C 3DD.003E55E14D 3D6.1534831FB4 3DD.003E4FDD6F 3DD.003E4DDD60	12/10/2023 12/10/2023 12/10/2023 12/10/2023 12/10/2023 12/11/2023 12/11/2023	Chinook Chinook Chinook Chinook Chinook Chinook Chinook Chinook
Hills Creek Dam Cougar Dam Cougar Dam Cougar Dam Cougar Dam	RO RO RO RO RO RO RO RO	3DD.003E56A9FA 3D6.1534830C82 3DD.003E4C326C 3DD.003E55E14D 3D6.1534831FB4 3DD.003E4FDD6F 3DD.003E4DDD60 3DD.003E4FAA40	12/10/2023 12/10/2023 12/10/2023 12/10/2023 12/10/2023 12/11/2023 12/11/2023 12/11/2023	Chinook Chinook Chinook Chinook Chinook Chinook Chinook Chinook Chinook
Hills Creek Dam Hills Creek Dam Hills Creek Dam Hills Creek Dam Cougar Dam Cougar Dam Cougar Dam Hills Creek Dam	RO RO RO RO RO RO RO RO RO	3DD.003E56A9FA 3D6.1534830C82 3DD.003E4C326C 3DD.003E55E14D 3D6.1534831FB4 3DD.003E4FDD6F 3DD.003E4DDD60 3DD.003E4FAA40 3DD.0078DACE1D	12/10/2023 12/10/2023 12/10/2023 12/10/2023 12/10/2023 12/11/2023 12/11/2023 12/11/2023 12/11/2023	Chinook
Hills Creek Dam Hills Creek Dam Hills Creek Dam Hills Creek Dam Cougar Dam Cougar Dam Cougar Dam Hills Creek Dam Hills Creek Dam Hills Creek Dam	RO RO RO RO RO RO RO RO RO RO	3DD.003E56A9FA 3D6.1534830C82 3DD.003E4C326C 3DD.003E55E14D 3D6.1534831FB4 3DD.003E4FDD6F 3DD.003E4DDD60 3DD.003E4FAA40 3DD.0078DACE1D 3D6.15347FEBBF	12/10/2023 12/10/2023 12/10/2023 12/10/2023 12/10/2023 12/11/2023 12/11/2023 12/11/2023 12/11/2023 12/11/2023	Chinook
Hills Creek Dam Hills Creek Dam Hills Creek Dam Hills Creek Dam Cougar Dam Cougar Dam Cougar Dam Hills Creek Dam	RO RO RO RO RO RO RO RO RO RO RO	3DD.003E56A9FA 3D6.1534830C82 3DD.003E4C326C 3DD.003E55E14D 3D6.1534831FB4 3DD.003E4FDD6F 3DD.003E4DDD60 3DD.003E4FAA40 3DD.0078DACE1D 3D6.1534843793	12/10/2023 12/10/2023 12/10/2023 12/10/2023 12/10/2023 12/11/2023 12/11/2023 12/11/2023 12/11/2023 12/11/2023 12/11/2023 12/11/2023	Chinook
Hills Creek Dam Hills Creek Dam Hills Creek Dam Hills Creek Dam Cougar Dam Cougar Dam Cougar Dam Hills Creek Dam	RO RO RO RO RO RO RO RO RO RO RO RO	3DD.003E56A9FA 3D6.1534830C82 3DD.003E4C326C 3DD.003E55E14D 3D6.1534831FB4 3DD.003E4FDD6F 3DD.003E4DDD60 3DD.003E4FAA40 3DD.0078DACE1D 3D6.15347FEBBF 3D6.1534843793 3DD.003E55F16C	12/10/2023 12/10/2023 12/10/2023 12/10/2023 12/10/2023 12/11/2023 12/11/2023 12/11/2023 12/11/2023 12/11/2023 12/11/2023 12/11/2023 12/11/2023	Chinook
Hills Creek Dam Hills Creek Dam Hills Creek Dam Hills Creek Dam Cougar Dam Cougar Dam Cougar Dam Hills Creek Dam	RO RO RO RO RO RO RO RO RO RO RO RO	3DD.003E56A9FA 3D6.1534830C82 3DD.003E4C326C 3DD.003E55E14D 3D6.1534831FB4 3DD.003E4FDD6F 3DD.003E4FDD60 3DD.003E4FAA40 3DD.0078DACE1D 3D6.15347FEBBF 3D6.1534843793 3DD.003E55F16C 3D6.15347FF527	12/10/2023 12/10/2023 12/10/2023 12/10/2023 12/10/2023 12/11/2023 12/11/2023 12/11/2023 12/11/2023 12/11/2023 12/11/2023 12/11/2023 12/11/2023 12/11/2023	Chinook
Hills Creek Dam Hills Creek Dam Hills Creek Dam Hills Creek Dam Cougar Dam Cougar Dam Cougar Dam Hills Creek Dam	RO RO RO RO RO RO RO RO RO RO RO RO	3DD.003E56A9FA 3D6.1534830C82 3DD.003E4C326C 3DD.003E55E14D 3D6.1534831FB4 3DD.003E4FDD6F 3DD.003E4DDD60 3DD.003E4FAA40 3DD.0078DACE1D 3D6.15347FEBBF 3D6.1534843793 3DD.003E55F16C	12/10/2023 12/10/2023 12/10/2023 12/10/2023 12/10/2023 12/11/2023 12/11/2023 12/11/2023 12/11/2023 12/11/2023 12/11/2023 12/11/2023 12/11/2023	Chinook

		200 2005 1000 10	10////0000	011 1
Hills Creek Dam	RO	3DD.003E4C394D	12/11/2023	Chinook
Hills Creek Dam	RO	3DD.0078D8B4EA	12/11/2023	Chinook
Lookout Dam Tailrace	PH 1	3DD.003E4C062D	12/11/2023	Chinook
Cougar Dam	RO	3DD.003E4DDA74	12/12/2023	Chinook
Cougar Dam	RO	3DD.003E4FA9A5	12/12/2023	Chinook
Cougar Dam	RO	3DD.003E50D492	12/12/2023	Chinook
Cougar Dam	RO	3DD.003E4DD837	12/12/2023	Chinook
Cougar Dam	RO	3DD.003E50B5EC	12/12/2023	Chinook
Cougar Dam	RO	3DD.003E4FB5F1	12/12/2023	Chinook
Cougar Dam	RO	3DD.003E50CCD0	12/12/2023	Chinook
Cougar Dam	RO	3DD.003E4FEABA	12/12/2023	Chinook
Cougar Dam Cougar Dam	RO	3DD.003E4FEABA	12/12/2023	Chinook
	RO			
Cougar Dam		3DD.003E50B7BA	12/12/2023	Chinook
Cougar Dam	RO	3DD.003E50BFCB	12/12/2023	Chinook
Cougar Dam	RO	3DD.003E4F9C5D	12/12/2023	Chinook
Cougar Dam	RO	3DD.003E4F9FEF	12/12/2023	Chinook
Cougar Dam	RO	3DD.003E4FA85D	12/12/2023	Chinook
Cougar Dam	RO	3DD.003E569C06	12/12/2023	Chinook
Cougar Dam	RO	3DD.003E569DB1	12/12/2023	Chinook
Cougar Dam	RO	3DD.003E4F9DD2	12/12/2023	Chinook
Cougar Dam	RO	3DD.003E4DE59D	12/12/2023	Chinook
Cougar Dam	RO	3DD.003E4DDE26	12/12/2023	Chinook
Cougar Dam	RO	3DD.003E4FA27A	12/12/2023	Chinook
Hills Creek Dam	PH	3DD.003E4C2D45	12/12/2023	Chinook
Hills Creek Dam	PH	3DD.003E4C2D43	12/12/2023	Chinook
Hills Creek Dam	PH	3DD.003E566B37	12/12/2023	Chinook
Hills Creek Dam	RO	3DD.003E5716D0	12/12/2023	Chinook
Cougar Dam	PH 1	3DD.003E4FB93D	12/13/2023	Chinook
Cougar Dam	PH 1	3DD.003E5691CA	12/13/2023	Chinook
Cougar Dam	PH 1	3DD.003E50C243	12/13/2023	Chinook
Cougar Dam	PH 1	3DD.003E50B67D	12/13/2023	Chinook
Cougar Dam	PH 1	3DD.003E4FCBE7	12/13/2023	Chinook
Cougar Dam	PH 1	3DD.003E52845A	12/13/2023	Chinook
Cougar Dam	PH 1	3DD.003E50C0BB	12/13/2023	Chinook
Cougar Dam	PH 1	3DD.003E4FA514	12/13/2023	Chinook
Cougar Dam	PH 1	3DD.003E4FCC03	12/13/2023	Chinook
Cougar Dam	PH 1	3DD.003E41 0003 3DD.003E50BEA6	12/13/2023	Chinook
	PH 1	3DD.003E30BEA6 3DD.003E4FB55A	12/13/2023	Chinook
Cougar Dam			12/13/2023	
Cougar Dam	PH 1	3D6.1534841580	12/13/2023	Chinook
Cougar Dam	PH 1	3DD.003E4FBA78	12/13/2023	Chinook
Cougar Dam	PH 1	3DD.003E56966F	12/13/2023	Chinook
Cougar Dam	RO	3DD.003E4F9A27	12/13/2023	Chinook
Cougar Dam	RO	3DD.003E4FD121	12/13/2023	Chinook
Cougar Dam	RO	3DD.003E4FDCD6	12/13/2023	Chinook
Cougar Dam	RO	3DD.003E4FBEC8	12/13/2023	Chinook
Hills Creek Dam	PH	3DD.003E4C2FFD	12/13/2023	Chinook
Hills Creek Dam	RO	3DD.0078DACB9E	12/13/2023	Chinook
Hills Creek Dam	RO	3DD.003E570300	12/13/2023	Chinook
Hills Creek Dam	RO	3D6.15348436E7	12/13/2023	Chinook
Hills Creek Dam	RO	3DD.003E4C1C02	12/13/2023	Chinook
Hills Creek Dam	RO	3DD.003E4C1C02 3DD.003E55D0F5	12/13/2023	Chinook
Cougar Dam	PH 1	3DD.003E35D0F3 3DD.003E4FBEA9	12/14/2023	Chinook
v				
Cougar Dam	PH 1	3DD.003E4FDC09	12/14/2023	Chinook
Cougar Dam	PH 1	3DD.003E4FDCEB	12/14/2023	Chinook
Cougar Dam	PH 1	3DD.003E4FA56E	12/14/2023	Chinook
Cougar Dam	PH 1	3DD.003E4FDEEB	12/14/2023	Chinook
Cougar Dam	PH 1	3DD.003E4F9AF1	12/14/2023	Chinook
Cougar Dam	PH 1	3DD.003E56940A	12/14/2023	Chinook
Cougar Dam	PH 1	3DD.003E4FC680	12/14/2023	Chinook
Cougar Dam	PH 2	3DD.003E4DDB92	12/14/2023	Chinook
Cougar Dam	PH 2	3DD.003E4DE543	12/14/2023	Chinook
Cougar Dam	PH 2	3DD.003E4FD536	12/14/2023	Chinook
Cougar Dam	PH 2	3DD.003E4FE8C4	12/14/2023	Chinook
Cougar Dam Cougar Dam	PH 2	3DD.003E4DE78D	12/14/2023	Chinook
Couyai Daili	FII Z	3DD:003L4DE10D	12/14/2023	OHIHOUK

	I BULO	000 0005500000	40/44/0000	
Cougar Dam	PH 2	3DD.003E50D023	12/14/2023	Chinook
Cougar Dam	PH 2	3DD.003E4FD560	12/14/2023	Chinook
Cougar Dam	PH 2	3DD.003E4FB1E5	12/14/2023	Chinook
Cougar Dam	RO	3DD.003E4FCB82	12/14/2023	Chinook
Cougar Dam	RO	3DD.003E4F9DE4	12/14/2023	Chinook
Cougar Dam	RO	3DD.003E568F06	12/14/2023	Chinook
Cougar Dam	RO	3DD.003E50D264	12/14/2023	Chinook
Hills Creek Dam	RO	3DD.003E571020	12/14/2023	Chinook
Hills Creek Dam	RO	3DD.003E55D116	12/14/2023	Chinook
Hills Creek Dam	RO	3DD.0078DACC78	12/14/2023	Chinook
Hills Creek Dam	RO	3D6.15347FEE82	12/14/2023	Chinook
Hills Creek Dam	RO	3D6.15348314AC	12/14/2023	Chinook
Hills Creek Dam	RO	3D6.1534831006	12/14/2023	Chinook
Hills Creek Dam	RO	3D6.15348020A4	12/14/2023	Chinook
Lookout Dam Tailrace	PH 1	3DD.0078DAAD14	12/14/2023	Chinook
Lookout Dam Tailrace	PH 1	3DD.003E4C274F	12/14/2023	Chinook
Lookout Dam Tailrace	PH 1	3DD.0078DAAADB	12/14/2023	Chinook
Lookout Dam Tailrace	PH 1	3D6.1534831826	12/14/2023	Chinook
Lookout Dam Tailrace	PH 1	3DD.003E55E93C	12/14/2023	Chinook
Lookout Dam Tailrace	PH 1	3D6.15347FEA86	12/14/2023	Chinook
Lookout Dam Tailrace	PH 1	3DD.003E560946	12/14/2023	Chinook
Lookout Dam Tailrace	PH 2	3D6.15348313F5	12/14/2023	Chinook
Lookout Dam Tailrace	PH 2	3DD.003E56DB86	12/14/2023	Chinook
Lookout Dam Tailrace	PH 2	3DD.003E4C31AF	12/14/2023	Chinook
Lookout Dam Tailrace	Spill	3DD.003E5670EF	12/14/2023	Chinook
Lookout Dam Tailrace	Spill	3DD.0078DABBC1	12/14/2023	Chinook
Lookout Dam Tailrace	Spill	3DD.003E56D2B6	12/14/2023	Chinook
Lookout Dam Tailrace	Spill	3DD.003E4C1709	12/14/2023	Chinook
Lookout Dam Tailrace	Spill	3DD.003E56B31C	12/14/2023	Chinook
Cougar Dam	PH 1	3DD.003E569112	12/15/2023	Chinook
Cougar Dam	PH 1	3D6.15348413FE	12/15/2023	Chinook
Cougar Dam	PH 1	3DD.003E4FA354	12/15/2023	Chinook
Cougar Dam	PH 1	3DD.003E4F9D92	12/15/2023	Chinook
Cougar Dam	PH 1	3DD.003E4DE0D7	12/15/2023	Chinook
Cougar Dam	PH 1	3DD.003E4FCEDC	12/15/2023	Chinook
Cougar Dam	PH 1	3DD.003E4DDB27	12/15/2023	Chinook
Cougar Dam	PH 1	3DD.003E50B653	12/15/2023	Chinook
Cougar Dam	PH 1	3DD.003E4FE646	12/15/2023	Chinook
Cougar Dam	PH 1	3DD.003E569427	12/15/2023	Chinook
Cougar Dam Cougar Dam	PH 1	3DD.003E50B8D4	12/15/2023	Chinook
Cougar Dam Cougar Dam	PH 1	3DD.003E50B632	12/15/2023	Chinook
Cougar Dam Cougar Dam	PH 1	3DD.003E30B032 3DD.003E4FCE85	12/15/2023	Chinook
Cougar Dam Cougar Dam	PH 1	3DD.003E4FCE65 3DD.003E50C1D7	12/15/2023	Chinook
Cougar Dam Cougar Dam	PH 1	3DD.003E30C1D7 3DD.003E4FE0DF	12/15/2023	Chinook
Cougar Dam Cougar Dam	PH 1	3DD.003E4FE0DF 3DD.003E4FE19B	12/15/2023	Chinook
6	PH 1			
Cougar Dam		3DD.003E4F9D31	12/15/2023	
Cougar Dam	PH 1	3D6.1534841263	12/15/2023	Chinook
Cougar Dam	PH 1	3DD.003E4DE3DC	12/15/2023	Chinook
Cougar Dam	RO	3DD.003E50C71E	12/15/2023	Chinook
Cougar Dam	RO	3DD.003E4DE94E	12/15/2023	Chinook
Cougar Dam	RO	3DD.003E50C009	12/15/2023	Chinook
Hills Creek Dam	RO	3D6.15347FE8BA	12/15/2023	Chinook
Hills Creek Dam	RO	3DD.0078DAC5B2	12/15/2023	Chinook
Hills Creek Dam	RO	3DD.003E4C28E4	12/15/2023	Chinook
Lookout Dam Tailrace	PH 2	3D6.153483235F	12/15/2023	Chinook
Lookout Dam Tailrace	Spill	3DD.0078DAC00E	12/15/2023	Chinook
Lookout Dam Tailrace	Spill	3DD.003E571350	12/15/2023	Chinook
Lookout Dam Tailrace	Spill	3DD.003E4C03E4	12/15/2023	Chinook
Lookout Dam Tailrace	Spill	3DD.003E4C2C36	12/15/2023	Chinook
Lookout Dam Tailrace	Spill	3D6.15347FFA47	12/15/2023	Chinook

List of EAS PIT Tagged Fish for Reporting Period

Cito	Tran	DIT Tog	Data	Species
Site	Trap 8 ft	PIT Tag	Date	Species
Big Cliff Dam		3DD.003E527B69	12/6/2023	Chinook
Cougar Dam	PH 1	3DD.003E528489	12/13/2023	Chinook
Cougar Dam	PH 1	3DD.003E528461	12/13/2023	Chinook
Cougar Dam	PH 1	3DD.003E5284AB	12/13/2023	Chinook
Cougar Dam	PH 1	3DD.003E528460	12/13/2023	Chinook
Cougar Dam	PH 1	3DD.003E5284AC	12/13/2023	Chinook
Cougar Dam	PH 1	3DD.003E528496	12/13/2023	Chinook
Cougar Dam	PH 1	3DD.003E528491	12/13/2023	Chinook
Cougar Dam	PH 1	3DD.003E52848A	12/13/2023	Chinook
Cougar Dam	PH 1	3DD.003E5284B7	12/13/2023	Chinook
Cougar Dam	PH 1	3DD.003E52848C	12/13/2023	Chinook
Cougar Dam	PH 1	3DD.003E5284AD	12/13/2023	Chinook
Cougar Dam	PH 1	3DD.003E528487	12/13/2023	Chinook
Cougar Dam	PH 1	3DD.003E528458	12/13/2023	Chinook
Cougar Dam	PH 1	3DD.003E528480	12/13/2023	Chinook
Cougar Dam	PH 1	3DD.003E5284A5	12/13/2023	Chinook
Cougar Dam	PH 1	3DD.003E528469	12/13/2023	Chinook
Cougar Dam	PH 1	3DD.003E52846E	12/13/2023	Chinook
Cougar Dam	PH 1	3DD.003E52846D	12/13/2023	Chinook
Cougar Dam	PH 1	3DD.003E5284A3	12/13/2023	Chinook
Cougar Dam	PH 1	3DD.003E528463	12/13/2023	Chinook
Cougar Dam	PH 1	3DD.003E528472	12/13/2023	Chinook
Cougar Dam	PH 1	3DD.003E528493	12/13/2023	Chinook
Cougar Dam	PH 1	3DD.003E5284B4	12/13/2023	Chinook
Cougar Dam	PH 1	3DD.003E52847E	12/13/2023	Chinook
Cougar Dam	PH 1	3DD.003E528462	12/13/2023	Chinook
Cougar Dam	PH 1	3DD.003E528488	12/13/2023	Chinook
Cougar Dam	PH 1	3DD.003E528490	12/13/2023	Chinook
Cougar Dam	PH 1	3DD.003E52848B	12/13/2023	Chinook
Cougar Dam	PH 1	3DD.003E528481	12/13/2023	Chinook
Cougar Dam	PH 1	3DD.003E5284A1	12/13/2023	Chinook
Cougar Dam	PH 1	3DD.003E52845B	12/13/2023	Chinook
Cougar Dam	PH 1	3DD.003E52847D	12/13/2023	Chinook
Cougar Dam	PH 1	3DD.003E5284B7	12/13/2023	Chinook
Cougar Dam	PH 1	3DD.003E528468	12/13/2023	Chinook
Cougar Dam	PH 1	3DD.003E52845D	12/13/2023	Chinook
Cougar Dam	PH 1	3DD.003E52849D	12/13/2023	Chinook
Cougar Dam	PH 1	3DD.003E528475	12/13/2023	Chinook
Cougar Dam	PH 1	3DD.003E52848F	12/13/2023	Chinook
Cougar Dam	PH 1	3DD.003E5284A0	12/13/2023	Chinook
Cougar Dam	PH 1	3DD.003E5282A6	12/14/2023	Chinook
Cougar Dam	PH 1	3DD.003E52827E	12/14/2023	Chinook
Cougar Dam	PH 1	3DD.003E528262	12/14/2023	Chinook
Cougar Dam	PH 1	3DD.003E528298	12/14/2023	Chinook
Cougar Dam	PH 1	3DD.003E5282A5	12/14/2023	Chinook
Cougar Dam	PH 1	3DD.003E52829F	12/14/2023	Chinook
Cougar Dam	PH 1	3DD.003E528277	12/14/2023	Chinook
Cougar Dam	PH 1	3DD.003E5282B4	12/14/2023	Chinook
Cougar Dam	PH 1	3DD.003E52829D	12/14/2023	Chinook
Cougar Dam	PH 1	3DD.003E5282A8	12/14/2023	Chinook
Cougar Dam	PH 1	3DD.003E5282AE	12/14/2023	Chinook
Cougar Dam	PH 1	3DD.003E5282C5	12/14/2023	Chinook
Cougar Dam	PH 1	3DD.003E5282B5	12/14/2023	Chinook
Cougai Daili	LIII	200.003E3Z6ZB3	12/14/2023	CHIHOOK

Cougar Dam	PH 1	3DD.003E528285	12/14/2023	Chinook
Cougar Dam	PH 1	3DD.003E52826F	12/14/2023	Chinook
Cougar Dam	PH 1	3DD.003E5282C2	12/14/2023	Chinook
Cougar Dam	PH 1	3DD.003E528269	12/14/2023	Chinook
Cougar Dam	PH 1	3DD.003E528276	12/14/2023	Chinook
Cougar Dam	PH 1	3DD.003E5282C4	12/14/2023	Chinook
Cougar Dam	PH 1	3DD.003E5282BC	12/14/2023	Chinook
Cougar Dam	PH 1	3DD.003E5282B2	12/14/2023	Chinook
Cougar Dam	PH 1	3DD.003E5282B3	12/14/2023	Chinook
Cougar Dam	PH 1	3DD.003E52828E	12/14/2023	Chinook
Cougar Dam	PH 1	3DD.003E5282A3	12/14/2023	Chinook
Cougar Dam	PH 1	3DD.003E52848F	12/15/2023	Chinook
Cougar Dam	PH 1	3DD.003E528457	12/15/2023	Chinook
Cougar Dam	PH 1	3DD.003E528476	12/15/2023	Chinook
Cougar Dam	PH 1	3DD.003E528486	12/15/2023	Chinook
Cougar Dam	PH 1	3DD.003E5284A7	12/15/2023	Chinook
Cougar Dam	PH 1	3DD.003E52849B	12/15/2023	Chinook
Cougar Dam	PH 1	3DD.003E5284AA	12/15/2023	Chinook
Cougar Dam	PH 1	3DD.003E5284B8	12/15/2023	Chinook
Cougar Dam	PH 1	3DD.003E528483	12/15/2023	Chinook
Cougar Dam	PH 1	3DD.003E5284A4	12/15/2023	Chinook
Cougar Dam	PH 1	3DD.003E528495	12/15/2023	Chinook
Cougar Dam	PH 1	3DD.003E528484	12/15/2023	Chinook
Cougar Dam	PH 1	3DD.003E5284B3	12/15/2023	Chinook
Cougar Dam	PH 1	3DD.003E528473	12/15/2023	Chinook
Cougar Dam	PH 1	3DD.003E5284B6	12/15/2023	Chinook
Cougar Dam	PH 1	3DD.003E5284AE	12/15/2023	Chinook
Cougar Dam	PH 1	3DD.003E52849F	12/15/2023	Chinook
Cougar Dam	PH 1	3DD.003E528456	12/15/2023	Chinook
Cougar Dam	PH 1	3DD.003E52847A	12/15/2023	Chinook
Cougar Dam	PH 1	3DD.003E528485	12/15/2023	Chinook
Cougar Dam	PH 1	3DD.003E5284B9	12/15/2023	Chinook
Cougar Dam	PH 1	3DD.003E52845E	12/15/2023	Chinook
Cougar Dam	PH 1	3DD.003E528478	12/15/2023	Chinook
Cougar Dam	PH 1	3DD.003E52849C	12/15/2023	Chinook
Cougar Dam	PH 1	3DD.003E528497	12/15/2023	Chinook
Cougar Dam	PH 1	3DD.003E52847F	12/15/2023	Chinook
Cougar Dam	PH 1	3DD.003E528471	12/15/2023	Chinook
Cougar Dam	PH 1	3DD.003E5284B0	12/15/2023	Chinook
Cougar Dam	PH 1	3DD.003E5284B1	12/15/2023	Chinook
Cougar Dam	PH 1	3DD.003E52846A	12/15/2023	Chinook
Cougar Dam	PH 1	3DD.003E528459	12/15/2023	Chinook
Cougar Dam	PH 1	3DD.003E528465	12/15/2023	Chinook
Cougar Dam	PH 1	3DD.003E528477	12/15/2023	Chinook
Cougar Dam	PH 1	3DD.003E528468	12/15/2023	Chinook
Cougar Dam	PH 1	3DD.003E528479	12/15/2023	Chinook
Cougar Dam	PH 1	3DD.003E5284A9	12/15/2023	Chinook
Cougar Dam	PH 1	3DD.003E5284B2	12/15/2023	Chinook
Cougar Dam	PH 1	3DD.003E52849A	12/15/2023	Chinook
Cougar Dam	PH 1	3DD.003E5284A2	12/15/2023	Chinook
Cougar Dam	PH 1	3DD.003E528498	12/15/2023	Chinook
Cougar Dam	PH 1	3DD.003E528466	12/15/2023	Chinook
Cougar Dam	PH 1	3DD.003E52846F	12/15/2023	Chinook
Cougar Dam	PH 1	3DD.003E5280F8	12/15/2023	Chinook

Cougar Dam	PH 1	3DD.003E528110	12/15/2023	Chinook
Cougar Dam	PH 1	3DD.003E5280E2	12/15/2023	Chinook
Cougar Dam	PH 1	3DD.003E528119	12/15/2023	Chinook
Cougar Dam	PH 1	3DD.003E528107	12/15/2023	Chinook
Cougar Dam	PH 1	3DD.003E5280ED	12/15/2023	Chinook
Cougar Dam	PH 1	3DD.003E528121	12/15/2023	Chinook
Cougar Dam	PH 1	3DD.003E528101	12/15/2023	Chinook
Cougar Dam	PH 1	3DD.003E5280D9	12/15/2023	Chinook
Cougar Dam	PH 2	3DD.003E52828D	12/14/2023	Chinook
Cougar Dam	PH 2	3DD.003E528282	12/14/2023	Chinook
Cougar Dam	PH 2	3DD.003E528271	12/14/2023	Chinook
Cougar Dam	PH 2	3DD.003E5282AB	12/14/2023	Chinook
Cougar Dam	PH 2	3DD.003E5282B9	12/14/2023	Chinook
Cougar Dam	PH 2	3DD.003E528290	12/14/2023	Chinook
Cougar Dam	PH 2	3DD.003E5282C0	12/14/2023	Chinook
Cougar Dam	PH 2	3DD.003E528289	12/14/2023	Chinook
Cougar Dam	PH 2	3DD.003E528284	12/14/2023	Chinook
Cougar Dam	PH 2	3DD.003E52828F	12/14/2023	Chinook
Cougar Dam	PH 2	3DD.003E5282A7	12/14/2023	Chinook
Cougar Dam	PH 2	3DD.003E528292	12/14/2023	Chinook
Cougar Dam	PH 2	3DD.003E528287	12/14/2023	Chinook
Cougar Dam	PH 2	3DD.003E5282BE	12/14/2023	Chinook
Cougar Dam	PH 2	3DD.003E528279	12/14/2023	Chinook
Cougar Dam	PH 2	3DD.003E528272	12/14/2023	Chinook
Cougar Dam	RO	3DD.003E52845C	12/13/2023	Chinook
Cougar Dam	RO	3DD.003E528492	12/13/2023	Chinook
Cougar Dam	RO	3DD.003E528467	12/13/2023	Chinook
Cougar Dam	RO	3DD.003E5284A8	12/13/2023	Chinook
Cougar Dam	RO	3DD.003E52848A	12/13/2023	Chinook
Cougar Dam	RO	3DD.003E528474	12/13/2023	Chinook
Cougar Dam	RO	3DD.003E5284A6	12/13/2023	Chinook
Cougar Dam	RO	3DD.003E528482	12/13/2023	Chinook
Cougar Dam	RO	3DD.003E52847B	12/13/2023	Chinook
Cougar Dam	RO	3DD.003E528470	12/13/2023	Chinook
Cougar Dam	RO	3DD.003E52847C	12/13/2023	Chinook
Cougar Dam	RO	3DD.003E52846B	12/13/2023	Chinook
Cougar Dam	RO	3DD.003E52845F	12/13/2023	Chinook
Cougar Dam	RO	3DD.003E5284B5	12/13/2023	Chinook
Cougar Dam	RO	3DD.003E52849E	12/13/2023	Chinook
Cougar Dam	RO	3DD.003E528499	12/13/2023	Chinook
Cougar Dam	RO	3DD.003E5284AF	12/13/2023	Chinook
Cougar Dam	RO	3DD.003E52846C	12/13/2023	Chinook
Cougar Dam	RO	3DD.003E528494	12/13/2023	Chinook
Cougar Dam	RO	3DD.003E528295	12/14/2023	Chinook
Cougar Dam	RO	3DD.003E528268	12/14/2023	Chinook
Cougar Dam	RO	3DD.003E5282BA	12/14/2023	Chinook
Cougar Dam	RO	3DD.003E528264	12/14/2023	Chinook
Cougar Dam	RO	3DD.003E5282B0	12/14/2023	Chinook
Cougar Dam	RO	3DD.003E528294	12/14/2023	Chinook
Cougar Dam	RO	3DD.003E5282A0	12/14/2023	Chinook
Cougar Dam	RO	3DD.003E5282BF	12/14/2023	Chinook
Cougar Dam	RO	3DD.003E52812E	12/15/2023	Chinook
Cougar Dam	RO	3DD.003E528108	12/15/2023	Chinook
Cougar Dam	RO	3DD.003E5280EA	12/15/2023	Chinook

Cougar Dam	RO	3DD.003E5280FF	12/15/2023	Chinook
Cougar Dam	RO	3DD.003E528117	12/15/2023	Chinook
Cougar Dam	RO	3DD.003E528133	12/15/2023	Chinook
Cougar Dam	RO	3DD.003E5280F0	12/15/2023	Chinook
Cougar Dam	RO	3DD.003E528126	12/15/2023	Chinook
Cougar Dam	RO	3DD.003E5280F4	12/15/2023	Chinook